



Domestic And Light Commercial Compressors













压缩机机型 Compressor Style 命名 Nomenclature 压缩机应用范围 Application of Compresso 登場で区内現内では 工作范围Working Range 工作范围Working Range 前欧工况 Test Conditions / 冷却方式 Cooling Type / 电机启动扭矩 Motor Torque 电机类型 Electrical Motor Types / 南标説明图 Trademark Illustration 电机类型 Electrical Motor Types / 南标说明图 Trademark Illustration R134a制冷压缩机技术参数 L/M/HBP QD Series R134a R134a制冷压缩机技术参数 L/M/HBP FN Series R134a m R134a制冷压缩机技术参数 L/MBP QD Series R134a R134a制冷压缩机技术参数 M/HBP QD Series R134a 13 R134a制冷压缩机技术参数 LBP QD Series R134a m R134a 制冷压缩机技术参数 L/MBP QD Series R134a(50-60Hz) [[5] R134a 割冷压缩机技术参数 M/HBP QD Series R134e(50-60Hz) 1600a制冷压缩机技术参数 L/M/HBP QD Series R800a main 100e制冷压缩机技术参数 LBP QD Series R600a ☆ 190 前冷压缩机技术参数 L/MBP QD Series R290 ______R≥90 制冷压缩机技术参数 L/W/HBP QD Series R290 20 fi290 制冷压缩机技术参数 LBP QD Series R290 ₱ 申 104A制冷压缩机技术参数 M/HBP QD Series R404A 图 記字制冷压缩机技术参数 L/MBP QD Series R22 ₹3 产品接线图和外形尺寸Compressor Wiring Diagram & Dimensions ☑ □W/DM/DF系列外形尺寸图 Dimensions CONTENTS ☑ □L/DQ/FN赛列外形尺寸图 Dimensions 28 記流压缩机 DV compressor ★流压给机安装说明 DV Compressor Instruction (1) ■:作电压设定表Optional battery protection settings 图 速度设定表 Compressor speed settings ③ 包装数据 Packing List 35 曲器配件 Electric Parts Hermetic Piston Refrigerant Compressor Screw Connection Type Harmetic Piston Refrigerant Compressor Copper Connection Type By Hermetic Piston Refrigerant Compressor Parallel Srew Connection Type W Hermetic Piston Refrigerant Compressor Copper Connection Type R134a Condensing Units 1404a Condensing Units 22 Condensing Units

Hortzontal Condensing unit

R22 Air Conditioning Series

F:404a Commercial Refrigeration & M/HBP

R+54a Commercial Refrigeration & M/HBP

HORIZONTAL CONDENSING UNIT (R404A)
Kitchen Freezer Unit





DW机型 DW style





DM机型 DM style

> DF机型 DF style





DL 机型 DL style

> DQ机型 DQ style





FN机型 FN style

> DV机型 DV style





| | 医列 Compressor Family |
|----|---|
| QD | 全台和4年度報告 Hermetic single compressor |
| FN | 松下外形压缩机 FN series compressor |
| DF | 高效压缩机 DF series compressor |
| DM | 高效压缩机 DM series compressor |
| DV | 宣流变频压缩机 Direct current incerter compressor |

D H G R 启动方式 Electrical Equipment P PTC

P PTC

Y PTC+启动电容(强行配置)
PTC+启动电容(强行配置)
PTC+Start cap(mandatory)

R 整电器
Relay

M 经电器+启动电容(强行配置)
Relay+Start cap (mandatory)

K DC frequency conversion controller

W 维电器+启动电容+运行电容
Relay+Start cap+Running cap

Refrigerant Code

A R12,R406A

E R22

K R404A

H R134a

Y R600a

U R290

压缩机名义与证务积 Displacement Of Compressor





压缩机应用范围

Application Of Compressor

低中高背压 L/M/HBP

蒸发温度范围: -35℃~+15℃ Evaporation range: -35°C-+15°C 次水机、饮料机、制冰机、啤酒机、自动售货机、 食品展示柜、酒柜、除湿机、风幕柜、蛋糕柜、 专业厨房冷柜、冷柜、超市岛柜、医疗冷藏箱等。

Application:
Water cooler, beverage cooler, ice maker, beer dispenser, vending machine, food exhibitor, wine cooler, dehumidifier, vpright cabinet, cake cabinet, professional kitchen, chest freezer, refrigerated Island, medical cooler etc.

低中程压 L/MBP

蒸发温度范围: -35℃-0℃ Evaporation range: -35°C-0°C 实际应用: 饮水机、饮料机、制冰机、啤酒机、自动售货机、 食品展示柜、专业厨房冷柜、冷柜、超市岛柜、 医疗冷藏箱等。

Water cooler, beverage cooler, ice maker, beer dispenser, vending machine, food exhibitor, professional kitchen, chest freezer, refrigerated island, medical cooler etc.

中高臂压 M/HBP

蒸发温度范围: -20℃~+15℃ Evaporation range: -20℃~+15℃ 次水机、饮料机、制冰机、啤酒机、自动售货机、 食品展示柜、酒柜、除湿机、风幕柜、蛋糕柜、 专业厨房冷柜、冷柜、超市岛柜、医疗冷藏箱等。

Water cooler, beverage cooler, ice maker, beer dispenser, vending machine, food exhibitor, wine cooler, dehumidifier, vpright cabinet, cake cabinet, professional kitchen, chest freezer, refrigerated island, medical

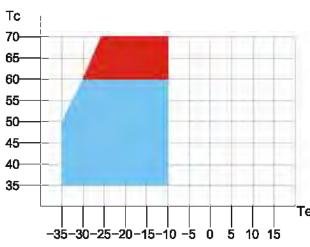
低寶压

蒸发温度范围: -35℃--15℃ Evaporation range: -35℃-15℃ 冰箱、冷柜、超市岛柜等。

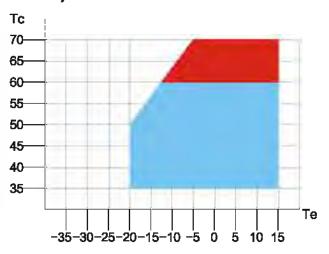
Application: Refrigerator、chest freezer, refrigerated island

工作范围 Working Range

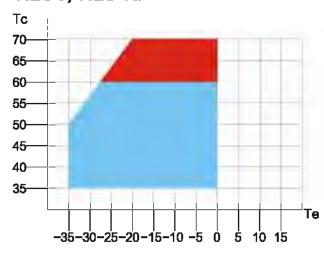
LBP R290/R134a/R600a



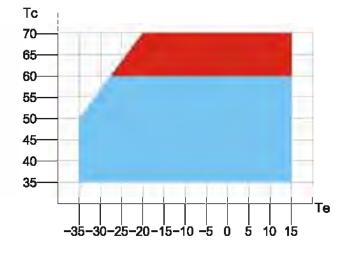
M-HBP R290/R134a



L-MBP R290/R134a



L-M-HBP R290/R134a/R600a





测试工况 Test Conditions

| 则是工况 Test Conditions | 以用 Application | 表发现度"C/平 Eveporating Temperature "C/平 | 冷板温度 て/下 Condensing Temperature で/下 | PC速度 *C/*F Return Temperature *C/*F | 过度速度*C/F Subcooling Temperature *C/F | 本権選集で/*F Ambient Temperature で/*F |
|----------------------------|-------------------|--|--|--|---|--|
| | LBP | -23.3/10 | 54.4/130 | 32.2/90 | 32.2/90 | 32.2/90 |
| ASHRAE | МВР | -6.7/ 20 | 54.4/130 | 35/95 | 46.1/115 | 35/95 |
| | НВР | 7.2/45 | 54.4/130 | 35/95 | 46.1/115 | 35/95 |

冷却方式 Cooling Type

| Static | 压缩机不需要强制冷却,但是必须正确安装,以便环境空气充分冷却压缩机,防止过热。 Compressors approved for static cooling are those that don't allow operation of a fan motor associated with the condenser. |
|-------------------------|--|
| pun冷却 Fain | 压缩机需要风扇强制冷却。 Compressors approved for forced cooling are those that require the operation of a fan motor associated with the condenser. |
| 静あ即位/おあ冷却 Static/Fan | 压缩机兼容静态冷却及风扇冷却两种方式。 Compressors approved for static and forced cooling are those which may or may not be used with a fan motor associated with the condenser. |

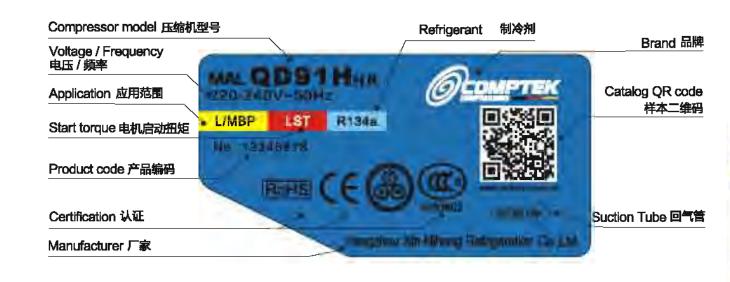
电机启动扭矩 Motor Torque

| | 低启动扭矩。 低背压-中背压-高背压-空调工况,使用RSIR-RSCR-PSC的电机,适用于毛细管节流系统平 新压力启动。 |
|-----|--|
| LST | (Low starting Torque) Low starting torque: LBP/MBP/HBP applications with RSIR/RSCR electric motors.Appropriate for systems with a capillary tube (c)expansion type device and equalized pressures on start up. |
| | HST高启动扭矩: 低背压-中背压-高背压,使用CSIR-CSR的电机,适用于节流阀和毛细管节流膨胀系统,满足不平衡压力启动。 |
| HST | (High starting Torque) high starting torque: LBP/MBP/HBP applications with CSIR/CSR electric motors. Appropriate for systems with expansion valve(V)or capillary tube expansion type device with disequalized pressures on start up. |

电 机 类 型 Electrical Motor Types

| RSIR | 电阻启动-电感运行 该电机类型,适用于小型压缩机,低启动扭矩,仅适用于压力平衡的毛细管节流系统。电机带有高阻抗的启动绕组且在电机达到稳定转速后,需断开启动绕组。当完成启动后,继电器根据电机电流断开启动绕组。对部分型号而言,继电器可以是PTC启动器。 Resistive start -Inductive Run:no start capacitor;no run capacitor. |
|------|--|
| RSCR | 电容启动-电容运行 电容启动-电感运行 与RSIR电机类似,使用与启动绕组串联的匹配的电容来保证高启动扭矩。 Resistive start-Capacitive Run:no start capacitor;run capacitor is needed to improve the efficiency. |
| CSIR | 电容启动-电感运行 与RSIR电机类似,使用与启动绕组串联的匹配的电容来保证高启动扭矩。 Capacitive Start-Inductive Run:no run capacitor;start capacitor is needed to improve the torque. |
| CSR | 带电容启动,电容运行 与PSC电机类型类似,但是启动绕组中串有启动电容。根据电机电流,在启动完成后,继电器断 开启动电容。电机具有高启动扭矩和高效率的特征。 Resistive start and Run-CSR version with capacitive run and start windings。 |

商标说明图 Trademark Illustration



低中高背压商用系列制冷压缩机

L/M/HBP Commercial Series Compressor

R134a制冷压缩机技术参数 Technical Data of

QD Series R134a Refrigeration Compressor (220-240V/50Hz)

QD系列 L/M/HBP R134a

| 机型 Style | 型 등 Model | 气缸 容积 Displ. | 商业标称 Power | Motor | 冷却方式 Cooling | | | Ce | pacity | /(W)5 | | 制 /é :/ 13(| | onde | nsing | Ter | np. | | | Mi CC | 效(DP W/ | | | 人 功 It Pos (W) | | 注油量 Oil Charge |
|-------------|--------------|--------------------|---------------|-------|-----------------|----------|-----|-----|------------|----------|-----|----------------|-----------------|---------|-------|------|------|------|------|----------|-------------|------|-------|----------------------|-----|----------------------|
| | | (Cm3) | HP | Type | | -35 C | -30 | -25 | -23.3 C | -20 C | -15 | -10 | -6 7 | ₹5 C | 9 | 50 | 72 | 10 | 15 | -23.3 | -€7 | 72 | -23.3 | -127 | 742 | |
| | TAWQD25HHY | 2.5 | 1/12 | CSIR | S | 28 | 37 | 49 | 55 | 70 | 87 | 108 | 137 | 150 | 170 | 235 | 216 | 236 | 290 | 0.85 | 1.60 | 1.78 | 85 | 85 | 121 | 140 |
| DW | TAWQD30HHY | 3.0 | 1/10 | CSIR | S | 33 | 45 | 59 | 65 | 85 | 105 | 130 | 165 | 180 | 205 | 235 | 260 | 288 | 350 | 0.85 | 1.60 | 1.80 | 76 | 103 | 145 | 140 |
| | TAWQD35HHY | 3.5 | 1/8 | CSIR | S | 38 | 53 | 68 | 76 | 99 | 122 | 175 | 220 | 240 | 275 | 315 | 350 | 385 | 473 | 0.90 | 1.98 | 2.31 | 84 | 111 | 152 | 140 |
| | TAFQD43HHY | 4.3 | 1/6 | CSIR | S | 47 | 65 | 83 | 93 | 121 | 149 | 215 | 270 | 296 | 335 | 387 | 430 | 473 | 639 | 0.95 | 2.01 | 2.36 | 98 | 134 | 182 | 180 |
| | TAFQD52HHY | 4.9 | 1/6+ | CSIR | S | 56 | 78 | 101 | 112 | 145 | 179 | 245 | 310 | 340 | 368 | 440 | 490 | 539 | 661 | 1.00 | 2.01 | 2.37 | 112 | 154 | 207 | 180 |
| DF | TAFQD59HHY | 5.5 | 1/5 | CSIR | S | 67 | 93 | 120 | 133 | 173 | 213 | 275 | 345 | 380 | 431 | 495 | 550 | 605 | 743 | 1.10 | 2.00 | 2.35 | 121 | 173 | 234 | 180 |
| | TAFQD65HHY | 6.2 | 1/4 | CSIR | S | 80 | 112 | 145 | 160 | 208 | 256 | 312 | 390 | 430 | 488 | 568 | 630 | 695 | 850 | 1.15 | 2.05 | 2.41 | 139 | 190 | 261 | 180 |
| | TAFQD75HHY | 7.2 | 1/4+ | CSIR | S | 90 | 126 | 163 | 180 | 234 | 293 | 336 | 420 | 463 | 523 | 585 | 670 | 740 | 905 | 1.30 | 2.05 | 2.41 | 138 | 205 | 278 | 180 |
| | TALQD75HHM | 7.2 | 1/4+ | CSIR | S/F | 93 | 130 | 168 | 185 | 240 | 300 | 345 | 430 | 475 | 538 | 620 | 690 | 760 | 930 | 1.35 | 2.10 | 2.50 | 137 | 205 | 276 | 220 |
| DI | TALQD91HHM | 8.8 | 1/3 | CSIR | S/F | 115 | 158 | 203 | 225 | 293 | 360 | 440 | 550 | 605 | 688 | 765 | 850 | 935 | 1150 | 1.37 | 2.12 | 2.51 | 164 | 259 | 339 | 220 |
| DL | TALQD110HHM | 10.6 | 3/8 | CSIR | F | 140 | 195 | 250 | 280 | 365 | 450 | 520 | 650 | 720 | 810 | 945 | 1050 | 1155 | 1420 | 1.41 | 2.12 | 2.50 | 199 | 307 | 420 | 220 |
| | TALQD120HHM | 11.6 | 1/2 | CSIR | F | 160 | 225 | 288 | 320 | 416 | 510 | 576 | 720 | 790 | 900 | 1030 | 1145 | 1260 | 1545 | 1.30 | 2.02 | 2.36 | 246 | 356 | 485 | 220 |
| | TAQQD128HHM | 12.3 | 1/2 | CSIR | F | 175 | 245 | 315 | 350 | 455 | 560 | 615 | 770 | 845 | 960 | 1090 | 1215 | 1335 | 1640 | 1.30 | 2.02 | 2.36 | 271 | 381 | 515 | 250 |
| DQ | TAQQD142HHM | 13.6 | 1/2+ | CSIR | F | 190 | 265 | 340 | 380 | 495 | 605 | 668 | 835 | 920 | 1045 | 1188 | 1320 | 1450 | 1780 | 1.31 | 2.02 | 2.37 | 290 | 413 | 557 | 250 |
| • | TAQQD158HHM | 15.3 | 5/8 | CSIR | F | 210 | 295 | 380 | 420 | 545 | 670 | 740 | 925 | 1015 | 1155 | 1310 | 1460 | 1600 | 1970 | 1.30 | 2.02 | 2.36 | 323 | 458 | 619 | 250 |

R134a制冷压缩机技术参数

Technical Data of

QD Series R134a Refrigeration Compressor (208-230V/60Hz)

| 机型 Style | 型 등 Model | 气缸 容积 Displ. | 商业标称 Power HP | Motor | 冷却方式 Cooling | | | Ca | pacity | /(W)5 | | 制 A C/ 130 | | onde | nsing | j Ten | np. | | | 能 CC | 效(PW/ | | M Inpi | 人功 Jt Pov (W) | | 注油量 Oll Charge |
|-------------|--------------|--------------------|---------------------|-------|-----------------|-----|-----|-----|--------|----------|-----|---------------|------|------|-------|-------|------|------|------|---------|-----------|------|------------|---------------------|-----|----------------------|
| | | (Cm3) | - ALL | Туре | | -35 | -30 | -25 | -23.3 | -20 E | 컝 | -10 | -6.7 | 큔 | £ | £ | 7,2 | 10 | 15 | -23.3 | -은7 | ₹2 | -23.3 C | -E7 | 72 | Silved - Si |
| | TBWQD25HHY | 2.5 | 1/10 | CSIR | S | 32 | 44 | 58 | 64 | 83 | 103 | 127 | 160 | 176 | 200 | 230 | 256 | 283 | 345 | 0.85 | 1.70 | 1.90 | 75 | 94 | 135 | 140 |
| DW | TBWQD30HHY | 3.0 | 1/8 | CSIR | S | 39 | 53 | 70 | 77 | 100 | 124 | 153 | 195 | 212 | 242 | 277 | 307 | 340 | 413 | 0.85 | 1.70 | 1.90 | 90 | 115 | 161 | 140 |
| | твwQD35Hну | 3.5 | 1/7 | CSIR | S | 45 | 63 | 80 | 90 | 117 | 144 | 207 | 260 | 283 | 325 | 372 | 413 | 454 | 558 | 0.90 | 1.98 | 2.31 | 100 | 131 | 179 | 140 |
| | TBFQD43HHY | 4.3 | 1/6 | CSIR | S | 55 | 77 | 98 | 110 | 143 | 176 | 254 | 319 | 349 | 395 | 457 | 507 | 558 | 754 | 0.95 | 2.01 | 2.36 | 116 | 159 | 215 | 180 |
| DF | TBFQD52HHY | 4.9 | 1/5 | CSIR | S | 66 | 92 | 119 | 132 | 171 | 211 | 289 | 366 | 401 | 434 | 519 | 578 | 636 | 780 | 1.00 | 2.01 | 2.37 | 132 | 182 | 244 | 180 |
| ٠. | TBFQD59HHY | 5.5 | 1/4 | CSIR | S | 79 | 110 | 142 | 157 | 204 | 251 | 325 | 407 | 448 | 509 | 584 | 649 | 714 | 877 | 1.10 | 2.00 | 2.35 | 143 | 204 | 276 | 180 |
| | TBFQD65HHY | 6.2 | 1/4+ | CSIR | S | 92 | 130 | 168 | 185 | 240 | 296 | 360 | 450 | 498 | 565 | 656 | 728 | 805 | 983 | 1.10 | 2.00 | 2.36 | 168 | 225 | 308 | 180 |
| | TBLQD65HHM | 6.2 | 1/4+ | CSIR | S | 94 | 132 | 171 | 189 | 245 | 302 | 368 | 460 | 507 | 576 | 670 | 743 | 820 | 1003 | 1.25 | 2.05 | 2.41 | 151 | 224 | 308 | 220 |
| | TBLQD75HHM | 7.2 | 1/3 | CSIR | S/F | 110 | 153 | 198 | 218 | 283 | 354 | 407 | 507 | 561 | 635 | 732 | 814 | 897 | 1097 | 1.35 | 2.10 | 2.50 | 162 | 242 | 326 | 220 |
| DL | твLQD91Ннм | 8.8 | 1/3+ | CSIR | S/F | 136 | 186 | 240 | 266 | 346 | 425 | 519 | 649 | 714 | 812 | 903 | 1000 | 1103 | 1357 | 1.37 | 2.12 | 2.51 | 194 | 306 | 400 | 220 |
| | твLQD110Hнм | 10.6 | 1/2 | CSIR | F | 165 | 230 | 295 | 330 | 431 | 531 | 614 | 767 | 850 | 956 | 1115 | 1239 | 1363 | 1676 | 1.41 | 2.12 | 2.50 | 234 | 362 | 496 | 220 |
| | TBLQD120HHM | 11.6 | 1/2+ | CSIR | F | 188 | 265 | 340 | 378 | 490 | 605 | 680 | 850 | 935 | 1060 | 1215 | 1350 | 1485 | 1820 | 1.39 | 2.11 | 2.50 | 272 | 403 | 540 | 220 |
| | твоQD128Ннм | 12.3 | 5/8 | CSIR | F | 207 | 289 | 372 | 413 | 537 | 661 | 726 | 910 | 997 | 1133 | 1286 | 1435 | 1575 | 1935 | 1.30 | 2.02 | 2.36 | 320 | 450 | 608 | 250 |
| DQ | твоQD142Hнм | 13.6 | 5/8 | CSIR | F | 207 | 289 | 372 | 413 | 537 | 661 | 726 | 909 | 997 | 1133 | 1286 | 1560 | 1575 | 1935 | 1.31 | 2.02 | 2.37 | 320 | 450 | 608 | 250 |
| _ | TBQQD158HHW | 15.3 | 5/8+ | CSCR | F | 224 | 313 | 401 | 448 | 584 | 714 | 788 | 985 | 1086 | 1233 | 1402 | 1560 | 1711 | 2100 | 1.31 | 2.02 | 2.37 | 342 | 488 | 657 | 250 |

R134a制冷压缩机技术参数

Technical Data of

QD Series R134a Refrigeration Compressor (115-127V/60Hz)

| 机型 Style | 型 鸟 Model | 气缸 容积 Displ | Power | 电机类型 Motor | 冷却方式 Cooling | | | Ca | pacity | (W)5 | | 制 X | A SHAPE | onde | nsing | Ten | np. | | | fig CC | 效 I | | inpu | 人功 It Pov (W) | | 注油量 Oil Charge |
|-------------|--------------|-------------------|-------|---------------|-----------------|-----|----------|----------|--------|----------|-----|-----|---------------|------|-------|------|----------|------|------|-----------|------|------|-------|---------------------|-----|----------------------|
| | | (Cm3) | HP | Type | | -35 | -30 C | -25 C | -23.3 | -20 C | -15 | -10 | - <u>-</u> 문7 | 75 | £ | 5 | 7.2 C | 10 | 15 | -23.3 | -6.7 | 7,2 | -23.3 | -6.7 € | 7,2 | C. III go |
| DW | TDWQD25HHY | 2.5 | 1/10 | CSIR | S | 32 | 44 | 58 | 64 | 83 | 103 | 127 | 160 | 176 | 200 | 230 | 256 | 283 | 345 | 0.85 | 1.70 | 1.90 | 75 | 94 | 135 | 140 |
| DVV | TDWQD30HHY | 3.0 | 1/8 | CSIR | S | 40 | 54 | 71 | 78 | 117 | 125 | 207 | 260 | 283 | 325 | 372 | 310 | 454 | 558 | 0.85 | 1.70 | 1.90 | 100 | 115 | 163 | 140 |
| | TDFQD35HHY | 3.5 | 1/7 | CSIR | S | 45 | 63 | 80 | 90 | 117 | 145 | 207 | 260 | 283 | 325 | 372 | 413 | 454 | 558 | 0.90 | 1.98 | 2.31 | 100 | 131 | 179 | 180 |
| | TDFQD43HHY | 4.3 | 1/6 | CSIR | S | 55 | 77 | 98 | 110 | 143 | 177 | 254 | 319 | 349 | 395 | 457 | 507 | 558 | 754 | 0.95 | 2.01 | 2.36 | 116 | 159 | 215 | 180 |
| DF | TDFQD52HHY | 4.9 | 1/5 | CSIR | S | 67 | 93 | 120 | 133 | 173 | 212 | 289 | 366 | 401 | 434 | 519 | 578 | 636 | 780 | 1.00 | 2.01 | 2.37 | 132 | 182 | 244 | 180 |
| | TDFQD59HHY | 5.5 | 1/4 | CSIR | S | 79 | 110 | 142 | 158 | 205 | 253 | 325 | 407 | 448 | 509 | 584 | 649 | 714 | 877 | 1.10 | 2.00 | 2.35 | 143 | 204 | 276 | 180 |
| | TDFQD65HHY | 6.2 | 1/4+ | CSIR | S | 92 | 129 | 168 | 185 | 240 | 296 | 360 | 450 | 495 | 563 | 650 | 723 | 800 | 980 | 1.10 | 2.00 | 2.35 | 168 | 225 | 308 | 180 |
| | TDLQD65HHM | 6.2 | 1/4+ | CSIR | S | 95 | 133 | 173 | 190 | 248 | 305 | 372 | 465 | 510 | 580 | 670 | 745 | 825 | 1010 | 1.15 | 2.05 | 2.41 | 164 | 224 | 308 | 220 |
| DI | TDLQD75HHM | 7.2 | 1/3 | CSIR | S/F | 105 | 147 | 189 | 210 | 274 | 354 | 407 | 510 | 561 | 635 | 732 | 820 | 897 | 1097 | 1.35 | 2.10 | 2.50 | 162 | 242 | 326 | 220 |
| DL | TDLQD91HHM | 8.8 | 1/3+ | CSIR | S/F | 125 | 175 | 225 | 250 | 325 | 400 | 519 | 651 | 715 | 812 | 905 | 1010 | 1110 | 1360 | 1.37 | 2.12 | 2.51 | 194 | 306 | 400 | 220 |
| | TDLQD110HHM | 10.6 | 1/2 | CSIR | F | 161 | 225 | 289 | 320 | 431 | 531 | 614 | 770 | 850 | 956 | 1115 | 1245 | 1363 | 1676 | 1.41 | 2.12 | 2.50 | 234 | 362 | 496 | 220 |
| | TDQQD120HHM | 11.6 | 1/2+ | CSIR | F | 190 | 266 | 340 | 380 | 490 | 605 | 690 | 870 | 950 | 1080 | 1235 | 1380 | 1510 | 1855 | 1.40 | 2.12 | 2.50 | 271 | 408 | 550 | 250 |
| | TDQQD128HHM | 12.3 | 5/8 | CSIR | F | 193 | 270 | 348 | 418 | 503 | 661 | 726 | 910 | 997 | 1133 | 1286 | 1435 | 1575 | 1935 | 1.30 | 2.02 | 2.36 | 320 | 450 | 608 | 250 |
| DQ | *TDQQD142HHW | 13.6 | 5/8 | CSCR | F | 227 | 318 | 410 | 455 | 590 | 728 | 880 | 1110 | 1210 | 1375 | 1420 | 1580 | 1735 | 2130 | 1.31 | 2.03 | 2.37 | 341 | 546 | 667 | 250 |
| | *TDQQD158HHW | 15.3 | 5/8+ | CSCR | F | 244 | 341 | 439 | 487 | 634 | 780 | 856 | 1072 | 1177 | 1337 | 1518 | 1560 | 1859 | 2284 | 1.31 | 2.02 | 2.37 | 377 | 531 | 717 | 250 |

低中高背压商用系列制冷压缩机

L/M/HBP Commercial Series Compressor

FN系列 L/M/HBP R134a

R134a制冷压缩机技术参数

Technical Data of

FN Series R134a Refrigeration Compressor (220-240V/50Hz)

| 机型 Style | 型号 Model | 与缸 容积 Displ. | Power | 电机类型 Motor | 冷却方式 Cooling | | | Ca | pacity | /(W)5 | | 制 A C/ 130 | | onde | nsing | Ter | np. | | | | 效 PW/ | 100 | inpu | 人 功 it Pov (W) | 率 wer | 注油量 Oil Charge |
|-------------|-------------|--------------------|-------|---------------|-----------------|----------|----------|----------|------------|------------------|-----|---------------|-----------------|------|-------|-----|------|------|------|------------|----------|------|------------|----------------------|----------|----------------------|
| | | (Cm3) | HP | Туре | | -35 C | -30 C | -25 C | -23.3 E | - 2 0 | 45 | -20 | - €7 | 7 | 문 | £ | 42 | 12 | 15 | -23.3 C | -6.7 | ₹ | -23.3 C | -6. 7 | 7,2 | |
| | TAXFN57HHR | 5.7 | 1/5 | RSIR | s | 69 | 97 | 124 | 138 | 179 | 221 | 278 | 350 | 361 | 416 | 500 | 555 | 611 | 749 | 1.20 | 2.00 | 2.35 | 115 | 175 | 236 | 250 |
| М | TAXFN66HHR | 6.6 | 1/4 | RSIR | s | 80 | 112 | 144 | 160 | 208 | 256 | 318 | 400 | 413 | 476 | 572 | 635 | 699 | 857 | 1.25 | 2.05 | 2.41 | 128 | 195 | 263 | 250 |
| FN | TAXFN77HHR | 7.7 | 1/4+ | RSIR | S/F | 90 | 126 | 162 | 180 | 234 | 288 | 348 | 438 | 452 | 522 | 626 | 696 | 766 | 940 | 1.35 | 2.10 | 2.50 | 133 | 209 | 278 | 250 |
| | TAXFN91HHR | 9.1 | 1/3 | RSIR | S/F | 110 | 151 | 194 | 215 | 280 | 344 | 418 | 527 | 543 | 627 | 752 | 836 | 920 | 1129 | 1.37 | 2.12 | 2.51 | 157 | 248 | 333 | 250 |
| | тахFN110Hнм | 11.0 | 3/8+ | CSIR | F | 138 | 193 | 248 | 275 | 358 | 440 | 518 | 652 | 673 | 776 | 932 | 1035 | 1139 | 1397 | 1.41 | 2.12 | 2.50 | 195 | 308 | 414 | 250 |

R134a制冷压缩机技术参数

Technical Data of

FN Series R134a Refrigeration Compressor (208-230V/60Hz)

| 机型 Style | 型 号 Model | 气缸 容积 Displ | Power | 电机类型 Motor | 冷却方式 Cooling | | | Ca | pacity | r(VV)5 | | 制 A | | onde | nsing | Ter | np. | | | | 效 PW | | | 入功 It Pov (W) | 率 Wer | 注油 Oil Charge |
|-------------|--------------|-------------------|-------|---------------|-----------------|----------|--------------|-----|------------|----------|----------|----------|--------------|---------|-------|------|---------|------|------|------------|-----------|----------|-------|---------------------|----------|---------------------|
| | | (Cm3) | HP | Type | | -35 C | - <u>3</u> 0 | ぞ | -23.3 C | -20 C | -15 C | -10 C | - <u>e</u> 7 | 75 C | £ | 5 | 72 E | 10 | 15 | -23.3 C | -6.7 E | 7,2 C | -23.3 | - <u>6.</u> 7 | 겉 | |
| | твхFN57Ннм | 5.7 | 1/4+ | CSIR | s | 81 | 114 | 147 | 163 | 212 | 261 | 327 | 413 | 426 | 491 | 589 | 655 | 720 | 884 | 1.20 | 2.00 | 2.35 | 136 | 206 | 279 | 250 |
| | твхFN66Hнм | 6.6 | 1/4+ | CSIR | s | 94 | 132 | 170 | 189 | 245 | 302 | 375 | 472 | 487 | 562 | 674 | 749 | 824 | 1012 | 1.25 | 2.05 | 2.41 | 151 | 230 | 311 | 250 |
| FN | твхFN77Ннм | 7.7 | 1/3 | CSIR | S/F | 106 | 149 | 191 | 212 | 276 | 340 | 411 | 517 | 534 | 616 | 739 | 821 | 903 | 1109 | 1.35 | 2.10 | 2.50 | 157 | 246 | 329 | 250 |
| | твхFN91Ннм | 9.1 | 3/8+ | CSIR | S/F | 130 | 178 | 228 | 254 | 330 | 406 | 493 | 621 | 641 | 740 | 888 | 986 | 1085 | 1332 | 1.37 | 2.12 | 2.51 | 185 | 293 | 393 | 250 |
| | твхFN110Ннм | 11.0 | 1/2 | CSIR | F | 162 | 227 | 292 | 325 | 422 | 519 | 611 | 769 | 794 | 916 | 1099 | 1221 | 1343 | 1649 | 1.41 | 2.12 | 2.50 | 230 | 363 | 489 | 250 |

R134a制冷压缩机技术参数

Technical Data of

FN Series R134a Refrigeration Compressor (115-127V/60Hz)

| 机型 Style | 型 号 Model | 气缸 容积 Displ. | Power | 电机类型 Motor | 冷却方式 Cooling | | | Ca | pacity | /(W)5 | | 制 A | | onde | nsing | ı Ter | пр. | | | | 数 l | | 輸 Inpi | 人 功 It Pov (W) | ₩ ver | 注油量 Oil Charge |
|-------------|--------------|--------------------|-------|---------------|-----------------|----------|----------|-----|--------|----------|----------|--------------|-----------|------|-------|-------|------|------|------|------------|-----------|----------|------------|----------------------|----------|----------------------|
| | | (Cm3) | HP | Type | | -35 C | -30 C | -25 | -23.3 | -20 t | -15 C | - <u>1</u> 0 | -6,7 ℃ | ₹ | 8 | 5 | 72 | fe | 15 | -23.3 C | -6.7 C | 7,2 C | -23.3 C | - 6.7 | 7,2 C | |
| | трхFN57Ннм | 5.7 | 1/4+ | CSIR | s | 82 | 115 | 148 | 164 | 213 | 263 | 328 | 415 | 428 | 393 | 592 | 660 | 720 | 890 | 1.20 | 2.00 | 2.35 | 136 | 207 | 280 | 250 |
| • | трхFN66Ннм | 6.6 | 1/4+ | CSIR | s | 95 | 133 | 171 | 190 | 246 | 303 | 376 | 473 | 487 | 562 | 674 | 750 | 830 | 1015 | 1.25 | 2.05 | 2.41 | 152 | 230 | 311 | 250 |
| FN | трхFN77Ннм | 7.7 | 1/3 | CSIR | S/F | 107 | 150 | 193 | 215 | 278 | 343 | 415 | 520 | 536 | 620 | 741 | 825 | 906 | 1115 | 1.35 | 2.10 | 2.50 | 159 | 248 | 330 | 250 |
| | TDXFN91Ннм | 9.1 | 3/8+ | CSIR | S/F | 130 | 178 | 228 | 254 | 330 | 406 | 493 | 621 | 641 | 740 | 888 | 990 | 1090 | 1335 | 1.37 | 2.12 | 2.51 | 185 | 293 | 394 | 250 |
| | трхFN110Ннм | 11.0 | 1/2 | CSIR | F | 165 | 230 | 293 | 325 | 425 | 520 | 615 | 769 | 795 | 920 | 1100 | 1225 | 1345 | 1650 | 1.41 | 2.12 | 2.50 | 230 | 363 | 490 | 250 |

以上规格参数满足LST启动方式,如需HST,请联系本公司订制。



L/MBP Commercial Series Compressor

R134a制冷压缩机技术参数

Technical Data of

QD Series R134a Refrigeration Compressor (220-240V/50Hz)

QD系列 L/MBP R134a

| 机型 Style | 풷 등 Model | 与 者积 Displ | 商业标称 Power HP | 电机类型 Motor Type | 冷却方式 Cooling | | | apacity | (W)54.4 | | ≑ 重 0°FCol | ndensi | ng Ten | np. | | 1000 | t ti ww | | 功事 Power W) | 注油量 Oil Charge |
|-------------|--------------|------------------|---------------------|-----------------------|-----------------|----------|-----|----------|---------|----------|---------------|----------|--------------|------|------|------------|------------|------------|-------------------|----------------------|
| | | (Cm3) | | | | -35 C | -30 | -25 C | -23.3 | -20 C | -25 | -10 C | - <u>6.7</u> | -5° | ę | -23.3 C | -6.7 C | -23.3 C | -6.7 C | |
| | MAWQD25HHP | 2.5 | 1/12 | RSIR | S | 30 | 40 | 52 | 58 | 75 | 93 | 126 | 140 | 156 | 175 | 0.85 | 1.90 | 68 | 74 | 140 |
| DW | MAWQD30HHP | 3.0 | 1/10 | RSIR | S | 35 | 49 | 63 | 70 | 90 | 112 | 152 | 170 | 188 | 210 | 0.85 | 1.90 | 82 | 89 | 140 |
| | MAWQD35HHP | 3.5 | 1/8 | RSIR | S | 40 | 56 | 72 | 80 | 105 | 128 | 176 | 220 | 242 | 275 | 0.90 | 1.98 | 89 | 111 | 140 |
| DM | мамQD43HHP | 4.3 | 1/7 | RSIR | S | 47 | 65 | 83 | 110 | 121 | 149 | 216 | 270 | 297 | 338 | 0.95 | 2.01 | 116 | 134 | 160 |
| DIVI | MAMQD52HHP | 5.2 | 1/7+ | RSIR | S | 66 | 90 | 116 | 130 | 166 | 205 | 263 | 330 | 362 | 412 | 1.15 | 2.01 | 113 | 164 | 160 |
| | MAFQD52HHP | 5.5 | 1/7 | RSIR | S | 70 | 95 | 123 | 136 | 177 | 218 | 280 | 350 | 385 | 438 | 1.15 | 2.01 | 118 | 174 | 180 |
| | MAFQD59HHP | 6.2 | 1/6 | RSIR | S | 85 | 115 | 149 | 165 | 215 | 265 | 312 | 390 | 430 | 488 | 1.16 | 2.01 | 142 | 194 | 180 |
| DF | MAFQD65HHP | 6.6 | 1/5 | RSIR | S | 95 | 129 | 167 | 185 | 241 | 297 | 350 | 430 | 473 | 538 | 1.18 | 2.02 | 157 | 193 | 180 |
| | MAFQD75HHP | 7.6 | 1/5+ | RSIR | S/F | 105 | 147 | 190 | 210 | 273 | 337 | 387 | 495 | 545 | 618 | 1.20 | 2.05 | 175 | 241 | 180 |
| | MAFQD91HHR | 8.8 | 1/5+ | RSIR | S/F | 112 | 155 | 200 | 230 | 285 | 350 | 405 | 520 | 570 | 642 | 1.22 | 2.06 | 189 | 252 | 180 |
| | MALQD75HHR | 7.2 | 1/5+ | RSIR | S/F | 100 | 140 | 160 | 200 | 260 | 320 | 366 | 470 | 518 | 588 | 1.30 | 2.06 | 154 | 228 | 220 |
| | MALQD75Hgr | 7.6 | 1/5+ | RSIR | S/F | 105 | 147 | 190 | 220 | 273 | 337 | 387 | 495 | 545 | 618 | 1.36 | 2.11 | 162 | 235 | 220 |
| DL | MALQD91HHR | 8.8 | 1/5+ | RSIR | S/F | 115 | 160 | 207 | 245 | 300 | 368 | 425 | 530 | 583 | 655 | 1.37 | 2.12 | 179 | 250 | 220 |
| DL | MALQD91HGR | 9.3 | 1/4- | RSIR | S/F | 127 | 176 | 228 | 270 | 330 | 405 | 468 | 580 | 640 | 720 | 1.41 | 2.15 | 191 | 270 | 220 |
| | MALQD110HHR | 10.0 | 1/4 | RSIR | F | 136 | 190 | 245 | 300 | 375 | 460 | 470 | 650 | 718 | 820 | 1.37 | 2.12 | 219 | 307 | 220 |
| | MALQD110HGR | 11.1 | 1/4+ | RSIR | F | 150 | 210 | 270 | 330 | 410 | 510 | 520 | 725 | 790 | 905 | 1.41 | 2.15 | 234 | 337 | 220 |
| | MAQQD128HHR | 12.3 | 3/8 | RSIR | F | 180 | 252 | 324 | 360 | 468 | 576 | 740 | 925 | 1018 | 1156 | 1.31 | 2.00 | 275 | 463 | 250 |
| DO | MAQQD142HHM | 13.5 | 3/8+ | CSIR | F | 195 | 273 | 351 | 390 | 507 | 624 | 800 | 1000 | 1100 | 1250 | 1.30 | 2.00 | 300 | 500 | 250 |
| ا بحر | MAQQD158HHM | 15.3 | 3/8+ | CSIR | F | 215 | 300 | 387 | 430 | 560 | 690 | 890 | 1120 | 1230 | 1400 | 1.30 | 2.00 | 331 | 560 | 250 |
| | MAQQD168HHM | 16.3 | 1/2 | CSIR | F | 230 | 322 | 415 | 460 | 598 | 736 | 976 | 1220 | 1340 | 1530 | 1.30 | 2.00 | 354 | 610 | 250 |

R134a制冷压缩机技术参数 Technical Data of

QD Series R134a Refrigeration Compressor (208-230V/60Hz)

| 机型 Style | 쨒 号 Model | 气缸 容积 Displ. | 商业标称 Power HP | 电机类型 Motor Type | 冷却方式 Cooling | | Ca | pacity | (W)54.4 | | ∳ ■ 0FCo | ndensi | ng Ter | np. | | 能 s COP | x 比 WW | | 功率 Power V) | 注油值 Oil Charge |
|-------------|--------------|--------------------|---------------------|-----------------------|-----------------|----------|-----|----------|------------|----------|--------------------|--------|--------|------|------|------------|-----------|------------|-------------------|----------------------|
| | | (Cm3) | | 1790 | | -35 C | -30 | -25 C | -23.3 C | -20 C | -15 C | -10 | -6.7 | -5 | e | -23.3 | -6.7 C | -23.3 C | -6.7 C | |
| | MBWQD25HHP | 2.5 | 1/10 | RSIR | S | 35 | 48 | 62 | 70 | 90 | 111 | 143 | 166 | 183 | 208 | 0.83 | 1.85 | 84 | 90 | 140 |
| DW | MBWQD30HHP | 3.0 | 1/8 | RSIR | S | 41 | 58 | 74 | 83 | 106 | 132 | 170 | 200 | 220 | 250 | 0.85 | 1.90 | 97 | 106 | 140 |
| | MBWQD35HHP | 3.5 | 1/7 | RSIR | S | 47 | 66 | 85 | 93 | 124 | 151 | 220 | 260 | 286 | 325 | 0.90 | 1.98 | 103 | 131 | 140 |
| | MBFQD43HHP | 4.3 | 1/6 | RSIR | S | 65 | 90 | 117 | 130 | 170 | 210 | 270 | 320 | 350 | 400 | 1.18 | 2.05 | 110 | 156 | 180 |
| | MBFQD52HHP | 4.9 | 1/6 | RSIR | S | 75 | 101 | 130 | 150 | 188 | 232 | 328 | 390 | 428 | 488 | 1.20 | 2.08 | 125 | 188 | 180 |
| DF | мвғQD59Ннр | 5.5 | 1/5 | RSIR | S | 87 | 118 | 153 | 170 | 220 | 272 | 340 | 460 | 507 | 576 | 1.20 | 2.08 | 142 | 221 | 180 |
| | мвғQD65HнR | 6.2 | 1/4 | RSIR | S | 102 | 138 | 180 | 200 | 258 | 320 | 400 | 520 | 573 | 650 | 1.21 | 2.10 | 165 | 248 | 180 |
| | MBFQD75HHR | 7.2 | 1/4 | RSIR | S | 112 | 152 | 198 | 220 | 286 | 353 | 440 | 555 | 606 | 690 | 1.21 | 2.10 | 182 | 264 | 180 |
| | MBLQD65HHM | 6.2 | 1/4 | CSIR | S | 112 | 152 | 197 | 218 | 284 | 350 | 435 | 540 | 560 | 640 | 1.32 | 2.10 | 165 | 257 | 220 |
| | MBLQD75HHM | 7.2 | 1/4 | CSIR | S/F | 124 | 173 | 207 | 230 | 322 | 398 | 445 | 595 | 580 | 655 | 1.35 | 2.10 | 170 | 243 | 220 |
| DL | MBLQD91HHM | 8.8 | 1/4 | CSIR | S/F | 136 | 189 | 244 | 270 | 354 | 434 | 545 | 640 | 700 | 800 | 1.37 | 2.12 | 197 | 302 | 220 |
| | MBLQD110HHM | 10.6 | 1/3 | CSIR | F | 177 | 248 | 319 | 348 | 484 | 602 | 650 | 770 | 845 | 960 | 1.41 | 2.12 | 238 | 357 | 220 |
| | MBLQD120HHM | 11.6 | 3/8 | CSIR | F | 195 | 273 | 350 | 390 | 507 | 624 | 680 | 850 | 935 | 1060 | 1.30 | 2.00 | 300 | 425 | 220 |
| | мвоQD128Ннм | 12.3 | 3/8+ | CSIR | F | 212 | 297 | 382 | 425 | 552 | 680 | 925 | 1090 | 1200 | 1360 | 1.31 | 2.00 | 324 | 546 | 250 |
| DQ | мвQQD142Hнм | 13.6 | 1/2 | CSIR | F | 230 | 322 | 414 | 460 | 598 | 736 | 1000 | 1180 | 1300 | 1480 | 1.30 | 2.00 | 354 | 590 | 250 |
| | мвQQD158Hнw | 15.3 | 1/2 | CSCR | F | 252 | 353 | 455 | 505 | 656 | 808 | 1055 | 1320 | 1450 | 1650 | 1.30 | 2.00 | 388 | 660 | 250 |

R134a制冷压缩机技术参数

Technical Data of

QD Series R134a Refrigeration Compressor (115-127V/60Hz)

| 机型 Style | 型 목 Model | 与紅 容积 Displ | 商业标称 Power HP | 电机类型 Motor Type | 冷却方式 Cooling | | C | apacity | (W)54. | | ¢ 量 0FCo | ndensi | ng Ten | np. | | | 数比 W/W | | 功率 Power W) | 注油 Oll Charg |
|-------------|--------------|-------------------|---------------------|-----------------------|-----------------|----------|-----|----------|------------|----------|-------------|----------|-----------|----------------|------|------------|-----------|------------|-------------------|--------------------|
| | | (Cm3) | | - Number | | -35 C | -30 | -25 C | -23.3 C | -20 C | -15 C | -10 C | -6.7 ℃ | - 5 | 6 | -23.3 C | -6.7 C | -23.3 C | -6.7 | |
| DW | MDWQD25HHY | 2.5 | 1/10 | CSIR | S | 35 | 49 | 62 | 70 | 92 | 112 | 143 | 168 | 183 | 210 | 0.85 | 1.90 | 82 | 88 | 140 |
| DVV | MDWQD30HHY | 3.0 | 1/8 | CSIR | S | 42 | 59 | 75 | 84 | 110 | 135 | 172 | 202 | 220 | 253 | 0.86 | 1.95 | 98 | 104 | 140 |
| | MDFQD35HHY | 3.5 | 1/7 | CSIR | S | 48 | 67 | 86 | 96 | 125 | 155 | 225 | 263 | 290 | 330 | 0.92 | 1.98 | 104 | 133 | 180 |
| | MDFQD43HHY | 4.3 | 1/6 | CSIR | S | 65 | 90 | 117 | 130 | 170 | 210 | 270 | 320 | 350 | 400 | 1.18 | 2.05 | 110 | 156 | 180 |
| DF | MDFQD52HHY | 4.9 | 1/6 | CSIR | S | 75 | 101 | 130 | 150 | 188 | 232 | 328 | 390 | 428 | 488 | 1.20 | 2.08 | 125 | 188 | 180 |
| | MDFQD59HHY | 5.5 | 1/5 | CSIR | S | 87 | 118 | 153 | 170 | 220 | 272 | 340 | 460 | 507 | 576 | 1.20 | 2.08 | 142 | 221 | 180 |
| | MDFQD65HHY | 6.2 | 1/4 | CSIR | S | 102 | 138 | 180 | 200 | 258 | 320 | 400 | 520 | 573 | 650 | 1.21 | 2.10 | 165 | 248 | 180 |
| | MDLQD65HHM | 6.2 | 1/4 | CSIR | S | 112 | 152 | 197 | 218 | 284 | 350 | 435 | 510 | 560 | 640 | 1.31 | 2.10 | 166 | 264 | 220 |
| | MDLQD75HHM | 7.2 | 1/4 | CSIR | S/F | 124 | 173 | 207 | 230 | 322 | 398 | 445 | 525 | 580 | 655 | 1.32 | 2.10 | 175 | 257 | 220 |
| DL | MDLQD91HHM | 8.8 | 1/4 | CSIR | S/F | 136 | 189 | 244 | 270 | 354 | 434 | 545 | 640 | 700 | 800 | 1.35 | 2.10 | 200 | 243 | 220 |
| | MDLQD110HHM | 10.6 | 1/4 | CSIR | F | 177 | 248 | 319 | 348 | 484 | 602 | 650 | 770 | 845 | 960 | 1.41 | 2.12 | 247 | 363 | 220 |
| | MDLQD120HHM | 11.6 | 1/3 | CSIR | F | 195 | 273 | 350 | 390 | 507 | 624 | 680 | 850 | 935 | 1060 | 1.30 | 2.00 | 300 | 425 | 220 |
| | MDQQD128HHM | 12.3 | 3/8 | CSIR | F | 212 | 297 | 382 | 425 | 552 | 680 | 925 | 1090 | 1200 | 1360 | 1.31 | 2.00 | 324 | 545 | 250 |
| DQ | *MDQQD142HHW | | 3/8+ | CSCR | F | 230 | 322 | 414 | 460 | 598 | 736 | 1000 | 1180 | 1300 | 1480 | 1.30 | 2.00 | 354 | 590 | 250 |
| | *MDQQD158HHW | 15.3 | 1/2 | CSCR | F | 252 | 353 | 455 | 505 | 656 | 808 | 1055 | 1320 | 1450 | 1650 | 1.30 | 2.00 | 388 | 660 | 250 |

以上规格参数满足LST启动方式,如需HST,请联系本公司订制。 The above specifications are for LST starting torque, if you need HST, contact with us please.



中高背压商用系列制冷压缩机

M/HBP Commercial Series Compressor

R134a制冷压缩机技术参数

Technical Data of

QD Series R134a Refrigeration Compressor (220-240V/50Hz)



| 机型 Style | 型 등 Model | 气缸 容积 Displ. | 商业标款 Power HP | 电机类型 Motor Type | 冷却方式 Cooling | | Ca | pacity | (W)54. | | ₽ ± 0°FCo | ndensi | ng Ten | np. | | | 数比 WW | | 功率 Power V) | 注油量 Oil Charge |
|-------------|--------------|--------------------|---------------------|-----------------------|-----------------|----------|----------|----------|-----------------|------|---------------------|--------|----------|------|------|-----------|----------|-----------|-------------------|----------------------|
| | | (Cm3) | | 110000 | | -20 C | -15 C | -10 C | - €7 | र्चे | £ | 5 | 7,2 C | 10 | 15 | -6.7 C | 7.2 C | -6.7 C | 7,2 C | |
| D144 | HAWQD30HHP | 3.0 | 1/8 | RSIR | S | 90 | 120 | 150 | 190 | 210 | 225 | 273 | 300 | 345 | 420 | 1.90 | 2.18 | 100 | 138 | 140 |
| DW | HAWQD35HHP | 3.5 | 1/7 | RSIR | S | 105 | 140 | 175 | 220 | 245 | 263 | 318 | 350 | 403 | 490 | 1.98 | 2.31 | 111 | 152 | 140 |
| DM | намQD43HнР | 4.3 | 1/6 | RSIR | S | 130 | 172 | 215 | 270 | 300 | 323 | 391 | 430 | 495 | 600 | 2.01 | 2.36 | 134 | 182 | 160 |
| | HAFQD52HHP | 4.9 | 1/6+ | RSIR | S | 145 | 196 | 245 | 310 | 343 | 368 | 446 | 490 | 563 | 686 | 2.01 | 2.37 | 154 | 207 | 180 |
| DF | HAFQD59HHP | 5.5 | 1/5 | RSIR | S | 165 | 220 | 275 | 345 | 385 | 413 | 500 | 550 | 633 | 770 | 2.00 | 2.35 | 173 | 234 | 180 |
| DF | HAFQD65HHR | 6.2 | 1/5+ | RSIR | S | 190 | 252 | 315 | 390 | 441 | 473 | 573 | 630 | 725 | 882 | 2.05 | 2.38 | 190 | 265 | 180 |
| | HAFQD75HHR | 7.2 | 1/4 | RSIR | S/F | 200 | 270 | 340 | 420 | 475 | 505 | 600 | 660 | 760 | 925 | 2.05 | 2.38 | 205 | 277 | 180 |
| | HALQD75HHR | 7.2 | 1/4 | RSIR | S/F | 205 | 276 | 345 | 430 | 483 | 518 | 628 | 690 | 795 | 965 | 2.10 | 2.51 | 205 | 275 | 220 |
| D. | HALQD91HHR | 8.8 | 1/4+ | RSIR | S/F | 250 | 332 | 415 | 530 | 580 | 623 | 747 | 830 | 955 | 1160 | 2.12 | 2.51 | 250 | 331 | 220 |
| DL | HALQD110HHM | 10.6 | 1/3+ | CSIR | F | 305 | 411 | 515 | 650 | 720 | 771 | 935 | 1028 | 1182 | 1439 | 2.12 | 2.52 | 307 | 408 | 220 |
| | HALQD120HHM | 11.6 | 3/8+ | CSIR | E | 385 | 516 | 645 | 730 | 900 | 960 | 1170 | 1290 | 1480 | 1170 | 2.10 | 2.50 | 348 | 516 | 220 |
| | HAQQD128HHM | 12.3 | 3/8+ | CSIR | F | 395 | 528 | 660 | 830 | 924 | 990 | 1200 | 1320 | 1518 | 1848 | 2.02 | 2.36 | 411 | 559 | 250 |
| DO | наQQD142Hнм | 13.6 | 1/2 | CSIR | F | 440 | 586 | 733 | 920 | 1026 | 1099 | 1333 | 1465 | 1685 | 1978 | 2.02 | 2.37 | 455 | 618 | 250 |
| DQ | HAQQD158HHM | 15.3 | 1/2+ | CSIR | F | 480 | 640 | 800 | 1008 | 1120 | 1200 | 1456 | 1600 | 1840 | 2160 | 2.02 | 2.37 | 499 | 675 | 250 |
| | *HAQQD168HHW | 16.3 | 5/8 | CSCR | F | 510 | 680 | 850 | 1070 | 1190 | 1270 | 1540 | 1700 | 1950 | 2290 | 2.10 | 2.50 | 510 | 680 | 250 |

R134a制冷压缩机技术参数 Technical Data of

QD Series R134a Refrigeration Compressor (208-230V/60Hz)

| 机型 Style | 쾓 등 Model | 气缸 容积 Displ. | 商业标款 Power HP | 电机类型 Motor Type | 冷却方式 Cooling | | Ca | pacity | (W)54 | | D ■ OFCor | ndensir | ng Ten | np. | | | t 比 ww | 输入 Input (V | 功 寒 Power M) | 注油量 Oil Charge |
|-------------|--------------|--------------------|---------------------|-----------------------|-----------------|----------|-----|----------|-------|------|--------------|---------|--------|------|------|-----------|-----------|-------------------|--------------------|----------------------|
| | | (Cm3) | Jan | туре | | -20 C | -15 | -10 C | -6.7 | 75 | £ | 50 | 72 | 10 | 臣 | −6.7 C | 72 | -6.7 C | 7,2 C | |
| DW | HBWQD30HHP | 3.0 | 1/7 | RSIR | S | 105 | 142 | 177 | 224 | 248 | 266 | 322 | 354 | 407 | 496 | 1.90 | 2.18 | 118 | 162 | 140 |
| DW | нвwQD35HнР | 3.5 | 1/6 | RSIR | S | 125 | 165 | 207 | 260 | 289 | 310 | 375 | 413 | 476 | 578 | 1.98 | 2.31 | 131 | 179 | 140 |
| | нвғQD43Ннр | 4.3 | 1/6+ | RSIR | S | 152 | 203 | 254 | 319 | 354 | 381 | 461 | 507 | 584 | 708 | 2.01 | 2.36 | 159 | 215 | 180 |
| DF | нвFQD52Hнр | 4.9 | 1/5 | RSIR | S | 173 | 231 | 289 | 366 | 405 | 434 | 526 | 578 | 664 | 809 | 2.01 | 2.37 | 182 | 244 | 180 |
| DF | нвгQD59Ннр | 5.5 | 1/5+ | RSIR | S | 195 | 260 | 325 | 407 | 454 | 487 | 590 | 649 | 747 | 909 | 2.01 | 2.35 | 204 | 276 | 180 |
| | HBFQD65HHP | 6.2 | 1/4 | RSIR | S | 210 | 285 | 360 | 450 | 505 | 540 | 650 | 720 | 830 | 980 | 2.01 | 2.35 | 224 | 306 | 180 |
| | HBLQD65HHR | 6.2 | 1/4 | CSIR | S | 225 | 297 | 372 | 460 | 520 | 558 | 676 | 743 | 856 | 1041 | 2.05 | 2.41 | 224 | 312 | 220 |
| | HBLQD75HHR | 7.2 | 1/4+ | CSIR | S/F | 245 | 326 | 407 | 507 | 570 | 611 | 741 | 814 | 938 | 1139 | 2.10 | 2.51 | 242 | 324 | 220 |
| DL | HBLQD91HHR | 8.8 | 1/3 | CSIR | S/F | 293 | 392 | 490 | 625 | 684 | 735 | 881 | 979 | 1127 | 1369 | 2.12 | 2.51 | 295 | 390 | 220 |
| | нвLQD110Ннм | 10.6 | 3/8+ | CSIR | F | 365 | 485 | 608 | 767 | 850 | 910 | 1103 | 1213 | 1395 | 1698 | 2.12 | 2.52 | 362 | 481 | 220 |
| | нвLQD120Ннм | 11.6 | 1/2 | CSIR | F | 420 | 586 | 670 | 838 | 920 | 1000 | 1330 | 1480 | 1630 | 2070 | 2.10 | 2.51 | 399 | 590 | 220 |
| | нвоQD128Ннм | 12.3 | 1/2+ | CSIR | F | 465 | 623 | 779 | 979 | 1090 | 1168 | 1416 | 1558 | 1791 | 2181 | 2.02 | 2.36 | 485 | 660 | 250 |
| DQ | нвоQD142Hнм | 13.6 | 5/8 | CSIR | F | 518 | 691 | 864 | 1086 | 1210 | 1297 | 1573 | 1729 | 1988 | 2334 | 2.02 | 2.37 | 537 | 729 | 250 |
| | *HBQQD158HHW | 15.3 | 5/8+ | CSCR | F | 570 | 760 | 950 | 1200 | 1330 | 1425 | 1730 | 1900 | 2180 | 2565 | 2.10 | 2.50 | 571 | 760 | 250 |

R134a制冷压缩机技术参数

Technical Data of

OD Series R134a Refrigeration Compressor (115-127V/60Hz)

| 机型 Style | 型 목 Model | Displ. | 商业标称 Power HP | 电机类型 Motor Type | 冷却方式 Cooling | | Ca | pacity | (W)54. | | ≎ 量 0FCo | ndensir | ng Ten | np. | | | x WW | Input | 功率 Power W) | 注油II Oil Charg |
|-------------|--------------|--------|---------------------|-----------------------|-----------------|----------|----------|----------|-----------|------|-------------|---------|----------|---------|---------|-----------|----------|-----------|-------------------|----------------------|
| | | (Cm3) | WIE- | (Abe | | -20 C | -15 C | -10 C | -8.7 C | -5°C | 0 | 5 | 7,2 C | 10 E | 15 C | -6.7 C | 7.2 C | -6.7 E | 7.2 | Of Italy |
| DW | HDWQD30HHY | 3.0 | 1/7 | CSIR | S | 105 | 143 | 178 | 225 | 248 | 266 | 322 | 354 | 407 | 496 | 1.90 | 2.18 | 118 | 162 | 140 |
| | HDFQD35HHY | 3.5 | 1/6 | CSIR | S | 125 | 165 | 207 | 260 | 289 | 310 | 375 | 413 | 476 | 578 | 1.98 | 2.31 | 131 | 179 | 180 |
| | HDFQD43HHY | 4.3 | 1/6+ | CSIR | S | 152 | 203 | 254 | 320 | 354 | 381 | 461 | 507 | 584 | 708 | 2.01 | 2.36 | 159 | 215 | 180 |
| DF | HDFQD52HHY | 4.9 | 1/5 | CSIR | S | 173 | 231 | 289 | 366 | 405 | 434 | 526 | 578 | 664 | 809 | 2.01 | 2.37 | 182 | 244 | 180 |
| | HDFQD59HHY | 5.5 | 1/5+ | CSIR | s | 195 | 260 | 325 | 407 | 454 | 487 | 590 | 649 | 747 | 909 | 2.00 | 2.35 | 204 | 276 | 180 |
| | HDFQD65HHY | 6.2 | 1/4 | CSIR | S | 210 | 285 | 360 | 450 | 505 | 540 | 650 | 720 | 830 | 980 | 2.01 | 2.35 | 224 | 306 | 180 |
| | HDLQD65HHM | 6.2 | 1/4 | CSIR | S | 225 | 297 | 372 | 460 | 520 | 558 | 676 | 743 | 856 | 1041 | 2.05 | 2.41 | 224 | 312 | 220 |
| DL | HDLQD75HHM | 7.2 | 1/4+ | CSIR | S/F | 245 | 326 | 408 | 508 | 570 | 611 | 741 | 814 | 938 | 1139 | 2.10 | 2.51 | 242 | 324 | 220 |
| DL | HDLQD91HHM | 8.8 | 1/3 | CSIR | S/F | 293 | 392 | 490 | 625 | 684 | 735 | 881 | 979 | 1127 | 1369 | 2.12 | 2.51 | 295 | 390 | 220 |
| | HDLQD110HHM | 10.6 | 3/8+ | CSIR | .F | 365 | 485 | 608 | 767 | 850 | 910 | 1103 | 1213 | 1395 | 1698 | 2.12 | 2.52 | 362 | 481 | 220 |
| | HDQQD128HHM | 12.3 | 1/2+ | CSIR | F | 465 | 623 | 779 | 980 | 1090 | 1168 | 1416 | 1558 | 1791 | 2181 | 2.02 | 2.36 | 485 | 660 | 250 |
| DQ | *HDQQD142HHW | 13.6 | 5/8 | CSCR | F | 518 | 691 | 864 | 1086 | 1210 | 1297 | 1573 | 1729 | 1988 | 2334 | 2.02 | 2.37 | 537 | 729 | 250 |
| | *HDQQD158HHW | 15.3 | 5/8+ | CSCR | F | 570 | 760 | 950 | 1200 | 1330 | 1425 | 1730 | 1900 | 2180 | 2565 | 2.10 | 2.50 | 571 | 760 | 250 |

以上规格参数满足LST启动方式,如需HST,请联系本公司订制。 The above specifications are for LST starting torque, if you need HST, contact with us please.



低背压商用系列制冷压缩机

LBP Commercial Series Compressor

R134a制冷压缩机技术参数

Technical Data of

QD系列 LBP R134a

| QD S | Series R134a | Refri | geratio | n Com | pressor | (220-24 | 40V/50 | Hz) | | | | | _ | |
|-------------|--------------|--------------------|---------------------|-----------------------|-----------------|----------|-------------|-----------------|------------|----------|----------|------------------|----------------------------|----------------------|
| 机型 Style | 型 특 Model | 气缸 容积 Displ. | 商业标称 Power HP | 电机类型 Motor Type | 冷却方式 Cooling | Сарас | olty(W)54.4 | 制冷』 4°C/130F | | ng Temp. | | 龍 效 比 COP W/W | 輸入功率 Input Power (W) | 注油量 Oil Charge |
| | | (Cm3) | | 10000 | | -35 C | -30 | -25 C | -23.3 C | -20 C | -15 C | -23.3 C | -23.3 C | |
| | LAWQD25HHP | 2.5 | 1/12 | RSIR | S | 32 | 45 | 58 | 65 | 85 | 105 | 0.85 | 76 | 140 |
| DW | LAWQD30HHP | 3.0 | 1/10 | RSIR | S | 38 | 53 | 68 | 76 | 98 | 120 | 1.00 | 76 | 140 |
| | LAWQD35HHP | 3.5 | 1/10+ | RSIR | S | 45 | 60 | 79 | 88 | 115 | 140 | 1.00 | 88 | 140 |
| DΜ | LAMQD43HHP | 4.3 | 1/7 | RSIR | S | 57 | 80 | 103 | 115 | 150 | 185 | 1.10 | 105 | 160 |
| DIVI | LAMQD52HHP | 4.9 | 1/7 | RSIR | S | 66 | 90 | 116 | 130 | 170 | 208 | 1.18 | 110 | 160 |
| | LAFQD59HHP | 5.5 | 1/6 | RSIR | S | 75 | 105 | 135 | 150 | 195 | 240 | 1.30 | 115 | 180 |
| DF | LAFQD65HHP | 6.2 | 1/6+ | RSIR | S | 85 | 118 | 150 | 168 | 218 | 268 | 1.30 | 129 | 180 |
| | LAFQD75HHP | 6.8 | 1/5 | RSIR | S | 92 | 130 | 167 | 185 | 240 | 312 | 1.30 | 142 | 180 |
| | LAFQD91HHP | 8.3 | 1/5+ | RSIR | S/F | 105 | 146 | 190 | 210 | 270 | 335 | 1.30 | 162 | 180 |
| | LALQD75HHR | 7.2 | 1/5+ | RSIR | S/F | 100 | 140 | 160 | 200 | 260 | 320 | 1.35 | 148 | 220 |
| | LALQD75Hgr | 7.6 | 1/5+ | RSIR | S/F | 105 | 147 | 190 | 220 | 273 | 337 | 1.36 | 162 | 220 |
| DL | LALQD91HHR | 8.8 | 1/5+ | RSIR | S/F | 115 | 160 | 207 | 245 | 300 | 368 | 1.37 | 179 | 220 |
| DE | LALQD91Hgr | 9.3 | 1/4- | RSIR | S/F | 127 | 176 | 228 | 270 | 330 | 405 | 1.41 | 191 | 220 |
| | LALQD110HHR | 10.0 | 1/4 | RSIR | F | 136 | 190 | 245 | 300 | 375 | 460 | 1.38 | 217 | 220 |
| | LALQD110HGR | 11.1 | 1/4+ | RSIR | F | 150 | 210 | 270 | 330 | 410 | 510 | 1.42 | 232 | 220 |
| | LAQQD128HHR | 12.3 | 3/8 | RSIR | F | 180 | 252 | 324 | 360 | 468 | 576 | 1.31 | 275 | 250 |
| DQ | LAQQD142HHM | 13.6 | 3/8+ | CSIR | F | 195 | 273 | 351 | 390 | 507 | 624 | 1.30 | 300 | 250 |
| 24 | LAQQD158HHM | 15.3 | 3/8+ | CSIR | F | 215 | 300 | 387 | 430 | 560 | 690 | 1.30 | 331 | 250 |
| | LAQQD168HHM | 16.3 | 1 /2 | CSIR | F | 230 | 322 | 415 | 460 | 598 | 736 | 1.30 | 354 | 250 |

R134a制冷压缩机技术参数

Technical Data of QD Series R134a Refrigeration Compressor (208-230V/60Hz)

| 机型 Style | 쿄 롱 Model | 气缸 容积 Displ | 商业标称 Power HP | 电机类型 Motor Type | 冷却方式 Cooling | Capac | olty(W)542 | 侧冷! 4℃/130下 | l Condensir | ng Temp. | | 能 效 比 COP W/W | 输入功率 Input Power (W) | 注油量 Oil Charge |
|-------------|--------------|-------------------|---------------------|-----------------------|-----------------|----------|------------|----------------|----------------|--------------|----------|------------------|----------------------------|----------------------|
| | | (Cm3) | | | | -35 C | -30 C | -25 C | -23.3 C | - <u>2</u> 0 | -15 C | -23.3 C | -23.3 C | |
| | LBWQD25HHP | 2.5 | 1/8 | RSIR | s | 38 | 53 | 68 | 76 | 99 | 122 | 0.80 | 95 | 140 |
| DW | LBWQD30HHP | 3.0 | 1/8 | RSIR | s | 45 | 63 | 80 | 90 | 115 | 145 | 0.90 | 100 | 140 |
| | LBWQD35HHP | 3.5 | 1/7 | RSIR | S | 51 | 72 | 93 | 103 | 133 | 165 | 1.00 | 103 | 140 |
| | LBFQD43HHP | 4.3 | 1/6 | RSIR | S | 68 | 95 | 122 | 136 | 177 | 220 | 1.05 | 130 | 180 |
| DF | LBFQD52HHP | 4.9 | 1/5 | RSIR | S | 80 | 112 | 145 | 160 | 210 | 255 | 1.10 | 145 | 180 |
| Di | LBFQD59HHP | 5.5 | 1/5 | RSIR | S | 93 | 130 | 168 | 186 | 240 | 300 | 1.20 | 155 | 180 |
| | LBFQD65HHP | 6.2 | 1/5+ | RSIR | S | 105 | 145 | 188 | 208 | 270 | 330 | 1.20 | 173 | 180 |
| | LBLQD65HHM | 6.2 | 1/4 | CSIR | S | 108 | 148 | 190 | 210 | 230 | 283 | 1.32 | 165 | 220 |
| | LBLQD75HHM | 7.2 | 1/4 | CSIR | S/F | 100 | 139 | 207 | 230 | 257 | 316 | 1.35 | 170 | 220 |
| DL | LBLQD91HHM | 8.8 | 1/4 | CSIR | S/F | 124 | 173 | 224 | 270 | 322 | 398 | 1.37 | 197 | 220 |
| | LBLQD110HHM | 10.6 | 1/3 | CSIR | F | 160 | 224 | 289 | 348 | 443 | 543 | 1.41 | 238 | 220 |
| | LBLQD120HHM | 11.6 | 3/8 | CSIR | F | 195 | 273 | 350 | 390 | 507 | 624 | 1.30 | 300 | 220 |
| | LBQQD128HHM | 12.3 | 3/8+ | CSIR | F | 177 | 248 | 319 | 389 | 484 | 602 | 1.31 | 274 | 250 |
| DO | LBQQD142HHM | 13.6 | 1/2 | CSIR | F | 212 | 297 | 382 | 425 | 552 | 680 | 1.30 | 325 | 250 |
| 50 | LBQQD158HHM | 15.3 | 1/2 | CSIR | F | 252 | 353 | 455 | 505 | 656 | 808 | 1.30 | 388 | 250 |
| | *LBQQD168HHW | 16.3 | 1 /2 | CSCR | F | 275 | 380 | 495 | 550 | 715 | 880 | 1.35 | 407 | 250 |

R134a制冷压缩机技术参数

Technical Data of

QD Series R134a Refrigeration Compressor (115-127V/60Hz)

| 机 Sty | 90.1 | 텔 뮴 Model | 与紅 容积 Displ. | 商业标称 Power HP | 电机类型 Motor Type | 冷却方式 Cooling | Capa | city(W)54. | 制冷』 4℃/130下 | Condensir | ng Temp. | | 龍 效 比 COP W/W | 输入功率 Input Power (W) | 注油量 Oil Charge |
|----------|------|--------------|--------------------|---------------------|-----------------------|-----------------|----------|------------|----------------|-----------|----------|-----|------------------|----------------------------|----------------------|
| | | | (Cm3) | | 13823 | | -35 C | -30 C | -25 C | -23.3 | -20 C | -15 | -23.3 C | -23.3 C | 1000 |
| DV | A/ | LDWQD25HHP | 2.5 | 1/8 | RSIR | S | 38 | 53 | 68 | 77 | 100 | 125 | 0.86 | 90 | 140 |
| DV | " | LDWQD30HHP | 3.0 | 1/8 | RSIR | S | 45 | 63 | 80 | 90 | 115 | 145 | 0.95 | 95 | 140 |
| | | LDFQD35HHP | 3.5 | 1/7 | RSIR | S | 53 | 75 | 95 | 105 | 135 | 170 | 1.06 | 99 | 180 |
| | | LDFQD43HHP | 4.3 | 1/6 | RSIR | S | 70 | 97 | 123 | 138 | 180 | 225 | 1.12 | 123 | 180 |
| DI DI | FΓ | LDFQD52HHP | 4.9 | 1/5 | RSIR | S | 80 | 112 | 145 | 160 | 210 | 255 | 1.15 | 139 | 180 |
| | | LDFQD59HHP | 5.5 | 1/5 | RSIR | S | 94 | 130 | 170 | 188 | 243 | 305 | 1.27 | 148 | 180 |
| DI | | LDFQD65HHP | 6.2 | 1/5+ | RSIR | S | 105 | 146 | 190 | 210 | 272 | 333 | 1.26 | 167 | 180 |
| | | LDLQD65HHM | 6.2 | 1/4 | CSIR | S | 110 | 150 | 193 | 212 | 275 | 335 | 1.32 | 165 | 220 |
| | | LDLQD75HHM | 7.2 | 1/4 | CSIR | S/F | 80 | 112 | 207 | 230 | 209 | 260 | 1.35 | 170 | 220 |
| DI | L | LDLQD91HHM | 8.8 | 1/4 | CSIR | S/F | 104 | 146 | 188 | 270 | 272 | 334 | 1.37 | 197 | 220 |
| | | LDLQD110HHM | 10.6 | 1/3 | CSIR | F | 189 | 265 | 341 | 348 | 522 | 641 | 1.41 | 238 | 220 |
| | | LDLQD120HHM | 11.6 | 3/8 | CSIR | F | 195 | 273 | 350 | 390 | 507 | 624 | 1.30 | 300 | 220 |
| | | LDQQD128HHM | 12.3 | 3/8+ | CSIR | F | 230 | 322 | 413 | 389 | 598 | 736 | 1.31 | 354 | 250 |
| DO | оΓ | *LDQQD142HHW | 13.6 | 1/2 | CSCR | F | 209 | 292 | 376 | 425 | 571 | 710 | 1.35 | 340 | 250 |
| | ` L | *LDQQD158HHW | 15.3 | 1/2 | CSCR | F | 252 | 353 | 455 | 505 | 656 | 808 | 1.35 | 374 | 250 |
| 1 | | *LDQQD168HHW | 16.3 | 1 /2+ | CSCR | F | 275 | 380 | 495 | 550 | 715 | 880 | 1.35 | 407 | 250 |



低中背压商用系列制冷压缩机

L/MBP Commercial Series Compressor

QD系列 L/MBP R134a

R134a制冷压缩机技术参数 Technical Data of

QD Series R134a Refrigeration Compressor (220-240V/50Hz ~ 60Hz)

| 机型 Style | 로 목 Model | 气缸 容积 Displ. | Power | 电机类型 Motor | 冷却方式 Cooling | 频率 | | Ca | pacity | (W)54. | 制) 4°C/13 | | ndensli | ng Ter | np. | | | x 比 WW | 輸入 Input (V | 功率 Power N) | 注油 Oil Charc |
|-------------|--------------|--------------------|-------|---------------|-----------------|----|----------|-----|----------|------------|--------------|----------|----------|-----------|------|------|------------|-----------|-------------------|-------------------|--------------------|
| | | (Cm3) | HP | Type | | | -35 C | -30 | -25 C | -23.3 C | -20 T | -15 C | -10 C | -6.7 E | -5°C | 5 | -23.3 C | -6.7 C | -23.3 C | -6.7 C | Criary |
| | ·····ODOELIU | 2.5 | 1/10 | RSIR | s | 50 | 27 | 38 | 50 | 55 | 70 | 88 | 108 | 138 | 150 | 170 | 0.85 | 1.60 | 65 | 86 | 140 |
| | MFWQD25HHP | 2.5 | 1/10 | Roik | | 60 | 32 | 44 | 58 | 64 | 83 | 103 | 127 | 160 | 176 | 200 | 0.85 | 1.60 | 75 | 100 | 140 |
| DW | | 3.0 | 1/10 | RSIR | s | 50 | 33 | 45 | 59 | 65 | 85 | 105 | 130 | 165 | 180 | 205 | 0.85 | 1.60 | 76 | 103 | 140 |
| | MFWQD30HHP | 3.0 | 1/10 | Kon | | 60 | 39 | 53 | 70 | 77 | 100 | 124 | 153 | 195 | 212 | 242 | 0.85 | 1.70 | 90 | 115 | 140 |
| | | 2.5 | 1/8 | RSIR | s | 50 | 38 | 53 | 68 | 76 | 99 | 122 | 175 | 220 | 240 | 275 | 0.90 | 1.98 | 84 | 111 | 140 |
| | MFWQD35HHP | 3.5 | 1/8 | Roik | | 60 | 45 | 63 | 80 | 90 | 117 | 144 | 207 | 260 | 283 | 325 | 0.90 | 1.98 | 100 | 131 | 140 |
| | OD 401 b | | 410 | RSIR | s | 50 | 47 | 65 | 83 | 93 | 121 | 149 | 215 | 270 | 296 | 335 | 0.95 | 2.01 | 98 | 134 | 180 |
| | MFFQD43HHP | 4.3 | 1/6 | RSIR | | 60 | 55 | 77 | 98 | 110 | 143 | 176 | 254 | 319 | 349 | 395 | 0.95 | 2.01 | 116 | 159 | 180 |
| | | | 410. | DOID | s | 50 | 56 | 78 | 101 | 112 | 145 | 179 | 245 | 310 | 340 | 368 | 1.00 | 2.01 | 112 | 154 | 180 |
| DF | MFFQD52HHP | 4.9 | 1/6+ | RSIR | 5 | 60 | 66 | 92 | 119 | 132 | 171 | 211 | 289 | 366 | 401 | 434 | 1.00 | 2.01 | 132 | 182 | 180 |
| IJΓ | | | | DOID | | 50 | 67 | 93 | 120 | 133 | 173 | 213 | 275 | 345 | 380 | 431 | 1.10 | 2.00 | 121 | 173 | 180 |
| | MFFQD59HHP | 5.5 | 1/5 | RSIR | S | 60 | 79 | 110 | 142 | 157 | 204 | 251 | 325 | 407 | 448 | 509 | 1.10 | 2.00 | 143 | 204 | 180 |
| | | | | | | 50 | 80 | 112 | 145 | 160 | 208 | 256 | 312 | 390 | 430 | 488 | 1.15 | 2.05 | 139 | 190 | 180 |
| | MFFQD65HHP | 6.2 | 1/4 | RSIR | S | 60 | 92 | 130 | 168 | 185 | 240 | 296 | 360 | 450 | 498 | 565 | 1.10 | 2.00 | 168 | 225 | 180 |
| | | | | | 0.5 | 50 | 93 | 130 | 168 | 185 | 240 | 300 | 345 | 430 | 475 | 538 | 1.35 | 2.10 | 137 | 205 | 220 |
| | MFLQD75HHM | 7.2 | 1/4+ | CSIR | S/F | 60 | 110 | 153 | 198 | 218 | 283 | 354 | 407 | 507 | 561 | 635 | 1.35 | 2.10 | 162 | 242 | 220 |
| | | | | | 0.5 | 50 | 115 | 158 | 203 | 225 | 293 | 360 | 440 | 550 | 605 | 688 | 1.37 | 2.12 | 164 | 259 | 220 |
| DL | MFLQD91HHM | 8.8 | 1/3 | CSIR | S/F | 60 | 136 | 186 | 240 | 266 | 346 | 425 | 519 | 649 | 714 | 812 | 1.37 | 2.12 | 194 | 306 | 220 |
| DL | | | | | _ | 50 | 140 | 195 | 250 | 280 | 365 | 450 | 520 | 650 | 720 | 810 | 1.41 | 2.12 | 199 | 307 | 220 |
| | MFLQD110HHM | 10.6 | 3/8 | CSIR | F | 60 | 165 | 230 | 295 | 330 | 431 | 531 | 614 | 767 | 850 | 956 | 1.41 | 2.12 | 234 | 362 | 220 |
| | | | | | _ | 50 | 160 | 225 | 288 | 320 | 416 | 510 | 576 | 720 | 790 | 900 | 1.30 | 2.02 | 246 | 356 | 220 |
| | MFLQD120HHM | 11.6 | 1/2 | CSIR | F | 60 | 188 | 265 | 340 | 378 | 490 | 605 | 680 | 850 | 935 | 1060 | 1.39 | 2.11 | 272 | 403 | 220 |
| | | | | | | 50 | 175 | 245 | 315 | 350 | 455 | 560 | 615 | 770 | 845 | 960 | 1.30 | 2.02 | 271 | 381 | 250 |
| | мFQQD128Hнм | 12.3 | 1/2 | CSIR | F | 60 | 207 | 289 | 372 | 413 | 537 | 661 | 726 | 910 | 997 | 1133 | 1.30 | 2.02 | 320 | 450 | 250 |
| | | | | | | 50 | 190 | 265 | 340 | 380 | 495 | 605 | 668 | 835 | 920 | 1045 | 1.31 | 2.02 | 290 | 413 | 250 |
| DQ | MFQQD142HHM | 13.6 | 1/2+ | CSIR | F | 60 | 224 | 313 | 401 | 448 | 584 | 714 | 788 | 985 | 1086 | 1233 | 1.31 | 2.02 | 342 | 488 | 250 |
| | | | | | | 50 | 210 | 295 | 380 | 420 | 545 | 670 | 740 | 925 | 1015 | 1155 | 1.35 | 2.10 | 323 | 440 | 250 |
| | мFQQD158Hнw | 15.3 | 5/8 | CSCR | F | 60 | 250 | 350 | 450 | 500 | 650 | 800 | 888 | 1110 | 1215 | 1385 | 1.35 | 2.10 | 370 | 528 | 250 |

中高背压商用系列制冷压缩机

M/HBP Commercial Series Compressor

QD系列 M/HBP R134a

R134a制冷压缩机技术参数 Technical Data of

QD Series R134a Refrigeration Compressor (220-240V/50Hz ~ 60Hz)

| 机型 Style | 型 号 Model | Bispl. | Power | 电机类型 Motor Type | 冷却方式 Cooling | 频率 | | Ca | pacity | (W)54. | 制) 4℃/13 | | ndensi | ng Ter | np. | | | 数比 W/W | 输入 Input () | 功率 Power W) | 注油量 Oil Charge |
|-------------|---------------|--------|-------|-----------------------|-----------------|----|----------|----------|----------|-----------|-------------|------|--------|--------|------|---------|------|-----------|-------------------|-------------------|----------------------|
| | 200 | (Cm3) | 100 | 1,700 | | | -20 C | -15 C | -10 C | -6.7 ℃ | -6 C | £ | 5 | 7,2 | 12 | 15 C | -6.7 | 72 | -6.7 ℃ | 7.2 | |
| | | | | | | 50 | 71 | 63 | 108 | 138 | 150 | 171 | 196 | 216 | 240 | 290 | 1.60 | 1.80 | 86 | 120 | 140 |
| | HFWQD25HHP | 2.5 | 1/12 | RSIR | S | 60 | 83 | 88 | 128 | 163 | 176 | 202 | 231 | 256 | 280 | 345 | 1.70 | 1.90 | 96 | 135 | 140 |
| | | 20 | | noin | | 50 | 85 | 105 | 130 | 165 | 180 | 205 | 235 | 260 | 288 | 350 | 1.60 | 1.80 | 103 | 145 | 140 |
| DW | нғwQD30Ннр | 3.0 | 1/10 | RSIR | S | 60 | 100 | 124 | 153 | 195 | 212 | 242 | 277 | 307 | 340 | 413 | 1.70 | 1.90 | 115 | 161 | 140 |
| | ODSELL | 2 = | | DOID | , | 50 | 99 | 122 | 175 | 220 | 240 | 275 | 315 | 350 | 385 | 473 | 1.98 | 2.31 | 111 | 152 | 140 |
| | нғwQD35Hнр | 3.5 | 1/8 | RSIR | S | 60 | 117 | 144 | 207 | 260 | 283 | 325 | 372 | 413 | 454 | 558 | 1.98 | 2.31 | 131 | 179 | 140 |
| | UEEOD 431 lub | 4.3 | | DÉID | | 50 | 121 | 149 | 215 | 270 | 296 | 335 | 387 | 430 | 473 | 639 | 2.01 | 2.36 | 134 | 182 | 180 |
| | HFFQD43HHP | 4.3 | 1/6 | RSIR | S | 60 | 143 | 176 | 254 | 319 | 349 | 395 | 457 | 507 | 558 | 754 | 2.01 | 2.36 | 159 | 215 | 180 |
| DF | UEEODES! IUD | 40 | 40. | RSIR | s | 50 | 145 | 179 | 245 | 310 | 340 | 368 | 440 | 490 | 539 | 661 | 2.01 | 2.37 | 154 | 207 | 180 |
| БЕ | HFFQD52HHP | 4.9 | 1/6+ | KSIK | 3 | 60 | 171 | 211 | 289 | 366 | 401 | 434 | 519 | 578 | 636 | 780 | 2.01 | 2.37 | 182 | 244 | 180 |
| | UEFODEOUUD | 5.5 | 4/5 | RSIR | s | 50 | 173 | 213 | 275 | 345 | 380 | 431 | 495 | 550 | 605 | 743 | 2.00 | 2.35 | 173 | 234 | 180 |
| | HFFQD59HHP | 5.5 | 1/5 | KOIK | 3 | 60 | 204 | 251 | 325 | 407 | 448 | 509 | 584 | 649 | 714 | 877 | 2.00 | 2.35 | 204 | 276 | 180 |
| | UE ODSELLIN | 6.0 | 414 | CSIR | s | 50 | 208 | 256 | 312 | 390 | 430 | 488 | 568 | 630 | 695 | 850 | 2.05 | 2.41 | 190 | 261 | 180 |
| | HFLQD65HHM | 6.2 | 1/4 | OSIIC | 3 | 60 | 240 | 296 | 360 | 450 | 498 | 565 | 656 | 728 | 805 | 983 | 2.00 | 2.36 | 225 | 308 | 180 |
| | ODZELIUM | 7.0 | 414. | CSIR | S/F | 50 | 240 | 300 | 345 | 430 | 475 | 538 | 620 | 690 | 760 | 930 | 2.10 | 2.50 | 205 | 276 | 220 |
| DL | нгLQD75Ннм | 7.2 | 1/4+ | COIR | 3/1 | 60 | 283 | 354 | 407 | 507 | 561 | 635 | 732 | 814 | 897 | 1097 | 2.10 | 2.50 | 242 | 326 | 220 |
| <u> </u> | OD041 h.m. | | 4.50 | CSIR | S/F | 50 | 293 | 360 | 440 | 550 | 605 | 688 | 765 | 850 | 935 | 1150 | 2.12 | 2.51 | 259 | 339 | 220 |
| | HFLQD91HHM | 8.8 | 1/3 | CSIR | 3/F | 60 | 346 | 425 | 519 | 649 | 714 | 812 | 903 | 1000 | 1103 | 1357 | 2.12 | 2.51 | 306 | 400 | 220 |
| | OD44011 | | | CSIR | F | 50 | 365 | 450 | 520 | 650 | 720 | 810 | 945 | 1050 | 1155 | 1420 | 2.12 | 2.50 | 307 | 420 | 220 |
| | HFLQD110HHM | 10.6 | 3/8 | CSIR | r | 60 | 431 | 531 | 614 | 767 | 850 | 956 | 1115 | 1239 | 1363 | 1676 | 2.12 | 2.50 | 362 | 496 | 220 |
| | UEO DAGO UE | 46.5 | 4.5 | CSIR | F | 50 | 455 | 560 | 615 | 770 | 845 | 960 | 1090 | 1215 | 1335 | 1640 | 2.02 | 2.36 | 381 | 515 | 250 |
| DQ | нгqQD128Ннм | 12.3 | 1 /2 | JOIN | | 60 | 537 | 661 | 726 | 910 | 997 | 1133 | 1286 | 1435 | 1575 | 1935 | 2.02 | 2.36 | 450 | 608 | 250 |
| | | 45- | 410. | CSIR | F | 50 | 495 | 605 | 668 | 835 | 920 | 1045 | 1188 | 1320 | 1450 | 1780 | 2.02 | 2.37 | 413 | 557 | 250 |
| | нғqQD142Hнм | 13.6 | 1/2+ | COIR | F | 60 | 584 | 714 | 788 | 985 | 1086 | 1233 | 1402 | 1560 | 1711 | 2100 | 2.02 | 2.37 | 488 | 657 | 250 |

低中高背压商用系列制冷压缩机

L/M/HBP Commercial Series Compressor

R600a制冷压缩机技术参数

Technical Data of

QD Series R600a Refrigeration Compressor (220-240V/50Hz)

QD/DM/DF/DW系列 L/M/HBP R600a

| 机型 Style | 型 등 Model | 气缸 容积 Displ | 商业标称 Power HP | 电机类型 Motor Type | 冷却方式 Cooling | | | Ca | pacity | /(W)E | | 制 X | | onde | nsing |) Ter | np. | | | (CC | 效) PW/ | 七 W | | 入 功 ut Pov (W) | ver | 注油量 Oil Charge |
|-------------|--------------|-------------------|---------------------|-----------------------|-----------------|----------|----------|----------|--------|----------|-----|-----|-----------|------|-------|-------|----------|------|---------|-------|-----------|--------|-------|----------------------|-----|----------------------|
| - | | (Cm3) | Inle | 1900 | | -35 C | -30 C | -25 € | -23.3 | -20 C | -15 | -10 | -6.7 C | 판 | 8 | 5 | 7,2 C | 19 | 15 C | -23.3 | -6.7 C | 72 | -23.3 | -6.7 E | 7,2 | |
| | TAWQD30YHP | 3.0 | 1/12 | RSIR | S | 20 | 30 | 40 | 46 | 57 | 70 | 93 | 108 | 115 | 145 | 170 | 190 | 212 | 258 | 1.15 | 1.70 | 2.80 | 40 | 64 | 68 | 140 |
| DIA | TAWQD35YHP | 3.5 | 1/12 | RSIR | S | 25 | 35 | 48 | 56 | 68 | 85 | 112 | 130 | 138 | 175 | 206 | 230 | 255 | 310 | 1.15 | 1.70 | 2.80 | 48 | 76 | 82 | 140 |
| DW | TAWQD43YHP | 4.3 | 1/10 | RSIR | S | 30 | 45 | 60 | 70 | 85 | 105 | 140 | 160 | 170 | 215 | 255 | 285 | 315 | 385 | 1.15 | 1.70 | 2.80 | 61 | 94 | 102 | 140 |
| | TAWQD52YHP | 5.2 | 1/10 | RSIR | S | 35 | 50 | 70 | 80 | 95 | 120 | 165 | 185 | 195 | 245 | 290 | 325 | 360 | 440 | 1.20 | 1.70 | 2.80 | 67 | 108 | 116 | 140 |
| Divi | тамDM65Yнр | 6.5 | 1/7 | RSIR | S | 50 | 70 | 95 | 108 | 130 | 160 | 215 | 245 | 260 | 320 | 390 | 430 | 475 | 580 | 1.30 | 1.75 | 2.85 | 83 | 140 | 151 | 160 |
| | TAFDF75YHP | 7.5 | 1/6 | RSIR | S | 55 | 80 | 105 | 122 | 145 | 185 | 250 | 280 | 300 | 370 | 445 | 495 | 545 | 670 | 1.30 | 1.75 | 2.85 | 94 | 160 | 173 | 180 |
| | TAFDF85YHP | 8.5 | 1/5 | RSIR | S | 60 | 90 | 120 | 135 | 165 | 205 | 275 | 315 | 330 | 410 | 495 | 550 | 605 | 740 | 1.35 | 1.85 | 2.90 | 100 | 170 | 190 | 180 |
| DF | TAFDF91YHP | 9.1 | 1/5 | RSIR | s | 65 | 95 | 125 | 143 | 170 | 215 | 290 | 330 | 350 | 435 | 520 | 580 | 640 | 780 | 1.35 | 1.85 | 2.90 | 106 | 178 | 200 | 180 |
| | TAFDF103YHP | 10.3 | 1/5+ | RSIR | S/F | 70 | 105 | 140 | 160 | 195 | 240 | 335 | 380 | 400 | 500 | 600 | 670 | 740 | 900 | 1.40 | 2.00 | 3.00 | 114 | 190 | 223 | 180 |
| | TAFDF110YHP | 11.1 | 1/5+ | RSIR | S/F | 75 | 110 | 150 | 170 | 205 | 255 | | | 420 | 525 | 630 | 700 | 770 | 945 | 1.40 | 2.00 | 3.00 | 121 | 200 | 233 | 180 |
| | TALQD118YHP | 11.8 | 1/5+ | RSIR | F | 80 | 115 | 160 | 180 | 215 | 270 | 375 | 420 | 440 | 550 | 660 | 735 | 810 | 985 | 1.43 | 2.05 | 3.05 | 126 | 205 | 241 | 220 |
| DL | TALQD128YHP | 12.8 | 1/4 | RSIR | F | 85 | 125 | 165 | 190 | 230 | 285 | 390 | 425 | 470 | 585 | 700 | 780 | 858 | 1050 | 1.43 | 2.05 | 3.05 | 133 | 207 | 256 | 220 |
| | TAQQD142YHP | 14.2 | 1/4+ | RSIR | F | 105 | 150 | 200 | 230 | 275 | 345 | 470 | 535 | 565 | 705 | 845 | 940 | 1030 | 1270 | 1.40 | 1.95 | 2.95 | 164 | 274 | 319 | 250 |
| DQ | TAQQD158YHP | 15.8 | 1/3 | RSIR | F | 115 | 165 | 225 | 255 | 310 | 385 | 525 | 590 | 630 | 790 | 945 | 1050 | 1155 | 1420 | 1.40 | 1.95 | 2.95 | 182 | 303 | 356 | 250 |

R600a制冷压缩机技术参数

Technical Data of

QD Series R600a Refrigeration Compressor (208-230V/60Hz)

| 机型 Style | 및 등 Model | 气缸 春职 Displ. | 商业标歌 Power HP | 电机类型 Motor Type | 冷却方式 Cooling | | | Ca | pacity | r(W)5 | | 制 X 7130 | | onde | nsing | Ten | np)i | | Ī | CO | 效 I | ± w | | 人 功 It Pov (W) | | 注油量 Oil Charge |
|-------------|--------------|--------------------|---------------------|-----------------------|-----------------|----------|----------|----------|--------|-------|----------|-------------|-----------|------|-------|--------|------|------|------|------------|------------|----------|------------|----------------------|-----|----------------------|
| | | (Cm3) | 111 | 1700 | | -35 C | -30 C | -25 T | -23.3 | -20 | -15 C | -10 C | -6.7 C | ₹ | 9 | 5 C | 72 | f6 | 15 | -23.3 C | -€7 | 7,2 C | -23.3 C | -6.7 C | 72 | |
| | твwQD30Yнр | 3.0 | 1/12 | RSIR | S | 25 | 35 | 50 | 58 | 70 | 85 | 115 | 130 | 140 | 170 | 205 | 230 | 255 | 345 | 1.15 | 1.70 | 2.80 | 50 | 78 | 82 | 140 |
| DW | твwQD35YнP | 3.5 | 1/12 | RSIR | S | 30 | 40 | 60 | 66 | 80 | 100 | 135 | 155 | 160 | 200 | 240 | 265 | 295 | 400 | 1.15 | 1.70 | 2.80 | 57 | 91 | 95 | 140 |
| DVV | TBWQD43YHP | 4.3 | 1/10 | RSIR | S | 35 | 52 | 72 | 82 | 98 | 123 | 168 | 188 | 197 | 246 | 295 | 330 | 365 | 493 | 1.15 | 1.70 | 2.80 | 71 | 111 | 118 | 140 |
| | TBWQD52YHP | 5.2 | 1/8 | RSIR | S | 42 | 60 | 81 | 92 | 110 | 138 | 186 | 210 | 225 | 280 | 335 | 370 | 412 | 560 | 1.18 | 1.71 | 2.82 | 78 | 123 | 132 | 140 |
| DM | твмDM65Yнр | 6.5 | 1/6 | RSIR | S | 55 | 80 | 110 | 126 | 150 | 190 | 246 | 285 | 300 | 375 | 450 | 500 | 550 | 750 | 1.31 | 1.76 | 2.86 | 96 | 162 | 175 | 160 |
| | TBFDF75YHP | 7.5 | 1/6 | RSIR | S | 60 | 90 | 122 | 140 | 170 | 212 | 285 | 325 | 345 | 430 | 520 | 580 | 640 | 870 | 1.32 | 1.77 | 2.87 | 106 | 184 | 202 | 180 |
| DF | TBFDF85YHP | 8.5 | 1/5 | RSIR | S | 70 | 100 | 140 | 158 | 187 | 235 | 320 | 365 | 383 | 480 | 580 | 645 | 710 | 970 | 1.36 | 1.85 | 2.90 | 116 | 197 | 223 | 180 |
| | TBFDF91YHP | 9.1 | 1/5 | RSIR | S | 73 | 107 | 148 | 165 | 200 | 250 | 335 | 385 | 405 | 510 | 610 | 680 | 750 | 1020 | 1.37 | 1.86 | 2.91 | 121 | 207 | 234 | 180 |
| | TBLQD103YHP | 10.3 | 1/5+ | RSIR | S/F | 80 | 120 | 160 | 185 | 225 | 280 | 390 | 445 | 470 | 585 | 700 | 780 | 860 | 1170 | 1.41 | 2.00 | 3.03 | 131 | 223 | 260 | 220 |
| DL | TBLQD110YHP | 11.1 | 1/5+ | RSIR | S/F | 85 | 125 | 170 | 195 | 235 | 290 | 400 | 460 | 485 | 610 | 730 | 810 | 890 | 1220 | 1.42 | 2.00 | 3.03 | 137 | 230 | 267 | 220 |
| DL | TBLQD118YHY | 11.8 | 1/4 | CSIR | F | 90 | 130 | 180 | 205 | 245 | 310 | 425 | 480 | 510 | 640 | 765 | 850 | 940 | 1280 | 1.43 | 2.05 | 3.05 | 143 | 234 | 279 | 220 |
| | TBLQD128YHY | 12.8 | 1/4 | CSIR | F | 100 | 140 | 195 | 220 | 265 | 330 | 450 | 520 | 545 | 680 | 820 | 900 | 1000 | 1350 | 1.44 | 2.06 | 3.06 | 153 | 252 | 294 | 220 |
| DQ | TBQQD142YHY | 13.6 | 1/3 | CSIR | F | 115 | 170 | 235 | 260 | 320 | 400 | 540 | 620 | 650 | 825 | 980 | 1080 | 1200 | 1630 | 1.42 | 1.96 | 2.96 | 183 | 316 | 365 | 250 |
| υŲ | TBQQD158YHY | 15.8 | 1/3 | CSIR | F | 130 | 190 | 260 | 290 | 350 | 440 | 610 | 690 | 730 | 910 | 1100 | 1200 | 1300 | 1800 | 1.41 | 1.95 | 2.95 | 206 | 354 | 407 | 250 |

R600a制冷压缩机技术参数

Technical Data of

QD Series R600a Refrigeration Compressor (115-127V/60Hz)

| | | | _ | | | | • | | | | | - | , | | | | | | | | | | | | | |
|-------------|--------------|-------------------|-------|---------------|-----------------|----------|----------|----------|--------|----------------|-------|-----|------------|------|--------|-------|------|------|------|-------|-----------|---------|------------|----------------------|-----|---------------------|
| 机型 Style | 型 목 Model | 气缸 容积 Displ | Power | 电机类型 Motor | 冷却方式 Cooling | | | Ċŧ | apacit | y(W)! | 54.41 | | ≎ ≣ 0FC | onde | ensing | j Ter | np. | | | CC | 牧)PW | total . | | 人 功 it Pov (W) | | 注油 Oil Charge |
| 2.00 | | (Cm3) | HP | Type | - | -35 C | -30 C | -25 C | -23.3 | -20 C | -15 | -10 | -6.7 E | 75 | £ | £ | 72 | 10 | 15 | -23.3 | -6.7 E | 12 | -23.3 C | -6.7 | | |
| | TDWQD30YHY | 3.0 | 1/12 | CSIR | S | 25 | 35 | 50 | 58 | 70 | 85 | 115 | 130 | 140 | 170 | 205 | 230 | 255 | 345 | 1.15 | 1.70 | 2.80 | 50 | 78 | 82 | 140 |
| DM | TDWQD35YHY | 3.5 | 1/12 | CSIR | S | 30 | 40 | 60 | 66 | 80 | 100 | 135 | 155 | 160 | 200 | 240 | 265 | 295 | 400 | 1.15 | 1.70 | 2.80 | 57 | 91 | 95 | 140 |
| DIM | TDWQD43YHY | 4.3 | 1/10 | CSIR | S | 37 | 54 | 73 | 83 | 100 | 125 | 170 | 190 | 200 | 250 | 300 | 335 | 370 | 500 | 1.16 | 1.71 | 2.83 | 71 | 111 | 118 | 140 |
| | TDWQD52YHY | 5.2 | 1/8 | CSIR | S | 42 | 61 | 83 | 94 | 112 | 141 | 190 | 215 | 230 | 285 | 340 | 380 | 420 | 570 | 1.22 | 1.72 | 2.85 | 77 | 125 | 133 | 140 |
| | TDFDF65YHY | 6.5 | 1/6 | CSIR | S | 58 | 83 | 112 | 128 | 154 | 192 | 250 | 290 | 305 | 380 | 455 | 505 | 555 | 755 | 1.32 | 1.77 | 2.87 | 97 | 164 | 176 | 180 |
| DF | TDFDF75YHY | 7.5 | 1/6 | CSIR | S | 65 | 93 | 126 | 144 | 173 | 216 | 290 | 330 | 350 | 440 | 525 | 585 | 645 | 880 | 1.33 | 1.78 | 2.88 | 108 | 185 | 203 | 180 |
| DF | TDFDF85YHY | 8.5 | 1/5 | CSIR | S | 72 | 104 | 141 | 160 | 190 | 240 | 325 | 370 | 390 | 485 | 585 | 650 | 715 | 975 | 1.37 | 1.87 | 2.92 | 117 | 198 | 223 | 180 |
| | TDFDF91YHY | 9.1 | 1/5 | CSIR | S | 76 | 110 | 150 | 170 | 205 | 255 | 340 | 390 | 410 | 515 | 615 | 685 | 755 | 1030 | 1.38 | 1.88 | 2.93 | 123 | 207 | 234 | 180 |
| | TDLQD103YHY | 10.3 | 1/5+ | CSIR | S/F | 85 | 123 | 167 | 190 | 230 | 285 | 395 | 450 | 475 | 590 | 710 | 790 | 870 | 1185 | 1.42 | 2.02 | 3.03 | 134 | 223 | 261 | 220 |
| | TDLQD110YHY | 11.1 | 1/5+ | CSIR | S/F | 90 | 130 | 176 | 200 | 240 | 300 | 410 | 470 | 495 | 620 | 740 | 825 | 905 | 1240 | 1.43 | 2.03 | 3.05 | 140 | 231 | 270 | 220 |
| DL | TDLQD118YHY | 11.8 | 1/4 | CSIR | F | 95 | 136 | 185 | 210 | 250 | 315 | 430 | 490 | 520 | 650 | 780 | 865 | 950 | 1300 | 1.45 | 2.07 | 3.07 | 145 | 237 | 282 | 220 |
| | TDLQD128YHY | 12.8 | 1/4 | CSIR | F | 101 | 146 | 198 | 225 | 270 | 338 | 460 | 525 | 550 | 690 | 830 | 920 | 1010 | 1380 | 1.46 | 2.08 | 3.08 | 154 | 252 | 299 | 220 |
| DO | TDQQD142YHY | 14.2 | 1/3 | CSIR | F | 120 | 175 | 238 | 270 | 325 | 405 | 550 | 630 | 665 | 830 | 1000 | 1110 | 1220 | 1665 | 1.43 | 1.98 | 2.98 | 189 | 318 | 372 | 250 |
| DQ | TDQQD158YHY | 15.8 | 1/3 | CSIR | F | 135 | 195 | 265 | 300 | 360 | 450 | 620 | 705 | 745 | 930 | 1115 | 1240 | 1365 | 1860 | 1.42 | 1.97 | 2.97 | 211 | 358 | 418 | 250 |
| | | | | | | | | | | | | | | | | | | | | | | | | | | |

以上规格参数满足LST启动方式,如需HST,请联系本公司订制。 The above specifications are for LST starting torque, if you need HST, contact with us please

2020 CATALOGUE

以上规格参数满足LST启动方式,如需HST,请联系本公司订制。 The above specifications are for LST starting torque, if you need HST, contact with us please.



LBP Series Compressor

R600a制冷压缩机技术参数

Technical Data of

QD Series R600a Refrigeration Compressor (220-240V/50Hz)

QD/DM/DF/DW系列 LBP R600a

| 机型 Style | 쪂 등 Model | 气缸 客积 Displ. | 商业标称 Power HP | 电机类型 Motor Type | 冷却方式 Cooling | Ca | apacity(W) | | 令量 IOFConder | nsing Ten | 1р. | 能 效 比 COP W/W | 输入功率 Input Power (W) | 注油量 Oil Charge |
|-------------|--------------|--------------------|---------------------|-----------------------|-----------------|------|------------|-------|-----------------|-----------|-------|------------------|----------------------------|----------------------|
| | | (Cm3) | | | | -35℃ | -30°C | -25°C | -23.3°C | −20°C | -15°C | -23.3°C | -23.3℃ | |
| | LAWQD30YHP | 3.0 | 1/12 | RSIR | S | 25 | 33 | 43 | 50 | 58 | 75 | 1.15 | 44 | 140 |
| | LAWQD35YHP | 3.5 | 1/12 | RSIR | S | 30 | 40 | 52 | 60 | 70 | 90 | 1.15 | 52 | 140 |
| DW | LAWQD43YHP | 4.3 | 1/12 | RSIR | S | 36 | 50 | 65 | 73 | 87 | 110 | 1.15 | 63 | 140 |
| | LAWQD52YHP | 5.2 | 1/12 | RSIR | S | 43 | 60 | 80 | 88 | 106 | 132 | 1.15 | 77 | 140 |
| | LAWQD60YHP | 6.0 | 1/10 | RSIR | S | 48 | 68 | 90 | 100 | 120 | 150 | 1.15 | 87 | 140 |
| DΜ | LAMDM65YHP | 6.5 | 1/10 | RSIR | S | 56 | 76 | 102 | 112 | 135 | 170 | 1.38 | 81 | 150 |
| DIVI | LAMDM75YHP | 7.5 | 1/8 | RSIR | S | 65 | 91 | 120 | 132 | 158 | 200 | 1.38 | 96 | 150 |
| | LAFDF85YHP | 8.5 | 1/8 | RSIR | S | 73 | 102 | 132 | 145 | 175 | 218 | 1.46 | 99 | 160 |
| | LAFDF91YHP | 9.1 | 1/7 | RSIR | S | 79 | 110 | 143 | 158 | 190 | 238 | 1.46 | 108 | 160 |
| | LAFDF103YHP | 10.3 | 1/7 | RSIR | S | 88 | 123 | 160 | 176 | 210 | 260 | 1.51 | 117 | 160 |
| DF | LAFDF110YHP | 11.1 | 1/6 | RSIR | S | 95 | 130 | 171 | 188 | 226 | 280 | 1.51 | 125 | 160 |
| | LAFDF118YHP | 11.8 | 1/6 | RSIR | S/F | 101 | 140 | 183 | 202 | 240 | 303 | 1.55 | 130 | 180 |
| | LAFDF128YHP | 12.8 | 1/6 | RSIR | S/F | 110 | 153 | 198 | 218 | 260 | 330 | 1.55 | 140 | 180 |
| DL | LALQD142YHP | 14.2 | 1/5 | RSIR | F | 120 | 167 | 216 | 238 | 286 | 358 | 1.51 | 157 | 220 |
| DQ | LAQQD158YHP | 15.8 | 1/5 | RSIR | F | 135 | 188 | 245 | 268 | 320 | 400 | 1.51 | 177 | 250 |

R600a制冷压缩机技术参数

Technical Data of

QD Series R600a Refrigeration Compressor (208-230V/60Hz)

| 机型 Style | 趣 목 Model | 气缸 容积 Displ. | 商业标称 Power HP | 电机类型 Motor Type | 冷却方式 Cooling | Ca | apacity(W) | | 冷 ■ 30 FConde | nsing Ter | np. | 能 效 比 COP W/W | 氢入功率 Input Power (W) | 注油量 Oll Charge |
|-------------|--------------|--------------------|---------------------|-----------------------|-----------------|------|------------|-------|------------------|-----------|-------|------------------|----------------------------|----------------------|
| | | (Cm3) | | U.S. | | -35℃ | -30℃ | −25°C | -23.3°C | -20℃ | −15°C | −23.3°C | -23.3℃ | |
| | LBWQD30YHP | 3.0 | 1/12 | RSIR | S | 30 | 40 | 55 | 60 | 70 | 90 | 1.25 | 48 | 140 |
| DM | LBWQD35YHP | 3.5 | 1/12 | RSIR | S | 35 | 48 | 63 | 70 | 85 | 105 | 1.25 | 56 | 140 |
| DM | LBWQD43YHP | 4.3 | 1/11 | RSIR | S | 43 | 60 | 78 | 86 | 103 | 130 | 1.26 | 68 | 140 |
| | LBWQD52YHP | 5.2 | 1/9 | RSIR | S | 52 | 73 | 96 | 105 | 126 | 158 | 1.31 | 80 | 140 |
| | LBFDF65YHP | 6.5 | 1/8 | RSIR | S | 66 | 92 | 120 | 132 | 158 | 200 | 1.38 | 95 | 160 |
| | LBFDF75YHP | 7.5 | 1/7 | RSIR | S | 78 | 110 | 143 | 157 | 188 | 235 | 1.38 | 113 | 160 |
| DF | LBFDF85YHP | 8.5 | 1/6 | RSIR | S | 86 | 120 | 157 | 173 | 208 | 260 | 1.46 | 118 | 160 |
| | LBFDF91YHP | 9.1 | 1/6 | RSIR | S | 93 | 130 | 170 | 187 | 225 | 280 | 1.46 | 128 | 160 |
| | LBFDF103YHP | 10.3 | 1/5 | RSIR | S/F | 105 | 146 | 188 | 210 | 250 | 315 | 1.51 | 139 | 180 |
| | LBLQD110YHP | 11.1 | 1/5 | RSIR | S/F | 110 | 155 | 202 | 222 | 266 | 333 | 1.51 | 147 | 220 |
| DL | LBLQD118YHP | 11.8 | 1/5 | RSIR | F | 120 | 166 | 215 | 238 | 285 | 358 | 1.55 | 153 | 220 |
| | LBLQD128YHP | 12.8 | 1/4 | RSIR | F | 130 | 180 | 235 | 258 | 310 | 388 | 1.55 | 166 | 220 |
| DO | LBQQD142YHP | 14.2 | 1/4 | RSIR | F | 140 | 197 | 255 | 282 | 338 | 425 | 1.51 | 186 | 250 |
| DQ | LBQQD158YHP | 15.8 | 1 /4 | RSIR | F | 158 | 220 | 288 | 316 | 380 | 475 | 1.51 | 209 | 250 |

R600a制冷压缩机技术参数

Technical Data of

QD Series R600a Refrigeration Compressor (115-127V/60Hz)

| 机型 Style | 业 号 Model | 气缸 容积 Displ | 商业标称 Power HP | 电机类型 Motor Type | 冷却方式 Cooling | C | apacity(W) | | 冷量 30°FConde | nsing Ter | np. | 能 效 比 COP W/W | 輸入功率 Input Power (W) | 注油量 Oil Charge |
|-------------|---------------------|-------------------|---------------------|-----------------------|-----------------|------|------------|------|-----------------|-----------|-------|------------------|----------------------------|----------------------|
| | | (Cm3) | | 1.41 | | -35℃ | -30℃ | -25℃ | -23.3°C | -20℃ | −15°C | -23.3℃ | −23.3℃ | |
| | LDMQD30YHP | 3.0 | 1/12 | RSIR | S | 30 | 45 | 55 | 60 | 73 | 93 | 1.25 | 48 | 140 |
| 5.4 | LDMQD35YHP | 3.5 | 1/12 | RSIR | S | 35 | 50 | 65 | 70 | 85 | 108 | 1.25 | 56 | 140 |
| DM | LDWQD43YHP | 4.3 | 1/11 | RSIR | S | 45 | 62 | 80 | 88 | 105 | 133 | 1.28 | 69 | 140 |
| | LDWQD52YHP | 4.9 | 1/9 | RSIR | S | 53 | 75 | 97 | 106 | 128 | 160 | 1.31 | 80 | 140 |
| | LDF DF65Y HP | 6.5 | 1/8 | RSIR | S | 65 | 91 | 119 | 131 | 156 | 198 | 1.38 | 95 | 160 |
| DF | LDFDF75YHP | 7.5 | 1/7 | RSIR | S | 77 | 111 | 142 | 158 | 190 | 238 | 1.38 | 114 | 160 |
| DF | LDFDF85YHP | 8.5 | 1/6 | RSIR | S | 85 | 121 | 156 | 174 | 210 | 263 | 1.46 | 119 | 160 |
| | LDFDF91YHP | 9.1 | 1/6 | RSIR | S | 95 | 131 | 172 | 188 | 226 | 283 | 1.46 | 128 | 160 |
| | LDLQD103YHP | 10.3 | 1/5 | RSIR | S/F | 106 | 147 | 190 | 212 | 250 | 315 | 1.51 | 140 | 220 |
| ь. | LDLQD110YHP | 11.1 | 1/5 | RSIR | S/F | 111 | 156 | 203 | 224 | 268 | 336 | 1.51 | 148 | 220 |
| DL | LDLQD118YHP | 11.8 | 1/5 | RSIR | F | 121 | 167 | 216 | 240 | 287 | 360 | 1.56 | 154 | 220 |
| | LDLQD128YHP | 12.8 | 1/4 | RSIR | F | 131 | 182 | 236 | 260 | 312 | 390 | 1.56 | 167 | 220 |
| DQ | LDQQD142YHM | 14.2 | 1/4 | CSIR | F | 141 | 198 | 257 | 285 | 340 | 430 | 1.52 | 187 | 250 |
| υQ | LDQQD158YHM | 15.8 | 1/4 | CSIR | F | 160 | 225 | 290 | 320 | 386 | 480 | 1.52 | 211 | 250 |

以上规格参数满足LST启动方式,如需HST,请联系本公司订制。 The above specifications are for LST starting torque, if you need HST, contact with us please.

低中背压商用系列制冷压缩机

L/MBP Commercial Series Compressor

R290制冷压缩机技术参数 Technical Data of

QD Series R290 Refrigeration Compressor (220-240V/50Hz)



QD系列 L/MBP R290

| 机型 Style | 型 목 Model | 气缸 容积 Displ. | 商业标称 Power HP | 电机类型 Motor Type | 冷却方式 Cooling | | Ca | apacity | (W)54.4 | | ≱ ∎ 0FCor | ndensir | ng Ter | пр. | | 7500.00 | t 比 W/W | Input | 功率 Power V) | 注油量 Oll Charge |
|-------------|--------------|--------------------|---------------------|-----------------------|-----------------|----------|-----|---------|---------|----------|--------------|----------|-----------------|------|------|------------|------------|------------|-------------------|----------------------|
| | | (Cm3) | | 134 | | -35 C | -30 | -25 | -23.3 | -20 C | -15 C | -10 C | -€ 7 | 50 | 9 | -23.3 C | -6.7 C | -23.3 C | -6.7 € | |
| | *MAFQD30UHP | 3.0 | 1/8 | RSIR | s | 105 | 95 | 120 | 135 | 155 | 180 | 210 | 235 | 260 | 295 | 1.25 | 1.75 | 108 | 134 | 180 |
| | MAFQD35UHP | 3.5 | 1/6 | RSIR | S | 96 | 110 | 145 | 160 | 185 | 215 | 250 | 280 | 310 | 380 | 1.25 | 1.75 | 128 | 160 | 180 |
| DF | MAFQD43UHP | 4.3 | 1/5 | RSIR | s | 120 | 140 | 180 | 200 | 230 | 270 | 315 | 350 | 385 | 435 | 1.30 | 1.80 | 153 | 195 | 180 |
| | MAFQD52UHP | 5.2 | 1/5 | RSIR | s | 135 | 160 | 205 | 230 | 265 | 310 | 350 | 390 | 430 | 490 | 1.30 | 1.80 | 177 | 216 | 180 |
| | MAFQD59UHP | 6.2 | 1/5 | RSIR | s | 158 | 190 | 248 | 275 | 310 | 370 | 425 | 475 | 525 | 590 | 1.30 | 1.80 | 212 | 263 | 180 |
| | MALQD59UHR | 5.9 | 1/5+ | RSIR | S | 158 | 190 | 248 | 275 | 310 | 370 | 425 | 475 | 525 | 590 | 1.45 | 2.00 | 183 | 238 | 220 |
| DL | MALQD65UHR | 6.5 | 1/4 | RSIR | S | 175 | 205 | 265 | 295 | 335 | 395 | 455 | 510 | 560 | 635 | 1.45 | 2.00 | 196 | 255 | 220 |
| | MALQD75UHM | 7.5 | 1/4+ | CSIR | S/F | 205 | 235 | 310 | 345 | 390 | 430 | 530 | 590 | 655 | 740 | 1.50 | 2.05 | 230 | 288 | 220 |
| | MAQQD91UHM | 9.1 | 3/8 | CSIR | F | 240 | 285 | 365 | 410 | 470 | 550 | 630 | 695 | 765 | 870 | 1.45 | 2.00 | 273 | 348 | 250 |
| | MAQQD110UHM | 11.1 | 3/8+ | CSIR | F | 295 | 345 | 435 | 495 | 565 | 660 | 770 | 860 | 940 | 1050 | 1.45 | 2.00 | 330 | 430 | 250 |
| DQ | MAQQD120UHM | 12.1 | 3/5 | CSIR | F | 325 | 385 | 480 | 550 | 630 | 730 | 855 | 955 | 1040 | 1160 | 1.50 | 2.00 | 366 | 478 | 250 |
| | MAQQD142UHW | 14.2 | 1/2 | CSCR | F | 380 | 450 | 560 | 645 | 740 | 855 | 1000 | 1120 | 1120 | 1360 | 1.50 | 2.00 | 430 | 560 | 250 |
| | MAQQD158UHW | 15.8 | 1/2+ | CSCR | F | 410 | 490 | 610 | 700 | 800 | 930 | 1090 | 1215 | 1320 | 1470 | 1.50 | 2.00 | 467 | 608 | 250 |

R290制冷压缩机技术参数 Technical Data of

QD Series R290 Refrigeration Compressor (208-230V/60Hz)

| 机型 Style | | 气缸 容积 Displ | 商业标称 Power HP | 电机类型 Motor Type | 冷却方式 Cooling | | C | apacity | (W)54. | | ♦ <u>■</u> 0FCo | ndensi | ng Ter | np. | | 能: COF | 数比 WW | Input | 功率 Power W) | 注油量 Oil Charge |
|-------------|--------------|-------------------|---------------------|-----------------------|-----------------|----------|----------|----------|------------|----------|--------------------|----------|-----------|---------|------|------------|-----------|------------|-------------------|----------------------|
| | | (Cm3) | | 1999 | | -35 C | -30 C | -25 C | -23.3 C | -20 C | -15 C | -10 C | -6.7 E | -5 C | 9 | -23.3 C | -6.7 C | -23.3 C | -6.7 C | |
| | * MBFQD30UHM | 3.00 | 1/6 | CSIR | F | 90 | 108 | 142 | 158 | 180 | 210 | 245 | 270 | 300 | 335 | 1.24 | 1.7 | 127 | 159 | 180 |
| | * MBFQD35UHM | 3.50 | 1/5 | CSIR | F | 106 | 127 | 168 | 188 | 216 | 250 | 290 | 320 | 350 | 400 | 1.24 | 1.7 | 152 | 188 | 180 |
| DF | мвғQD43Uнм | 4.30 | 1/4 | CSIR | F | 140 | 165 | 210 | 235 | 270 | 320 | 370 | 410 | 450 | 510 | 1.29 | 1.75 | 182 | 234 | 180 |
| | мвғQD52Uнм | 5.20 | 1/4+ | CSIR | F | 155 | 185 | 240 | 265 | 305 | 360 | 410 | 460 | 510 | 580 | 1.29 | 1.75 | 205 | 263 | 180 |
| Б. | MBLQD59UHM | 5.90 | 1/4+ | CSIR | F | 175 | 205 | 265 | 295 | 340 | 400 | 460 | 505 | 555 | 635 | 1.44 | 1.95 | 205 | 259 | 220 |
| DL | MBLQD65UHM | 6.50 | 1/3 | CSIR | F | 205 | 240 | 305 | 340 | 390 | 460 | 540 | 600 | 660 | 750 | 1.45 | 2.00 | 234 | 300 | 220 |
| | мвLQD75Uнм | 7.60 | 1/3 | CSIR | F | 220 | 260 | 330 | 370 | 425 | 460 | 585 | 650 | 715 | 810 | 1.50 | 2.05 | 247 | 317 | 250 |
| DQ | мвQQD91Uнм | 9.10 | 3/8 | CSIR | F | 275 | 320 | 415 | 460 | 530 | 635 | 720 | 800 | 880 | 1000 | 1.45 | 2.00 | 317 | 400 | 250 |
| υQ | мвQQD110Uнм | 11.10 | 1/2 | CSIR | F | 330 | 385 | 495 | 550 | 630 | 760 | 865 | 960 | 1055 | 1200 | 1.45 | 2.00 | 379 | 480 | 250 |
| | *MBQQD120UHW | 12.10 | 1 /2+ | CSCR | F | 360 | 420 | 540 | 600 | 685 | 830 | 945 | 1050 | 1150 | 1300 | 1.6 | 2.20 | 375 | 477 | 250 |

R290制冷压缩机技术参数 Technical Data of

QD Series R290a Refrigeration Compressor (115-127V/60Hz)

| 机型 Style | 型 号 Model | 气缸 容积 Displ. | 商业标称 Power HP | 电机类型 Motor Type | 冷却方式 Cooling | | C | apacity | (W)54. | | ♦ ≣ OFCo | ndensi | ng Ter | np. | | | 数 比 WW | Input | 功率 Power M) | 注油量 Oll Charge |
|-------------|--------------|--------------------|---------------------|-----------------------|-----------------|----------|----------|----------|--------|----------|-------------|----------|-----------|------------|------|------------|-----------|------------|-------------------|----------------------|
| | | (Cm3) | | 10 89 | | -35 C | -30 C | -25 C | -23.3 | -20 C | -J5 | -10 C | -6.7 ℃ | − 5 | ę | -23.3 C | -6.7 C | -23.3 C | -6.7 C | Salten St. |
| | *MDFQD30UHM | 3.00 | 1/6 | CSIR | F | 95 | 110 | 145 | 160 | 185 | 215 | 250 | 280 | 310 | 350 | 1.25 | 1.75 | 128 | 160 | 180 |
| 55 | *MDFQD35UHM | 3.50 | 1/5 | CSIR | F | 110 | 130 | 170 | 190 | 220 | 255 | 300 | 330 | 360 | 410 | 1.25 | 1.75 | 152 | 188 | 180 |
| DF | MDFQD43UHM | 4.30 | 1/4 | CSIR | F | 145 | 170 | 215 | 240 | 275 | 325 | 380 | 420 | 460 | 525 | 1.30 | 1.80 | 185 | 233 | 180 |
| | MDFQD52UHM | 5.20 | 1/4+ | CSIR | F | 160 | 190 | 245 | 270 | 310 | 365 | 420 | 470 | 515 | 590 | 1.30 | 1.80 | 208 | 261 | 180 |
| | MDLQD59UHM | 5.90 | 1/4+ | CSIR | F | 180 | 210 | 270 | 300 | 345 | 405 | 470 | 520 | 570 | 650 | 1.45 | 2.00 | 207 | 260 | 220 |
| DL | MDLQD65UHM | 6.50 | 1/3 | CSIR | F | 205 | 240 | 305 | 340 | 390 | 460 | 540 | 600 | 660 | 750 | 1.45 | 2.00 | 234 | 300 | 220 |
| | MDLQD75UHM | 7.60 | 1/3 | CSIR | F | 220 | 260 | 330 | 370 | 425 | 460 | 585 | 650 | 715 | 810 | 1.50 | 2.05 | 247 | 317 | 250 |
| | MDQQD91UHM | 9.10 | 3/8 | CSIR | F | 275 | 320 | 415 | 460 | 530 | 635 | 720 | 800 | 880 | 1000 | 1.45 | 2.00 | 317 | 400 | 250 |
| DQ | мDQQD110Uнм | 11.10 | 1 /2 | CSIR | F | 330 | 385 | 495 | 550 | 630 | 620 | 865 | 960 | 1055 | 1200 | 1.45 | 2.00 | 379 | 480 | 250 |
| | *MDQQD120UHW | 12.1 | 1 /2+ | CSCR | F | 360 | 420 | 540 | 600 | 685 | 830 | 945 | 1050 | 1150 | 1300 | 1.60 | 2.20 | 375 | 477 | 250 |

以上规格参数满足LST启动方式,如需HST、请联系本公司订制。

The above specifications are for LST starting torque, if you need HST, contact with us please.



低中高背压商用系列制冷压缩机

L/M/HBP Commercial Series Compressor

QD系列 L/M/HBP R290

R290制冷压缩机技术参数

Technical Data of

QD Series R290 Refrigeration Compressor (220-240V/50Hz)

| 机型 Style | The second second | 气缸 容积 Displ. | 商业标称 Power | Motor | 冷却方式 Cooling | | | Ca | pacity | /(W)E | | 制 X C/ 130 | | onde | nsing | Ter | np. | | | | 效 DP W/ | | Inp | 入功 ut Pov (W) | wer | 注油量 Oil Charge |
|-------------|-------------------|--------------------|---------------|-------|-----------------|-----|-----|------------------|------------|--------------|----------|---------------|------------------|------|-------|------|---------|------|------|------------|------------|------|------------|---------------------|-----|----------------------|
| | | (Cm3) | HP | Туре | | -35 | 큔 | - 2 5 | -23.3 C | - <u>2</u> 0 | -15 C | -10 C | - 6.7 | 75€ | £ | £ | 72 C | 10 | 15 | -23.3 C | -6.7 C | 译 | -23.3 C | -6.7 | 72 | 100 |
| | ∗TAFQD30UHM | 3.0 | 1/8 | CSIR | F | 80 | 90 | 115 | 130 | 150 | 170 | 200 | 230 | 250 | 280 | 350 | 390 | 430 | 510 | 1.25 | 1.70 | 2.50 | 108 | 135 | 156 | 180 |
| | TAFQD35UHM | 3.5 | 1/6 | CSIR | F | 90 | 105 | 135 | 150 | 170 | 195 | 225 | 270 | 300 | 350 | 410 | 460 | 505 | 600 | 1.25 | 1.70 | 2.50 | 115 | 159 | 184 | 180 |
| DF | TAFQD43UHM | 4.3 | 1/5 | CSIR | F | 110 | 130 | 170 | 190 | 220 | 245 | 285 | 335 | 370 | 435 | 515 | 570 | 630 | 750 | 1.30 | 1.70 | 2.50 | 146 | 197 | 228 | 180 |
| | TAFQD52UHM | 4.9 | 1/5 | CSIR | F | 130 | 150 | 200 | 220 | 250 | 285 | 330 | 370 | 405 | 480 | 630 | 700 | 770 | 900 | 1.30 | 1.70 | 2.50 | 169 | 218 | 280 | 180 |
| | TALQD59UHM | 5.9 | 1/5+ | CSIR | F | 145 | 170 | 220 | 245 | 280 | 320 | 365 | 420 | 460 | 545 | 720 | 800 | 880 | 1050 | 1.45 | 1.80 | 2.60 | 163 | 233 | 308 | 220 |
| DL | TALQD65UHM | 6.2 | 1/4 | CSIR | F | 160 | 190 | 245 | 270 | 310 | 350 | 405 | 470 | 515 | 610 | 810 | 900 | 990 | 1150 | 1.45 | 1.80 | 2.60 | 180 | 261 | 346 | 220 |
| | TALQD75UHM | 7.2 | 1/4+ | CSIR | F | 170 | 200 | 260 | 290 | 335 | 375 | 435 | 520 | 570 | 675 | 900 | 1000 | 1100 | 1300 | 1.50 | 1.80 | 2.60 | 193 | 289 | 385 | 220 |
| | TAQQD91UHM | 8.8 | 3/8 | CSIR | F | 220 | 260 | 335 | 370 | 405 | 480 | 555 | 635 | 670 | 820 | 1130 | 1250 | 1375 | 1630 | 1.30 | 1.70 | 2.50 | 285 | 374 | 500 | 250 |
| DQ | TAQQD110UHM | 10.6 | 3/8+ | CSIR | F | 260 | 305 | 390 | 435 | 500 | 565 | 650 | 760 | 835 | 980 | 1300 | 1450 | 1600 | 1890 | 1.30 | 1.70 | 2.50 | 334 | 447 | 580 | 250 |
| | TAQQD120UHM | 11.6 | 5/8 | CSIR | F | 288 | 335 | 435 | 480 | 550 | 620 | 720 | 830 | 910 | 1080 | 1520 | 1700 | 1880 | 2210 | 1.30 | 1.70 | 2.50 | 369 | 488 | 680 | 250 |

R290制冷压缩机技术参数

Technical Data of

QD Series R290 Refrigeration Compressor (208-230V/60Hz)

| 机型 Style | 1000 | 气缸 春积 Displ. | Power | 电机类型 Motor | 冷却方式 Cooling | | | Ca | pacity | /(W)E | | 制 /é C/ 130 | | onde | nsing | Ter | np: | | | | 效 PW/ | | tili Inpi | 入功 ut Pov (W) | 學 wer | 注油量 Oil Charge |
|-------------|--------------|--------------------|-------|---------------|-----------------|----------|-----|----------|--------|----------|-----|----------------|-----------|------|-------|------|------|------|------|------------|-----------|------|--------------|---------------------|----------|----------------------|
| | Model | (Cm3) | HP | Туре | 0.000 | -35 C | -30 | -25 E | -23.3 | -20 C | -15 | -20 | -6.7 E | 75 | £ | 5 | 7.2 | 10 | 15 | -23.3 C | -6.7 E | 72 | -23.3 C | -€.7 | 72 | |
| | ∗твғQD30Uнм | 3.0 | 1/6 | CSIR | F | 95 | 105 | 135 | 155 | 180 | 200 | 240 | 275 | 300 | 335 | 420 | 465 | 515 | 610 | 1.25 | 1.70 | 2.50 | 119 | 212 | 186 | 180 |
| | твгQD35Uнм | 3.5 | 1/5 | CSIR | F | 105 | 125 | 160 | 180 | 205 | 230 | 270 | 320 | 360 | 420 | 490 | 550 | 606 | 720 | 1.25 | 1.70 | 2.50 | 138 | 188 | 220 | 180 |
| DF | твгQD43Uнм | 4.3 | 1/4 | CSIR | F | 130 | 156 | 205 | 230 | 260 | 290 | 340 | 400 | 445 | 520 | 615 | 680 | 755 | 900 | 1.30 | 1.70 | 2.50 | 177 | 235 | 272 | 180 |
| | твгQD52Uнм | 4.9 | 1/4+ | CSIR | F | 155 | 180 | 240 | 260 | 300 | 340 | 390 | 445 | 485 | 570 | 750 | 840 | 920 | 1080 | 1.30 | 1.70 | 2.50 | 200 | 262 | 336 | 180 |
| | твLQD59Uнм | 5.9 | 1/4+ | CSIR | F | 175 | 205 | 265 | 295 | 340 | 400 | 460 | 505 | 555 | 635 | 860 | 960 | 1050 | 1260 | 1.45 | 1.80 | 2.60 | 197 | 281 | 369 | 220 |
| DL | твLQD65Uнм | 6.2 | 1/3 | CSIR | F | 190 | 225 | 290 | 320 | 370 | 420 | 480 | 560 | 615 | 730 | 970 | 1080 | 1190 | 1380 | 1.45 | 1.80 | 2.60 | 213 | 311 | 415 | 220 |
| | твLQD75Uнм | 7.2 | 1/3 | CSIR | F | 205 | 240 | 310 | 350 | 400 | 450 | 520 | 620 | 680 | 810 | 1080 | 1200 | 1320 | 1560 | 1.30 | 1.70 | 2.50 | 269 | 365 | 480 | 250 |
| | твоQD91Uнм | 8.8 | 3/8 | CSIR | F | 265 | 310 | 400 | 440 | 485 | 575 | 666 | 760 | 800 | 980 | 1350 | 1500 | 1650 | 1950 | 1.30 | 1.70 | 2.50 | 338 | 447 | 600 | 250 |
| DQ | твоQD110Uнм | 10.6 | 1/2 | CSIR | F | 310 | 366 | 470 | 520 | 600 | 675 | 780 | 910 | 1000 | 1175 | 1560 | 1740 | 1920 | 2000 | 1.30 | 1.70 | 2.50 | 400 | 535 | 696 | 250 |
| | *твQQD120Uнw | 11.6 | 1 /2+ | CSCR | F | 345 | 400 | 520 | 575 | 660 | 745 | 860 | 1000 | 1090 | 1300 | 1820 | 2040 | 2255 | 2650 | 1.30 | 1.70 | 2.50 | 442 | 588 | 816 | 250 |

R290制冷压缩机技术参数

Technical Data of

QD Series R290a Refrigeration Compressor (115-127V/60Hz)

| 机型 Style | | 气缸 容积 Displ. | Power | 电机类型 Motor | 冷却方式 Cooling | | | Ca | pacit | y(W)8 | | 制 X 7 13 | | onde | nsing | Ter | np. | | | 能 CC | 效 PW/ | | 输 Inpi | 入功 ut Pov (W) | æ wer | 注油 Oil Charc |
|-------------|--------------|--------------------|-------|---------------|-----------------|----------|-----|-----|--------------------|-------|----------|-------------|------|------|-------|------|------|------|------|------------|--------------|------|------------|---------------------|----------|--------------------|
| | | (Cm3) | HP | Туре | | -35 C | -30 | -25 | - 23 .3 | -20 | -15 C | -10 | -6.7 | 75 | £ | 5 | 72 | 10 | 15 | -23.3 C | - <u>6.7</u> | 7,2 | -23.3 C | -6.7 | 72 | |
| Н | *TDFQD30UHM | 3.0 | 1/6 | CSIR | F | 95 | 105 | 135 | 155 | 180 | 200 | 240 | 275 | 300 | 335 | 420 | 465 | 515 | 610 | 1.25 | 1.70 | 2.50 | 119 | 212 | 186 | 180 |
| | TDFQD35UHM | 3.5 | 1/5 | CSIR | F | 105 | 125 | 160 | 180 | 205 | 230 | 270 | 320 | 360 | 420 | 490 | 550 | 606 | 720 | 1.25 | 1.70 | 2.50 | 138 | 188 | 220 | 180 |
| DF | TDFQD43UHM | 4.3 | 1/4 | CSIR | F | 130 | 156 | 205 | 230 | 260 | 290 | 340 | 400 | 445 | 520 | 615 | 680 | 755 | 900 | 1.3 | 1.70 | 2.50 | 177 | 235 | 272 | 180 |
| | TDFQD52UHM | 4.9 | 1/4+ | CSIR | F | 155 | 180 | 240 | 260 | 300 | 340 | 390 | 445 | 485 | 570 | 750 | 840 | 920 | 1080 | 1.30 | 1.70 | 2.50 | 200 | 262 | 336 | 180 |
| | TDLQD59UHM | 5.9 | 1/4+ | CSIR | F | 175 | 205 | 265 | 295 | 340 | 400 | 460 | 505 | 555 | 635 | 860 | 960 | 1050 | 1260 | 1.45 | 1.80 | 2.60 | 197 | 281 | 369 | 220 |
| DL | TDLQD65UHM | 6.2 | 1/3 | CSIR | F | 190 | 225 | 290 | 320 | 370 | 420 | 480 | 560 | 615 | 730 | 970 | 1080 | 1190 | 1380 | 1.45 | 1.80 | 2.60 | 213 | 311 | 415 | 220 |
| | TDLQD75UHM | 7.2 | 1/3 | CSIR | F | 205 | 240 | 310 | 350 | 400 | 450 | 520 | 620 | 680 | 810 | 1080 | 1200 | 1320 | 1560 | 1.30 | 1.70 | 2.50 | 269 | 365 | 480 | 250 |
| | тDQQD91Uнм | 8.8 | 3/8 | CSIR | F | 265 | 310 | 400 | 440 | 485 | 575 | 666 | 760 | 800 | 980 | 1350 | 1500 | 1650 | 1950 | 1.30 | 1.70 | 2.50 | 338 | 447 | 600 | 250 |
| DQ | ∗TDQQD110UHW | 10.6 | 1/2 | CSCR | F | 310 | 366 | 470 | 520 | 600 | 675 | 780 | 910 | 1000 | 1175 | 1560 | 1740 | 1920 | 2000 | 1.30 | 1.70 | 2.50 | 400 | 535 | 696 | 250 |
| | ∗TDQQD120UHW | 11.6 | 1 /2+ | CSCR | F | 345 | 400 | 520 | 575 | 660 | 745 | 860 | 1000 | 1090 | 1300 | 1820 | 2040 | 2255 | 2650 | 1.30 | 1.70 | 2.50 | 442 | 588 | 816 | 250 |

低背压商用系列制冷压缩机

LBP Commercial Series Compressor

QD系列 LBP R290

R290制冷压缩机技术参数 Technical Data of

QD Series R290 Refrigeration Compressor (220-240V/50Hz)

| 机型 Style | 型 号 Model | 气缸 容积 Displ. | 商业标称 Power HP | 电机类型 Motor Type | 冷却方式 Cooling | Capa | city(W)5 | | 令量 80°FCond | ensing | Temp. | 能效比 COP W/W | 输入功率 Input Power (W) | 注油量 Oil Charge |
|-------------|--------------|--------------------|--|-----------------------|-----------------|----------|----------|----------|----------------|----------|-------|----------------|----------------------------|----------------------|
| | | (Cm3) | THE STATE OF THE S | 1300 | | -35 C | -30 C | -25 C | -23.3 C | -20 C | -15 | -23.3 C | -23.3 C | |
| | *LAFQD30UHP | 3.0 | 1/8 | RSIR | S | 105 | 95 | 120 | 135 | 155 | 180 | 1.30 | 104 | 180 |
| | LAFQD35UHP | 3.5 | 1/6 | RSIR | S | 96 | 110 | 145 | 160 | 185 | 215 | 1.30 | 123 | 180 |
| DF | LAFQD43UHP | 4.3 | 1/5 | RSIR | S | 120 | 140 | 180 | 200 | 230 | 270 | 1.32 | 151 | 180 |
| | LAFQD52UHP | 5.2 | 1/5 | RSIR | S | 135 | 160 | 205 | 230 | 265 | 310 | 1.32 | 174 | 180 |
| | LALQD59UHR | 5.9 | 1/5+ | RSIR | S | 158 | 190 | 248 | 275 | 310 | 370 | 1.50 | 183 | 220 |
| DL | LALQD65UHR | 6.5 | 1/4 | RSIR | S | 175 | 205 | 265 | 295 | 335 | 395 | 1.50 | 196 | 220 |
| | LALQD75UHM | 7.5 | 1/4+ | CSIR | S/F | 205 | 235 | 310 | 345 | 390 | 430 | 1.52 | 227 | 220 |
| | LAQQD91UHM | 9.1 | 3/8 | CSIR | F | 240 | 285 | 365 | 410 | 470 | 550 | 1.50 | 273 | 250 |
| DQ | LAQQD110UHM | 11.1 | 3/8+ | CSIR | F | 295 | 345 | 435 | 495 | 565 | 660 | 1.50 | 330 | 250 |
| | LAQQD120UHM | 12.1 | 3/5 | CSIR | F | 325 | 385 | 480 | 550 | 630 | 730 | 1.50 | 366 | 250 |

R290制冷压缩机技术参数

Technical Data of

QD Series R290 Refrigeration Compressor (208-230V/60Hz)

| 机型 Style | 型 号 Model | 气缸 容积 Displ. | 商业标称 Power HP | 电机类型 Motor Type | 冷却方式 Cooling | Сара | city(W)5 | | ♥ ■ ØFCond | ensing | Temp. | 能效比 COP W/W | 全人功率 Input Power (W) | 注油量 Oil Charge |
|-------------|---------------|--------------------|---------------------|-----------------------|-----------------|----------|----------|----------|---------------|----------|----------|----------------|----------------------------|----------------------|
| | | (Cm3) | U.I.F | 1330 | | -35 C | -30 C | -25 C | -23.3 C | -20 C | -15 C | -23.3 C | -23.3 C | |
| | * LBFQD30UHM | 3.0 | 1/6 | CSIR | F | 90 | 108 | 142 | 158 | 180 | 210 | 1.30 | 122 | 180 |
| DE . | * LBFQD35UHM | 3.5 | 1/5 | CSIR | F | 106 | 127 | 168 | 188 | 216 | 250 | 1.30 | 145 | 180 |
| DF | LBFQD43UHM | 4.3 | 1/4 | CSIR | F | 140 | 165 | 210 | 235 | 270 | 320 | 1.32 | 178 | 180 |
| | LBFQD52UHM | 5.2 | 1/4+ | CSIR | F | 155 | 185 | 240 | 265 | 305 | 360 | 1.32 | 200 | 180 |
| | LBLQD59UHM | 5.9 | 1/4+ | CSIR | F | 175 | 205 | 265 | 295 | 340 | 400 | 1.50 | 196 | 220 |
| DL | LBLQD65UHM | 6.5 | 1/3 | CSIR | F | 205 | 240 | 305 | 340 | 390 | 460 | 1.50 | 227 | 220 |
| | LBL QD75UHM | 7.6 | 1/3 | CSIR | F | 220 | 260 | 330 | 370 | 425 | 460 | 1.52 | 243 | 250 |
| | LBQQD91UHM | 9.1 | 3/8 | CSIR | F | 275 | 320 | 415 | 460 | 530 | 635 | 1.50 | 307 | 250 |
| DQ | LBQQD110UHM | 11.1 | 1/2 | CSIR | F | 330 | 385 | 495 | 550 | 630 | 760 | 1.50 | 367 | 250 |
| | * LBQQD120UHW | 12.1 | 1 /2+ | CSCR | F | 360 | 420 | 540 | 600 | 685 | 830 | 1.50 | 400 | 250 |

R290制冷压缩机技术参数

Technical Data of

QD Series R290a Refrigeration Compressor (115-127V/60Hz)

| 机型 Style | 理 등 Model | 气缸 容积 Displ. | 商业标称 Power HP | 电机类型 Motor Type | 冷却方式 Cooling | Capa | city(W)5 | | ≑≣ 0°FCond | ensing | Temp. | 能 效 比 COP W/W | 输入功率 Input Power (W) | 注油 Oil Charge |
|-------------|--------------|--------------------|---------------------|-----------------------|-----------------|----------|----------|----------|---------------|----------|----------|------------------|----------------------------|---------------------|
| | | (Cm3) | H | урв | | -35 C | -30 | -25 C | -23.3 C | -20 C | -15 C | -23.3 C | -23.3 C | 15:45:16:20 |
| | *LDFQD30UHM | 3.0 | 1/6 | CSIR | F | 95 | 110 | 145 | 160 | 185 | 215 | 1.30 | 123 | 180 |
| | *LDFQD35UHM | 3.5 | 1/5 | CSIR | F | 110 | 130 | 170 | 190 | 220 | 255 | 1.30 | 146 | 180 |
| DF | LDFQD43UHM | 4.3 | 1/4 | CSIR | F | 145 | 170 | 215 | 240 | 275 | 325 | 1.32 | 182 | 180 |
| | LDFQD52UHM | 5.2 | 1/4+ | CSIR | F | 160 | 190 | 245 | 270 | 310 | 365 | 1.32 | 205 | 180 |
| | LDLQD59UHM | 5.9 | 1/4+ | CSIR | F | 180 | 210 | 270 | 300 | 345 | 405 | 1.50 | 200 | 220 |
| DL | LDLQD65UHM | 6.5 | 1/3 | CSIR | F | 205 | 240 | 305 | 340 | 390 | 460 | 1.50 | 227 | 220 |
| | LDL QD75UHM | 7.6 | 1/3 | CSIR | F | 220 | 260 | 330 | 370 | 425 | 460 | 1.52 | 243 | 250 |
| | LDQQD91UHM | 9.1 | 3/8 | CSIR | F | 275 | 320 | 415 | 460 | 530 | 635 | 1.50 | 307 | 250 |
| DQ | LDQQD110UHM | 11.1 | 1/2 | CSIR | F | 330 | 385 | 495 | 550 | 630 | 620 | 1.50 | 367 | 250 |
| | *LDQQD120UHW | 12.1 | 1 /2+ | CSCR | F | 360 | 420 | 540 | 600 | 685 | 830 | 1.50 | 400 | 250 |

以上规格参数满足LST启动方式,如需HST,请联系本公司订制。 The above specifications are for LST starting torque, if you need HST, contact with us please.



低中背压商用系列制冷压缩机

L/MBP Commercial Series Compressor

R404A制冷压缩机技术参数

Technical Data of

QD Series R404A Refrigeration Compressor (220V-240V/50Hz)

QD系列 L/MBP R404A

| 机型 Style | 型 북 Model | 气缸 容积 Displ. | 商业标称 Power HP | 电机类型 Motor Type | 冷却方式 Cooling | | Ca | apacity | (W)54.4 | | \$ ≘ 0'FCoi | ndensii | ng Ter | np. | | | 牧比 W/W | | 功率 Power W) | 注油量 Oll Charge |
|-------------|--------------|--------------------|---------------------|-----------------------|-----------------|----------|----------|----------|------------|----------|-----------------------|----------|-------------|---------|------|------------|-----------|------------|-------------------|----------------------|
| | | (Cm3) | | | | -35 C | -30 C | -25 C | -23.3 C | -20 C | -15 | -10 C | −6.7 | -5 C | £ | -23.3 C | -6.7 C | -23.3 C | -6.7 C | |
| DM | MAMQD30KHM | 3.0 | 1/8 | CSIR | F | 96 | 107 | 147 | 162 | 193 | 243 | 300 | 324 | 356 | 389 | 1.25 | 1.75 | 130 | 93 | 160 |
| DM | MAMQD35KHM | 3.5 | 1/6 | CSIR | F | 112 | 125 | 172 | 189 | 225 | 284 | 350 | 378 | 416 | 454 | 1.25 | 1.75 | 151 | 108 | 160 |
| DF | MAFQD43KHM | 4.3 | 1/5 | CSIR | F | 134 | 150 | 207 | 228 | 271 | 342 | 422 | 456 | 501 | 547 | 1.30 | 1.80 | 175 | 127 | 180 |
| DF. | MAFQD52KHM | 4.9 | 1/5 | CSIR | F | 153 | 171 | 236 | 260 | 309 | 390 | 480 | 519 | 571 | 623 | 1.30 | 1.80 | 200 | 144 | 180 |
| | MALQD59KHM | 5.5 | 1/5+ | CSIR | F | 178 | 200 | 275 | 303 | 360 | 454 | 560 | 605 | 666 | 726 | 1.35 | 2.00 | 224 | 151 | 220 |
| DL | MALQD65KHM | 6.2 | 1/4 | CSIR | F | 201 | 225 | 310 | 341 | 406 | 512 | 631 | 682 | 750 | 818 | 1.45 | 2.00 | 235 | 171 | 220 |
| | MALQD75KHM | 7.2 | 1/4+ | CSIR | F | 234 | 261 | 360 | 396 | 471 | 594 | 733 | 792 | 871 | 950 | 1.50 | 2.05 | 264 | 193 | 220 |
| DO | MAQQD91KHM | 8.8 | 3/8 | CSIR | F | 275 | 308 | 424 | 466 | 555 | 700 | 863 | 933 | 1026 | 1119 | 1.45 | 2.00 | 322 | 233 | 250 |
| DQ | MAQQD110KHM | 10.6 | 3/8+ | CSIR | F | 331 | 371 | 511 | 562 | 669 | 843 | 1039 | 1124 | 1236 | 1348 | 1.45 | 2.00 | 387 | 281 | 250 |
| | MATQD128KHM | 12.12 | 9/16 | CSIR | F | 363 | 407 | 561 | 616 | 733 | 924 | 1140 | 1232 | 1355 | 1478 | 1.24 | 1.70 | 497 | 362 | 450 |
| | матQD158Кнм | 14.5 | 5/8 | CSIR | F | 346 | 387 | 533 | 586 | 697 | 879 | 1084 | 1172 | 1289 | 1406 | 1.28 | 1.72 | 458 | 341 | 450 |
| DT | MATQD168KHM | 16.8 | 3/4 | CSIR | F | 496 | 554 | 764 | 840 | 1000 | 1260 | 1554 | 1680 | 1848 | 2016 | 1.26 | 1.72 | 667 | 488 | 450 |
| | MATQD180KHM | 17.4 | 3/4 | CSIR | F | 466 | 521 | 718 | 789 | 939 | 1184 | 1460 | 1578 | 1736 | 1894 | 1.15 | 1.60 | 686 | 493 | 450 |
| | матQD210Кнм | 20.4 | 3/4 | CSIR | F | 537 | 601 | 828 | 910 | 1083 | 1365 | 1684 | 1820 | 2002 | 2184 | 1.34 | 1.80 | 679 | 506 | 450 |

R404a制冷压缩机技术参数

Technical Data of

QD Series R404A Refrigeration Compressor (208V-230V/60Hz)

| 机型 Style | 프 등 Model | 气缸 容积 Displ. | 商业标称 Power HP | 电机类型 Motor Type | 冷却方式 Cooling | | Ca | apacity | (W)54.4 | | ₽ ■ OFCo | ndensir | ng Ter | np. | | 100000000000000000000000000000000000000 | 改比 W/W | Input | 功 辈 Power W) | 注油量 Oil Charge |
|-------------|--------------|--------------------|---------------------|-----------------------|-----------------|----------|-----|----------|------------|----------|-------------|----------|-----------|---------|------|---|-----------|------------|--------------------|----------------------|
| | | (Cm3) | | 1990 | | -35 C | -30 | -25 C | -23.3 C | -20 C | -15 C | -10 C | −6.7 C | -5 C | £ | -23.3 C | -6.7 E | -23.3 C | -6.7 C | |
| - DI | мвмQD30Кнм | 3.0 | 1/8+ | CSIR | F | 104 | 117 | 161 | 177 | 211 | 266 | 327 | 354 | 389 | 425 | 1.24 | 1.70 | 143 | 208 | 160 |
| DM | мвмQD35Кнм | 3.5 | 1/6+ | CSIR | F | 122 | 136 | 188 | 207 | 246 | 310 | 382 | 413 | 454 | 496 | 1.24 | 1.70 | 167 | 243 | 160 |
| DF | MBFQD43KHM | 4.3 | 1/5+ | CSIR | F | 150 | 167 | 231 | 254 | 302 | 381 | 469 | 507 | 558 | 609 | 1.29 | 1.75 | 197 | 290 | 180 |
| DF | MBFQD52KHM | 4.9 | 1/5+ | CSIR | F | 171 | 191 | 263 | 289 | 344 | 434 | 535 | 578 | 636 | 694 | 1.29 | 1.75 | 224 | 330 | 180 |
| | MBLQD59KHM | 5.5 | 1/5+ | CSIR | F | 191 | 214 | 295 | 325 | 386 | 487 | 600 | 649 | 714 | 779 | 1.44 | 1.95 | 225 | 333 | 220 |
| DL | MBLQD65KHM | 6.2 | 1/4+ | CSIR | F | 216 | 241 | 333 | 366 | 435 | 549 | 677 | 732 | 805 | 878 | 1.45 | 2.00 | 252 | 366 | 220 |
| | MBLQD75KHM | 7.2 | 1/4+ | CSIR | F | 251 | 280 | 387 | 425 | 506 | 637 | 786 | 850 | 935 | 1020 | 1.50 | 2.05 | 283 | 414 | 220 |
| DO | мвоQD91Кнм | 8.8 | 3/8+ | CSIR | F | 306 | 343 | 472 | 519 | 618 | 779 | 961 | 1038 | 1142 | 1246 | 1.45 | 2.00 | 358 | 519 | 250 |
| DQ | MBQQD110KHM | 10.6 | 3/8+ | CSIR | F | 369 | 413 | 569 | 625 | 744 | 938 | 1157 | 1251 | 1376 | 1501 | 1.45 | 2.00 | 431 | 625 | 250 |
| | мвтQD128Кнм | 12.12 | 9/16+ | CSIR | F | 400 | 447 | 617 | 678 | 807 | 1017 | 1254 | 1356 | 1492 | 1627 | 1.36 | 1.90 | 499 | 714 | 450 |
| | мвтQD158Кнм | 14.5 | 3/4 | CSIR | F | 381 | 426 | 587 | 645 | 768 | 968 | 1193 | 1290 | 1419 | 1548 | 1.41 | 1.95 | 457 | 662 | 450 |
| DT | мвтQD168Кнм | 16.8 | 3/4+ | CSIR | F | 545 | 610 | 841 | 924 | 1100 | 1386 | 1709 | 1848 | 2033 | 2218 | 1.26 | 1.90 | 665 | 973 | 450 |
| | мвтQD180Кнм | 17.4 | 3/4+ | CSIR | F | 535 | 599 | 825 | 907 | 1079 | 1361 | 1678 | 1814 | 1995 | 2177 | 1.26 | 1.80 | 720 | 1008 | 450 |
| | мвтQD210Кнм | 20.4 | 3/4+ | CSIR | F | 591 | 661 | 911 | 1001 | 1191 | 1502 | 1852 | 2002 | 2202 | 2402 | 1.47 | 2.00 | 681 | 1001 | 450 |

R404a制冷压缩机技术参数

Technical Data of

QD Series R404A Refrigeration Compressor (115V-127V/60Hz)

| 机型 Style | | 气缸 容积 Displ. | 商业标称 Power HP | 电机类型 Motor Type | 冷却方式 Cooling | | Ca | pacity | (W)54.4 | | 令量 IOFCoi | ndensi | ng Ter | np. | | | 故比 W/W | Input | 功率 Power N) | 注油量 Oil Charge |
|-------------|-------------|--------------------|---------------------|-----------------------|-----------------|----------|-----|----------|------------|----------|--------------|----------|-----------------|------|------|------------|-----------|------------|-------------------|----------------------|
| | | (Cm3) | | .,,,,, | | -35 C | -30 | -25 C | -23.3 C | -20 C | -15 C | -10 C | -6.7 | ₽5 | 9 | -23.3 C | -6.7 C | -23.3 C | -6.7 C | |
| DM | MDMQD30KHM | 3.0 | 1/8+ | CSIR | F | 105 | 118 | 162 | 179 | 212 | 268 | 330 | 357 | 393 | 428 | 1.25 | 1.75 | 143 | 204 | 160 |
| DM | MDMQD35KHM | 3.5 | 1/6+ | CSIR | F | 123 | 137 | 190 | 208 | 248 | 312 | 385 | 417 | 458 | 500 | 1.25 | 1.75 | 167 | 238 | 160 |
| DF | MDFQD43KHM | 4.3 | 1/5+ | CSIR | F | 151 | 169 | 233 | 256 | 304 | 384 | 473 | 512 | 563 | 614 | 1.30 | 1.80 | 197 | 284 | 180 |
| DF | MDFQD52KHM | 4.9 | 1/5+ | CSIR | F | 172 | 192 | 265 | 292 | 347 | 437 | 539 | 583 | 641 | 700 | 1.30 | 1.80 | 224 | 324 | 180 |
| | MDLQD59KHM | 5.5 | 1/5+ | CSIR | F | 193 | 216 | 298 | 327 | 389 | 491 | 605 | 655 | 720 | 785 | 1.45 | 2.00 | 226 | 327 | 220 |
| DL | MDLQD65KHM | 6.2 | 1/4+ | CSIR | F | 218 | 243 | 336 | 369 | 439 | 553 | 682 | 738 | 812 | 885 | 1.45 | 2.00 | 254 | 369 | 220 |
| | MDLQD75KHM | 7.2 | 1/4+ | CSIR | F | 253 | 283 | 390 | 428 | 510 | 643 | 793 | 857 | 942 | 1028 | 1.50 | 2.05 | 286 | 418 | 220 |
| DO | мDQQD91Кнм | 8.8 | 3/8+ | CSIR | F | 309 | 346 | 476 | 524 | 623 | 785 | 969 | 1047 | 1152 | 1257 | 1.45 | 2.00 | 361 | 524 | 250 |
| DQ | MDQQD110KHM | 10.6 | 3/8+ | CSIR | F | 372 | 416 | 574 | 631 | 751 | 946 | 1167 | 1261 | 1388 | 1514 | 1.45 | 2.00 | 435 | 631 | 250 |
| | мртQD128Кнм | 12.12 | 9/16+ | CSIR | F | 400 | 447 | 617 | 678 | 807 | 1017 | 1254 | 1356 | 1492 | 1627 | 1.36 | 1.90 | 499 | 714 | 450 |
| | MDTQD158KHM | 14.5 | 3/4 | CSIR | F | 381 | 426 | 587 | 645 | 768 | 968 | 1193 | 1290 | 1419 | 1548 | 1.41 | 1.95 | 457 | 662 | 450 |
| DT | MDTQD168KHM | 16.8 | 3/4+ | CSIR | F | 545 | 610 | 841 | 924 | 1100 | 1386 | 1709 | 1848 | 2033 | 2218 | 1.39 | 1.90 | 665 | 973 | 450 |
| | MDTQD180KHM | 17.4 | 3/4+ | CSIR | F | 535 | 599 | 825 | 907 | 1079 | 1361 | 1678 | 1814 | 1995 | 2177 | 1.26 | 1.80 | 720 | 1008 | 450 |
| | мртQD210Кнм | 20.4 | 3/4+ | CSIR | F | 591 | 661 | 911 | 1001 | 1191 | 1502 | 1852 | 2002 | 2202 | 2402 | 1.47 | 2.00 | 681 | 1001 | 450 |

以上规格参数满足LST启动方式、如需HST,清联系本公司订制。 The above specifications are for LST starting torque, if you need HST, contact with us please.

中高背压商用系列制冷压缩机

M/HBP Commercial Series Compressor

R404A制冷压缩机技术参数

Technical Data of QD Series R404A Refrigeration Compressor (220V-240V/50Hz) QD系列 M/HBP R404A

| 机型 Style | 型 号 Model | 气缸 容积 Displ. | 商业标称 Power HP | 电机类型 Motor Type | 冷却方式 Cooling | | Ca | pacity | (W)54. | | 令量 0°FCor | ndensir | ng Ter | np. | | | 数比 W/W | | 功率 Power M) | 注油量 Oll Charge |
|-------------|--------------|--------------------|---------------------|-----------------------|-----------------|----------|------|----------|-----------|------|--------------|---------|--------|------|---------|-----------|-----------|-----------|-------------------|----------------------|
| | | (Cm3) | | 1000 | | -20 C | -15 | -10 C | -6.7 C | 큗 | £ | 5 | 7.2 | 10 | 15 C | -6.7 C | 7.2 | -6.7 C | 72 | |
| DM | HAMQD30KHM | 3.0 | 1/8 | CSIR | F | 203 | 226 | 236 | 273 | 292 | 358 | 433 | 471 | 518 | 612 | 1.90 | 2.20 | 144 | 214 | 160 |
| DM | намQD35Kнм | 3.5 | 1/6 | CSIR | F | 236 | 264 | 275 | 319 | 341 | 418 | 506 | 550 | 604 | 714 | 1.95 | 2.25 | 163 | 244 | 160 |
| DF | HAFQD43KHM | 4.3 | 1/5 | CSIR | F | 290 | 324 | 338 | 392 | 419 | 513 | 621 | 675 | 743 | 878 | 1.95 | 2.25 | 201 | 300 | 180 |
| DF | HAFQD52KHM | 4.9 | 1/5 | CSIR | F | 331 | 369 | 385 | 446 | 477 | 585 | 708 | 769 | 846 | 1000 | 1.95 | 2.25 | 229 | 342 | 180 |
| | HALQD59KHM | 5.5 | 1/5+ | CSIR | F | 371 | 414 | 432 | 501 | 535 | 656 | 794 | 864 | 950 | 1123 | 2.00 | 2.30 | 250 | 375 | 220 |
| DL | HALQD65KHM | 6.2 | 1/4 | CSIR | F | 419 | 467 | 487 | 565 | 604 | 740 | 896 | 973 | 1071 | 1265 | 2.00 | 2.30 | 282 | 423 | 220 |
| | HALQD75KHM | 7.2 | 1/4+ | CSIR | F | 486 | 543 | 565 | 656 | 701 | 859 | 1040 | 1130 | 1243 | 1470 | 2.00 | 2.30 | 328 | 491 | 220 |
| DQ | HAQQD91KHM | 8.8 | 3/8 | CSIR | F | 594 | 663 | 691 | 801 | 857 | 1050 | 1271 | 1382 | 1520 | 1796 | 1.90 | 2.20 | 422 | 628 | 250 |
| DQ | HAQQD110KHM | 10.6 | 3/8+ | CSIR | F | 716 | 799 | 832 | 965 | 1032 | 1265 | 1531 | 1664 | 1831 | 2163 | 1.90 | 2.20 | 508 | 756 | 250 |
| | натQD128Кнм | 12.12 | 9/16 | CSIR | F | 745 | 831 | 866 | 1005 | 1074 | 1316 | 1593 | 1732 | 1905 | 2252 | 1.95 | 2.26 | 515 | 766 | 450 |
| DT | натQD158Kнм | 14.5 | 5/8 | CSIR | F | 914 | 1020 | 1063 | 1233 | 1318 | 1616 | 1956 | 2126 | 2339 | 2764 | 1.90 | 2,20 | 649 | 966 | 450 |
| וט | натQD180Кнм | 17.4 | 3/4 | CSIR | F | 1032 | 1152 | 1200 | 1392 | 1488 | 1824 | 2208 | 2400 | 2640 | 3120 | 1.90 | 2.17 | 733 | 1106 | 450 |
| | натQD210Кнм | 20.4 | 3/4 | CSIR | F | 1245 | 1390 | 1448 | 1679 | 1795 | 2200 | 2663 | 2895 | 3185 | 3764 | 1.90 | 2.20 | 884 | 1316 | 450 |

R404a制冷压缩机技术参数

Technical Data of

QD Series R404A Refrigeration Compressor (208V-230V/60Hz)

| 机型 Style | 교 号 Model | 气缸 容积 Displ | 商业标称 Power HP | 电机类型 Motor Type | 冷却方式 Cooling | | Ca | ipacity | (W)54, | 制 X 1°C/13 | No. of Concession, Name of Street, or other Designation, Name of Street, or other Designation, Name of Street, | ndensir | ng Ten | np. | | | ¢ ± W/W | Input | 功 拳 Power N) | i主油 Oil Charg |
|-------------|--------------|-------------------|---------------------|-----------------------|-----------------|----------|----------|---------|-----------|---------------|--|---------|----------|------|------|-----------|------------|-----------|--------------------|---------------------|
| | | (Cm3) | | | | -20 C | -15 C | -10 | -6.7 C | -5 C | £ | 5 | 7.2 C | 10 | 15 | -6.7 C | 7.2 C | -6.7 C | 7.2 C | |
| DM | нвмQD30Кнм | 3.0 | 1/6+ | CSIR | F | 232 | 259 | 270 | 313 | 335 | 410 | 497 | 540 | 594 | 772 | 2.10 | 2.40 | 149 | 225 | 160 |
| DM | нвмQD35Kнм | 3.5 | 1/5 | CSIR | F | 271 | 302 | 315 | 365 | 391 | 479 | 580 | 630 | 693 | 901 | 2.15 | 2.45 | 170 | 257 | 160 |
| DF | нвғQD43Кнм | 4.3 | 1/5+ | CSIR | F | 333 | 372 | 387 | 449 | 480 | 588 | 712 | 774 | 851 | 1107 | 2.10 | 2.45 | 214 | 316 | 180 |
| DF | нвғQD52Кнм | 4.9 | 1/5+ | CSIR | F | 379 | 423 | 441 | 512 | 547 | 670 | 811 | 882 | 970 | 1261 | 2.10 | 2.45 | 244 | 360 | 180 |
| | HBLQD59KHM | 5.5 | 1/5+ | CSIR | F | 426 | 475 | 495 | 574 | 614 | 752 | 911 | 990 | 1089 | 1416 | 2.20 | 2.50 | 261 | 396 | 220 |
| DL | HBLQD65KHM | 6.2 | 1/4+ | CSIR | F | 480 | 536 | 558 | 647 | 692 | 848 | 1027 | 1116 | 1228 | 1596 | 2.20 | 2.50 | 294 | 446 | 220 |
| | HBLQD75KHM | 7.2 | 1/4+ | CSIR | F | 557 | 622 | 648 | 752 | 804 | 985 | 1192 | 1296 | 1426 | 1853 | 2.15 | 2.50 | 350 | 518 | 220 |
| DO | нвоQD91Кнм | 8.8 | 3/8+ | CSIR | F | 681 | 760 | 792 | 919 | 982 | 1204 | 1457 | 1584 | 1742 | 2265 | 2.10 | 2.40 | 437 | 660 | 250 |
| υQ | нвоQD110Кнм | 10.6 | 3/8+ | CSIR | F | 820 | 916 | 954 | 1107 | 1183 | 1450 | 1755 | 1908 | 2099 | 2728 | 2.10 | 2.40 | 527 | 795 | 250 |
| | нвтQD128Кнм | 12.12 | 9/16+ | CSIR | F | 819 | 914 | 953 | 1105 | 1181 | 1448 | 1753 | 1905 | 2096 | 2724 | 2.15 | 2.49 | 514 | 765 | 450 |
| DT | нвтQD158Кнм | 14.5 | 3/4 | CSIR | F | 1006 | 1123 | 1170 | 1357 | 1450 | 1778 | 2152 | 2339 | 2573 | 3345 | 2.10 | 2.42 | 646 | 967 | 450 |
| DT | нвтQD180Кнм | 17.4 | 3/4+ | CSIR | F | 1135 | 1267 | 1320 | 1531 | 1637 | 2006 | 2429 | 2640 | 2904 | 3775 | 2.10 | 2.39 | 729 | 1105 | 450 |
| | нвтQD210Кнм | 20.4 | 3/4+ | CSIR | F | 1370 | 1529 | 1593 | 1847 | 1975 | 2421 | 2930 | 3185 | 3504 | 4555 | 2.10 | 2.42 | 880 | 1316 | 450 |

R404a制冷压缩机技术参数

Technical Data of

QD Series R404A Refrigeration Compressor (115V-127V/60Hz)

| 机型 Style | 교 음 Model | 气缸 容积 Displ | 育业标称 Power HP | 电机类型 Motor Type | 冷却方式 Cooling | | Ca | pacity | (W)54. | | ♦ ■ 0 FCor | ndensir | ng Ten | np. | | 40000 | 文比 W/W | | 功率 Power W) | 注油量 Oll Charge |
|-------------|--------------|-------------------|---------------------|-----------------------|-----------------|----------|------|--------|-----------|------|---------------|---------|----------|------|------|------------------|-----------|-----------|-------------------|----------------------|
| | | (Cm3) | | | | -20 C | -15 | -10 | -6.7 C | 75 | 8 | 5 | 7.2 C | 10 | 15 | -6. 7 | 72 | -6.7 C | 7.2 C | |
| DM | номQD30Кнм | 3.0 | 1/6+ | CSIR | F | 233 | 261 | 272 | 315 | 337 | 413 | 500 | 543 | 597 | 776 | 2.10 | 2.40 | 150 | 226 | 160 |
| DM | нDMQD35Kнм | 3.5 | 1/5 | CSIR | F | 272 | 304 | 317 | 367 | 393 | 481 | 583 | 634 | 697 | 906 | 2.15 | 2.45 | 171 | 259 | 160 |
| DF | HDFQD43KHM | 4.3 | 1/5+ | CSIR | F | 335 | 374 | 389 | 451 | 483 | 592 | 716 | 778 | 856 | 1113 | 2.10 | 2.45 | 215 | 318 | 180 |
| DF | HDFQD52KHM | 4.9 | 1/5+ | CSIR | F | 381 | 426 | 443 | 514 | 550 | 674 | 816 | 887 | 976 | 1268 | 2.10 | 2.45 | 245 | 362 | 180 |
| | HDLQD59KHM | 5.5 | 1/5+ | CSIR | F | 428 | 478 | 498 | 577 | 617 | 757 | 916 | 996 | 1095 | 1424 | 2.20 | 2.50 | 262 | 398 | 220 |
| DL | HDLQD65KHM | 6.2 | 1/4+ | CSIR | F | 483 | 539 | 561 | 651 | 696 | 853 | 1032 | 1122 | 1234 | 1605 | 2.20 | 2.50 | 296 | 449 | 220 |
| | HDLQD75KHM | 7.2 | 1/4+ | CSIR | F | 560 | 626 | 652 | 756 | 808 | 990 | 1199 | 1303 | 1434 | 1864 | 2.15 | 2.50 | 352 | 521 | 220 |
| DO | HDQQD91KHM | 8.8 | 3/8+ | CSIR | F | 685 | 765 | 796 | 924 | 988 | 1211 | 1465 | 1593 | 1752 | 2278 | 2.10 | 2.40 | 440 | 664 | 250 |
| DQ | нроQD110Кнм | 10.6 | 3/8+ | CSIR | F | 825 | 921 | 959 | 1113 | 1190 | 1458 | 1765 | 1919 | 2110 | 2744 | 2.10 | 2.40 | 530 | 799 | 250 |
| | нотQD128Кнм | 12.12 | 9/16+ | CSIR | F | 819 | 914 | 953 | 1105 | 1181 | 1448 | 1753 | 1905 | 2096 | 2724 | 2.15 | 2.49 | 514 | 765 | 450 |
| DT | HDTQD158KHM | 14.5 | 3/4 | CSIR | F | 1006 | 1123 | 1170 | 1357 | 1450 | 1778 | 2152 | 2339 | 2573 | 3345 | 2.10 | 2.42 | 646 | 967 | 450 |
| וט | нртQD180Кнм | 17.4 | 3/4+ | CSIR | F | 1135 | 1267 | 1320 | 1531 | 1637 | 2006 | 2429 | 2640 | 2904 | 3775 | 2.10 | 2.39 | 729 | 1105 | 450 |
| | нотQD210Кнм | 20.4 | 3/4+ | CSIR | F | 1370 | 1529 | 1593 | 1847 | 1975 | 2421 | 2930 | 3185 | 3504 | 4555 | 2.10 | 2.42 | 880 | 1316 | 450 |

以上规格参数满足LST启动方式,如需HST,请联系本公司订制。

The above specifications are for LST starting torque, if you need HST, contact with us please.





低中背压商用系列制冷压缩机

L/MBP Commercial Series Compressor

R22制冷压缩机技术参数 Technical Data of QD Series R22 Refrigeration Compressor(220V-240V/50Hz)

QD展別 L/MBP **R22**

| | E = Model | 報 | Power HP | Major Myser Type | Marinet. Cooking | | - Ci | est, | ivise. | 10 12 12 12 | DV Con | le ait | ng Tax | np. | | COP | t # www | Property (| 9 | ilitia Oii Charpe |
|-----|-------------|-------|-------------|------------------------|---------------------|-----|------|------|--------|----------------|--------|--------|--------|------|------|------|------------|------------|-----|-------------------------|
| | | (Cm3) | | 1000 | | # | -20 | * | -82 | * | # | -20 | * | 1 | E. | -월5 | V | -81 | V | |
| DM | MANQD30EHM | 3.0 | 1/8 | CSIR | F | 78 | 35 | 117 | 128 | 181 | 181 | 245 | 258 | 284 | 310 | 1.26 | 1.75 | 103 | 74 | 180 |
| DM | MAMQD35EHM | 3.5 | 1/8 | CSIR | F | 89 | 99 | 137 | 151 | 188 | 211 | 288 | 301 | 331 | 381 | 1.25 | 1.75 | 120 | 86 | 160 |
| DF | MAFQD43EHM | 4.3 | 1/5 | CSIR | F | 109 | 122 | 168 | 185 | 231 | 259 | 351 | 370 | 407 | 444 | 1.20 | 1.70 | 154 | 109 | 180 |
| DF. | MAFQD52EHM | 4.9 | 1/5 | CSIR | F | 124 | 139 | 192 | 211 | 263 | 296 | 400 | 421 | 484 | 506 | 1.20 | 1.70 | 176 | 124 | 180 |
| | MALQD59EHM | 5.5 | 1/5+ | CSIR | F | 140 | 168 | 216 | 237 | 296 | 331 | 449 | 473 | 620 | 568 | 1.25 | 1.75 | 189 | 135 | 220 |
| DL | MALQD65EHM | 8.2 | 1/4 | CSIR | F | 157 | 176 | 243 | 287 | 333 | 373 | 607 | 633 | 687 | 640 | 1.23 | 1.70 | 217 | 157 | 220 |
| | MALQD75EHM | 7.2 | 1/4+ | CSIR | F | 183 | 204 | 282 | 310 | 387 | 433 | 588 | 619 | 681 | 743 | 2.23 | 1.70 | 252 | 182 | 220 |
| DQ | MAQQD91EHM | 8.8 | 3/8 | CSIR | F | 202 | 227 | 312 | 343 | 429 | 480 | 652 | 888 | 755 | 824 | 1.20 | 1.70 | 286 | 202 | 260 |
| DQ | MAQQD110EHM | 10.6 | 3/8+ | CSIR | F | 219 | 245 | 338 | 371 | 464 | 519 | 705 | 742 | 816 | 890 | 1.20 | 1.70 | 309 | 218 | 260 |
| | MATQD128EHM | 12.12 | 9/18 | CSIR | F | 250 | 280 | 386 | 424 | 530 | 594 | 806 | 848 | 933 | 1018 | 1.24 | 1.70 | 342 | 260 | 450 |
| | MATQD158EHM | 14.5 | 5/8 | CSIR | F | 299 | 336 | 482 | 508 | 634 | 711 | 964 | 1015 | 1117 | 1218 | 1.18 | 1.68 | 490 | 302 | 450 |
| DT | MATQD168EHM | 16.8 | 3/4 | CSIR | F | 347 | 388 | 636 | 688 | 735 | 823 | 1117 | 1176 | 1294 | 1411 | 1.26 | 1.72 | 467 | 342 | 450 |
| | MATQD180EHM | 17.4 | 3/4 | CSIR | F | 359 | 402 | 564 | 609 | 761 | 863 | 1157 | 1218 | 1340 | 1462 | 1.24 | 1.74 | 491 | 350 | 450 |
| | MATQD210EHM | 20.4 | 3/4 | CSIR | F | 421 | 471 | 650 | 714 | 893 | 1000 | 1357 | 1428 | 1571 | 1714 | 1.34 | 1.80 | 533 | 397 | 450 |

R22制冷压缩机技术参数

Technical Data of

QD Series R22 Refrigeration Compressor (208V-230V/60Hz)

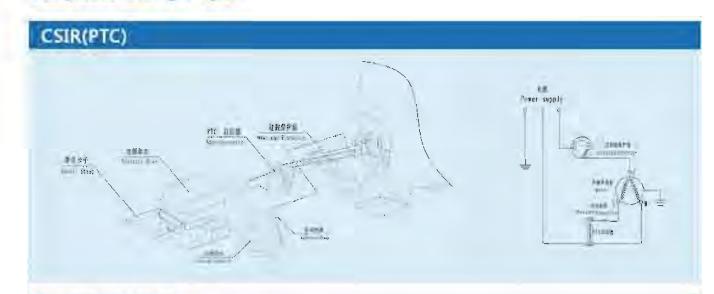
| STYM | M = Model | 事業 | Power | Motor Types | Ninderst Cooling | | C | pecity | (W)SC | TC/13 | or E | ulensi | ng Te: | ne, | | COP | ww. | Trois | To a little of the little of t | Hillian Cli Charge |
|------|-------------|--------|-------|----------------|---------------------|-----|-----|--------|-------|-------|------|--------|--------|------|------|------|------|-------|--|--------------------------|
| | | (Ca13) | | No. of | | 쾓 | * | 쾓 | - 192 | * | 世 | # | ¥ | ŧ | - | -월3 | ¥ | ų, | 型 | |
| DM | MBMOD30EHM | 3.0 | 1/84 | CSIR | E | 91 | 102 | 141 | 155 | 186 | 232 | 294 | 310 | 341 | 372 | 1.34 | 1.80 | 116 | 172 | 160 |
| DINI | мвмQD35Енм | 3.5 | 1/6+ | CSIR | F | 107 | 119 | 164 | 181 | 217 | 271 | 343 | 361 | 397 | 433 | 1.34 | 1.80 | 135 | 201 | 160 |
| DF | мвFQD43Eнм | 4.3 | 1/5+ | CSIR | F | 131 | 146 | 202 | 222 | 266 | 333 | 422 | 444 | 488 | 533 | 1.30 | 1.80 | 171 | 247 | 180 |
| DF | MBFQD52EHM | 4.9 | 1/5+ | CSIR | F | 149 | 167 | 230 | 253 | 303 | 379 | 480 | 506 | 556 | 607 | 1.35 | 1.90 | 187 | 266 | 180 |
| | MBLQD59EHM | 5.5 | 1/5+ | CSIR | F | 167 | 187 | 258 | 284 | 341 | 428 | 539 | 588 | 624 | 681 | 1.30 | 1.80 | 218 | 315 | 220 |
| DL | MBLQD65EHM | 8.2 | 1/4+ | CSIR | F | 189 | 211 | 291 | 320 | 384 | 480 | 608 | 640 | 704 | 768 | 1.35 | 1.90 | 237 | 337 | 220 |
| | MBLQD75EHM | 7.2 | 1/4+ | CSIR | F | 219 | 245 | 338 | 372 | 446 | 557 | 706 | 743 | 817 | 892 | 1.35 | 1.90 | 275 | 391 | 220 |
| DO | мвоQD91Eнм | 8.8 | 3/8+ | CSIR | F | 243 | 272 | 375 | 412 | 494 | 618 | 782 | 824 | 906 | 988 | 1.32 | 1.80 | 312 | 458 | 250 |
| ьQ | мвоQD110Енм | 10.6 | 3/8+ | CSIR | F | 263 | 294 | 405 | 445 | 534 | 668 | 846 | 890 | 979 | 1068 | 1.30 | 2.00 | 342 | 445 | 260 |
| | мвтQD128Енм | 12.12 | 9/16+ | ÇŞIR | F | 300 | 336 | 463 | 509 | 611 | 784 | 967 | 1018 | 1120 | 1222 | 1.32 | 1.80 | 386 | 566 | 460 |
| | мвтQD158Енм | 14.5 | 3/4 | CSIR | F | 359 | 402 | 554 | 609 | 731 | 914 | 1157 | 1218 | 1340 | 1482 | 1.30 | 1.80 | 468 | 677 | 450 |
| DT | мвтQD168Енм | 16.8 | 3/4+ | CSIR | F | 416 | 466 | 842 | 706 | 847 | 1058 | 1341 | 1411 | 1552 | 1893 | 1.30 | 1.80 | 543 | 784 | 450 |
| | мвтQD180Енм | 17.4 | 3/4+ | CSIR | F | 431 | 482 | 665 | 731 | 877 | 1096 | 1389 | 1462 | 1608 | 1754 | 1.36 | 1.90 | 537 | 769 | 450 |
| | мвтQD210Енм | 20.4 | 3/4+ | CSIR | F | 506 | 565 | 780 | 857 | 1028 | 1285 | 1628 | 1714 | 1885 | 2056 | 1.43 | 1.93 | 599 | 888 | 450 |

R22制冷压缩机技术参数

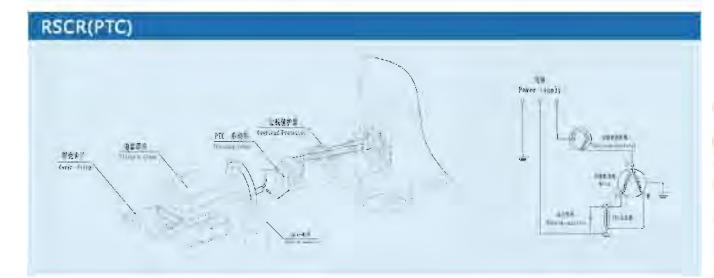
Technical Data of QD Series R22 Refrigeration Compressor (115V-127V/60Hz)

| FL SE Skyle | W -5- | "SÅL PPEL Dispu | RESERVED TO THE PERSON NAMED TO THE PERSON NAM | Motor Type | NAPEST | | Ci | coci ty | Wist | 10/13 | OFCO | ndensi | ng Tes | mo, | | CO | K ± | French A | ID III Power K) | HE CO |
|----------------|-------------|-----------------------|--|---------------|--------|-----|-----|----------------|------|-------|------|--------|--------|------|------|------|------|-------------|-----------------------|-------|
| | | (Cm3) | | 100 | | ₽ | 7 | * | 팓 | 20 | 쾧 | 쾧 | ť | | - | 문화 | ¥ | 要 | 퇃 | |
| DΜ | момQD30Енм | 3.0 | 1/8+ | CSIR | | 91 | 102 | 141 | 156 | 188 | 217 | 294 | 310 | 361 | 372 | 1.34 | 1.80 | 110 | 177 | 180 |
| DIM | MDMQD35EHM | 3.5 | 1/8+ | CSIR | F | 107 | 118 | 184 | 181 | 217 | 253 | 343 | 351 | 397 | 433 | 1.54 | 1.85 | 135 | 201 | 183 |
| DF | MDFQD43EHM | 4.3 | 1/5+ | CSIR | F | 131 | 146 | 202 | 222 | 266 | 311 | 422 | 444 | 488 | 533 | 1.30 | 1.80 | 171 | 247 | 180 |
| DF | MDFQD52EHM | 4.9 | 1/5+ | CSIR | F | 149 | 167 | 230 | 253 | 303 | 354 | 480 | 506 | 556 | 607 | 1.35 | 1.90 | 187 | 266 | 180 |
| | MDLQD59EHM | 5.5 | 1/5+ | CSIR | F | 167 | 187 | 258 | 284 | 341 | 397 | 639 | 668 | 624 | 681 | 1.30 | 1.80 | 218 | 315 | 220 |
| DL | MDLQD65EHM | 6.2 | 1/4+ | CSIR | F | 189 | 211 | 291 | 320 | 384 | 448 | 608 | 840 | 704 | 768 | 1.35 | 1.90 | 237 | 337 | 220 |
| | MDLQD75EHM | 7.2 | 1/4+ | CSIR | F | 219 | 245 | 338 | 372 | 448 | 520 | 708 | 743 | 817 | 892 | 1.35 | 1.90 | 275 | 391 | 220 |
| DO | MDQQD91EHM | 8.8 | 3/8+ | CSIR | F | 243 | 272 | 375 | 412 | 494 | 577 | 782 | 824 | 906 | 988 | 1.32 | 1.80 | 312 | 458 | 250 |
| υQ | MDQQD110EHM | 10.6 | 3/8+ | CSIR | F | 263 | 294 | 405 | 445 | 534 | 623 | 846 | 890 | 979 | 1068 | 1.30 | 2.00 | 342 | 445 | 250 |
| | MDTQD128EHM | 12.12 | 9/16+ | CSIR | F | 300 | 336 | 463 | 509 | 611 | 713 | 967 | 1018 | 1120 | 1222 | 1.32 | 1.80 | 386 | 566 | 450 |
| | MDTQD158EHM | 14.5 | 3/4 | CSIR | F | 359 | 402 | 554 | 609 | 731 | 853 | 1157 | 1218 | 1340 | 1462 | 1.30 | 1.80 | 468 | 877 | 450 |
| DT | MDTQD168EHM | 16.8 | 3/4+ | CSIR | F | 416 | 466 | 642 | 706 | 847 | 988 | 1341 | 1411 | 1552 | 1693 | 1.30 | 1.80 | 543 | 784 | 450 |
| | MDTQD180EHM | 17.4 | 3/4+ | CSIR | F | 431 | 482 | 665 | 731 | 877 | 1023 | 1389 | 1462 | 1608 | 1754 | 1.36 | 1.90 | 537 | 769 | 450 |
| | мотQD210Енм | 20.4 | 3/4+ | CSIR | F | 506 | 565 | 780 | 857 | 1028 | 1200 | 1628 | 1714 | 1885 | 2056 | 1.43 | 1.93 | 599 | 888 | 450 |

Compressor Wiring Diagram

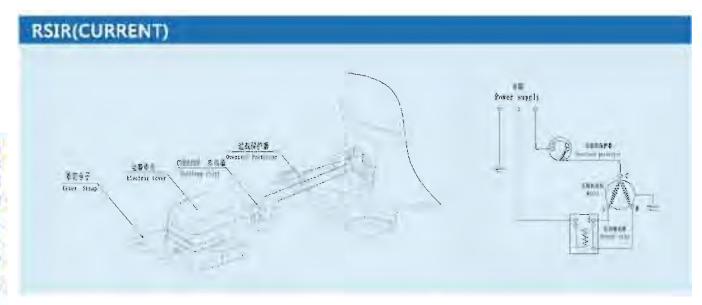




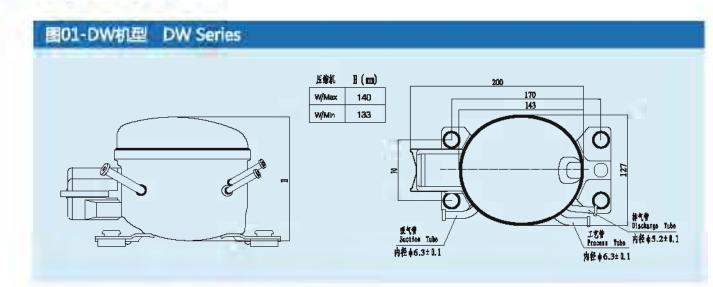


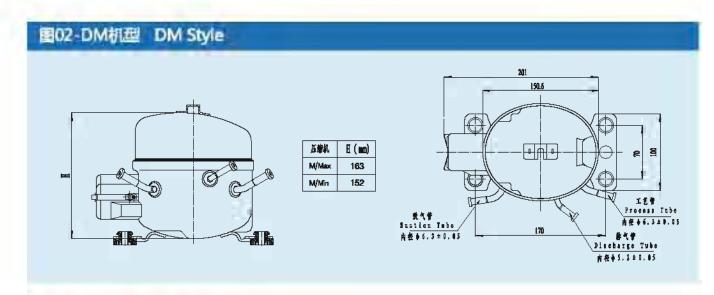


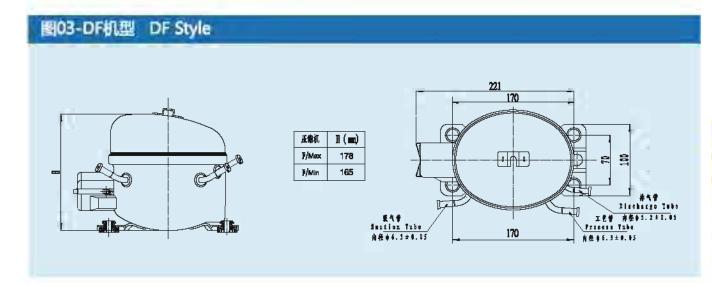
RSIR(CURRENT) ta Power same Floring Cove



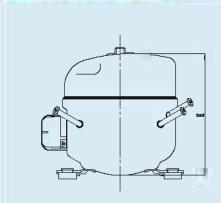
压缩机外形尺寸 Compressor Dimensions

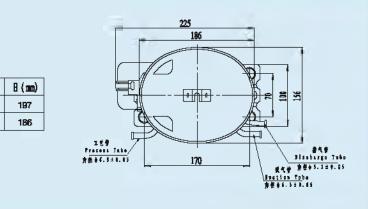


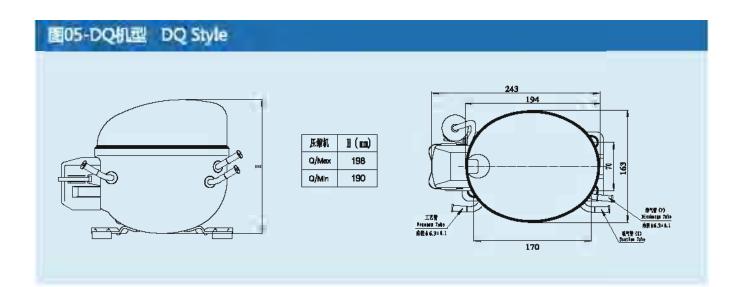




25



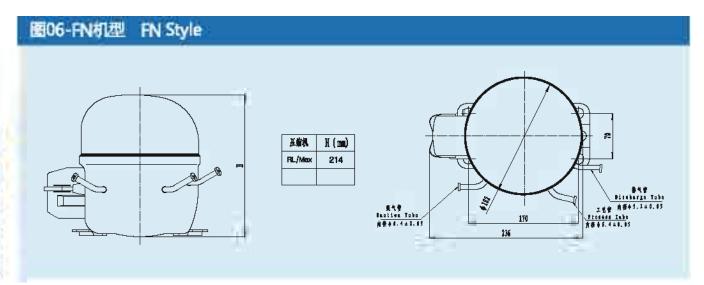




压缩机

L/Max

L/Min



直流压缩机

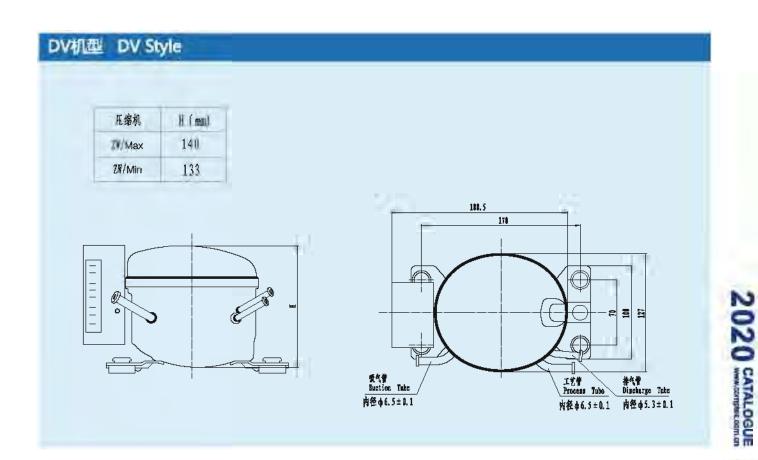
DV compressor



R134a直流压缩机技术参数

Technical Data of DV series R134a Compressor(12/24V)

| | - | and the same | 1698 | 100 | - | Off Capa | city. | tiones. | Efficiency | Tomas . | 100 |
|--------|-------------------|-------------------------|----------------------|------|-------|-----------|---------------|---------|------------|-----------------|--------------|
| Serial | Madei | AMOUNT. Cooling Type | Clauscement (om2) | | | JT (ASI U | | COR | ESR | Dicharge (m) | Power Supply |
| | | | 1000 | | W | Kalli | Buvi | | | 190 | _ |
| | | | | 2000 | 44.5 | 38.3 | 151,7 | 1.08 | 3.7 | | |
| | LZWDV25HHK | | | 2500 | 54.5 | 46.9 | 185.8 | 1.05 | 3.6 | | |
| | LZYYDYZSHIK | | 2.5 | 3000 | 63.5 | 54.6 | 216.5 | 1.06 | 3.6 | | |
| | | | | 3500 | 73.3 | 63.0 | 250.0 | 1.04 | 3.5 | | |
| | | | | 2000 | 52.6 | 45.2 | 179.4 | 1.04 | 3.5 | | |
| DV | 1 71450 000111114 | F | | 2500 | 64.8 | 55.7 | 221.0 | 1.06 | 3.6 | 460 | 12-24V(DV) |
| D¥ | LZWDV30HHK | 「 | 3.0 | 3000 | 76 | 65.4 | 2 59.2 | 1.06 | 3.6 | 160 | 12-244(DV) |
| | | | | 3500 | 88 | 75.7 | 300.1 | 1.04 | 3.5 | | |
| | | | | 2000 | 61.2 | 52.6 | 208.7 | 1.08 | 3.7 | | |
| | | | | 2500 | 73.4 | 63.1 | 250.3 | 1.06 | 3.6 | | |
| | LZWDV35HHK | | 3.5 | 3000 | 87.6 | 75.3 | 298.7 | 1.06 | 3.6 | | |
| | | | | 3500 | 102.3 | 88.0 | 348.8 | 1.05 | 3.6 | | |

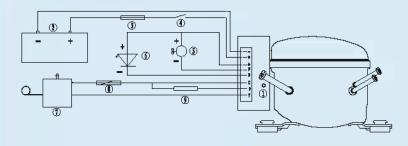


直流压缩机安装说明

DV Compressor Instruction

控制器接线图 Electronic Unit Wiring Diagram

图1



- ① 葉丝钉Screw
- ① 电池 Battery
- ③ 保险丝 Fuse
- ① 主开关 Main Switch
- ③ 风扇 DV Fan
- (I) LEDY LED
- ① 温控 Thermostar
- ⑤ 整建电阻Resistor for presetting speed
- ⑨ 电池保护电阻

Resistor for presetting battery protection voltage

控制器使用说明

- 1、此控制器能自动适应双电压即直流12V和24V电源输入系统,直流12V系统时最大输入电压为17V,24V系统时最大输入电压为31.5V。控制器工作环境温度不大于60℃;当控制器外壳温度过高时将停止压缩机而产生温度过高保护。
- 2、安装方式:如图1所示,将控制器三相输出插件紧插在压缩机的连接线端上,控制器套入压缩机的装卡片后拧紧螺钉①.
- 3、电源连接:如图1所示。
- a、控制器的电源输入线直接连接至电池的正负极②,控制器的(-)极连至电池的负极;控制器的(+)极连至电池的正极,否则控制器 将不能正常工作,控制器具有电源反接保护。
- b、为了保护装置,必须在正电源连线中接入一个保险丝③,并尽可能靠近电池的正输出极,LZWQD25HHOZ,LZWQD30HHOZ和LZWQD35HHOZ压缩机推荐12V系统采用15A,24V系统采用7.5A。
 - c、如果加入主开关(4),则LZWQD25HHOZ,LZWQD30HHOZ和LZWQD35HHOZ压缩机开关的最小通断电流值大于20A。
 - d、电源线的选择(线径及长度)可参照表2,否则会因电源连线上的电压降影响到控制器的电池保护点的设置值。
- 4、电池的保护:如图1所示
 - a、控制器通过检测输入极(+)和(-)之间的电压值来确定停止压缩机及重启压缩机,用于保护不同的供电电池。
 - b、标准电池的保护设备推荐值见表3;其他电压的设定可通过调节控制器的端子(C)和(F)的连接电阻(B),具体数值参照表1。
- 5、温度开关:如图1所示。
 - a、温度开关⑦连接在控制器的C、T端,如果中间不连接任何电阻,则当温度开关闭合时压缩机的运行速度为2000rpm。
 - b、其他压缩机的设定转速可通过电阻③来调节电流(mA)来获得,具体电阻数值参照表4。
- 6、外接风扇:如图1所示。
- a、控制器的端子(+)和(F)之间可接入一个12V的直流风扇⑤,风扇的正极连接控制器的(+)端,负极连接控制器的(F)端。当控制器的输入 电压超过12V时,端子(+)和(F)之间输出的值总是保持12V。不管输入电压系统是12V还是24V,风扇必须是12V的直流风扇。
 - b、控制器可持续输出0.5A的风扇驱动能力。
- 7、外接LED显示:如图1所示。
- A、控制器的端子(+)和(D)之间可接入一个10mA的LED®用于显示故障,LED的阳极连接控制器的(+)端,阴极连接控制器的(D)端。
- b、当发生故障时,LED每3秒循环,在每个循环中连续闪烁,根据不同的故障闪烁不同的次数,每次闪烁为0.2秒,持续增值3分钟,具体代码和闪烁次数见表5。

Electronic Unit Specification

1. The electronic unit is a dual voltage device. This means that the same unit can be used in both 12V and 24V power supply systems, maximum voltage is 17V for a 12V system and 31.5V for a 24V system. Maximum ambient temperature is 60°C. The electronic unit has a built-in thermal protection which is actuated and stops compressor operation if the electronic unit temperature gets too high.

2. Installation (Fig.1)

Connect the terminal plug from the electronic unit to the compressor terminal. Mount the electronic unit on the compressor by snapping the cover over the screw head(1).

- 3. Power supply (Fig.1)
- a. The electronic unit must always be connected directly to the battery poles②, connect the plus to (+) and the minus to () , otherwise the electronic unit will not work. The electronic unit is protected against reverse battery connection.
- b. For protection of the installation, a fuse ③ must be mounted in the (+) cable as close to the battery as possible. 15A fuse for 12V and 7.5A fuse for 24V circuits are recommended for model LZWQD25HHOZ , LZWQD30HHOZ and LZWQD35HHOZ.
- c. If a main switch (4) is used, model LZWQD25HHOZ , LZWQD30HHOZ and LZWQD35HHOZ should be rated to a current of min.20A.
- d. The wire dimensions in Table.2 must be observed. Avoid extra junctions in the power supply system to prevent voltage drop from affecting the battery protection setting.
- 4. Battery protection (Fig.1)
- a. The compressor is stopped and re-started again according to the decided voltage limits measured on the (+) and () terminals of the electronic unit.
- b. The standard settings for 12V and 24V power supply system appear from Table.3.Other setting (Table.1) are optional if a connection which includes a resistor (9) is established between terminals C and F.
- 5. Thermostat switch (Fig.1)
- a. The thermostat@is connected between the terminals C and T. Without any resistor in the control circuit, the compressor with electronic unit will run with a fixed speed of 2000 rpm when the thermostat is Switched On .
- b. Other fixed compressor speeds in the range between 2000 and 3500 rpm can be obtained when a resistor (§) use installed to adjust the Voltage (V) of the control circuit. Resistor values for various motor Speeds appear from Table.4.
- 6. Fan (Optional, Fig.1)
- a. A fan ⑤can be connected between the terminals (+)and(F).Connect the plus to(+)and the minus to (F)-Since the output Voltage between the terminals(+)and(F)is always regulated to 12V, a 12V fan must be used for 12V and 24V power supply systems.
- b. The fan Output can supply a continuous current of 0.5A. A higher current draw is allowed for 2 seconds during start.
- 7. LED (Optional, Fig.1)
 - a. A 10mA light emitting diode (LED)@can be connected between the terminals(+)and(D).
- b. In case the electronic unit records an operational error, the diode will flash a number of times. The number of flashes depends on what kind of operational error was recorded. Each flash will last 1/5 second. After the actual number of flashes there will be a delay with no fashes, so that the sequence for each error recording is repeated every 3 minutes.

注意事项:

- 1、控制器通电前,请仔细阅读说明书,并检查连接线是否正确,不正确的连接可能损坏控制器
- 2、控制器输入电压值不能大于直流35V。

Notes:

- 1. Power electronic Unit please read the manual :and check the connection is correct ,incorrect connection may damage controller.
- 2. Electronic Unit can not be greater than the value of the input voltage 35V.

2020





工作电压设定表(表1)

Optional battery protection settings(Table 1)

| 外接电源 Resistor (9)KQ | 12V停机值 12V cut-out V | 12V开机值 12V cut∹in V | 12V高压停机值 12V Max cut~out V | 24V停机值 24V cut-out V | 24V开机值 24V cut∹in V | 24V高压停机值 24V Max cut~out V |
|---------------------------|-------------------------|------------------------|----------------------------------|-------------------------|------------------------|----------------------------------|
| 0.0 | 9.6 | 10.9 | 17.0 | 21.3 | 22.7 | 31.5 |
| 1.6 | 9.7 | 11.0 | 17.0 | 21.5 | 22.9 | 31.5 |
| 2.4 | 9.9 | 11.1 | 17.0 | 21.8 | 23.2 | 31.5 |
| 3.6 | 10.0 | 11.3 | 17.0 | 22.0 | 23.4 | 31.5 |
| 4.7 | 10.1 | 11.4 | 17.0 | 22.3 | 23.7 | 31.5 |
| 6.2 | 10.2 | 11.5 | 17.0 | 22.5 | 23.9 | 31.5 |
| 8.2 | 10.4 | 11.7 | 17.0 | 22.8 | 24.2 | 31.5 |
| 11.0 | 10.5 | 11.8 | 17.0 | 23.0 | 24.5 | 31.5 |
| 14.0 | 10.6 | 11.9 | 17.0 | 23.3 | 24.7 | 31.5 |
| 18.0 | 10.8 | 12.0 | 17.0 | 23.6 | 25.0 | 31.5 |
| 24.0 | 10.9 | 12.2 | 17.0 | 23.8 | 25.2 | 31.5 |
| 33.0 | 11.0 | 12.3 | 17.0 | 24.1 | 25.5 | 31.5 |
| 47.0 | 11.1 | 12.4 | 17.0 | 24.3 | 25.7 | 31.5 |
| 82.0 | 11.3 | 12.5 | 17.0 | 24.6 | 26.0 | 31.5 |
| 220.0 | 9.6 | 10.9 | 17.0 | 21.3 | 22.7 | 31.5 |

电源进线推荐(表2)

Wire dimensions(Table 2)

| 线号 | 线径 Cross setten | 12V最大长度Max Length 12V DC | | 24V最大长度Max Length 24V DC | |
|-----------|-----------------------|--------------------------|-----|--------------------------|----|
| AWG Guage | Cross setion (mm2) | ħ | m | ft | m |
| 13 | 2.5 | 8 | 2.5 | 16 | 5 |
| 12 | 4 | 13 | 4 | 26 | 8 |
| 10 | 6 | 20 | 6 | 39 | 12 |
| 8 | 10 | 23 | 10 | 66 | 20 |

标准电池保护设定推荐表(表3)

Standard battery protection settings(Table 3)

| 12V停机值 | 12 Ⅴ开机值 | 24V停机值 | 24V开机值 |
|---------------|----------------------|---------------|--------------|
| 12V cut-out V | 12 Ⅴ cut−in Ⅴ | 24V cut-out V | 24V cut-in V |
| 10.4 | 11.7 | 22.8 | |

速度设定表(表4) Compressor speed settings(Table 4)

| 压缩机转速Motor speed(rpm) | C/T(8)间电阻C/T Resistor(8) □ | C/T(8)间电阻C/T current mA |
|-----------------------|----------------------------|-------------------------|
| 2000 | 0 | 0.87-1.02 |
| 2100 | 51 | 1.02-1.17 |
| 2200 | 100 | 1.17–1.32 |
| 2300 | 150 | 1.32-1.48 |
| 2400 | 200 | 1.48-1.63 |
| 2500 | 277 | 1.63-1.78 |
| 2600 | 330 | 1.78–1.93 |
| 2700 | 400 | 1.93-2.08 |
| 2800 | 490 | 2.08-2.24 |
| 2900 | 586 | 2.24-2.39 |
| 3000 | 692 | 2.39-2.54 |
| 3100 | 816 | 2.54-2.69 |
| 3200 | 963 | 2.69-2.84 |
| 3300 | 1137 | 2.84-3.0 |
| 3400 | 1331 | 3.0-3.15 |
| 3500 | 1523 | 3.15-3.61 |
| Stop | >3000 | 3.61-5 |

故障类型(表5)

Error Type (table 5)

| 闪烁次数 Number of Flashes | 故障类型Error Type |
|---------------------------|--|
| 1 | 电压故障一输入电压处于设定的范围之外。 Battery protection cut-out(The voltage is outside the cut-out setting) |
| 2 | 风扇电流故障──风扇电流端输出电流大于1A。 Fan over −current cut−out(The fan loads the electronic unit with more than 1A) |
| 3 | 压缩机启动故障一压缩机电机堵转或系统压力太大(>6kg/cm3) Motor start error (The rotor is blocked or the differential pressure in the refrigeration system is too hign(>6kg/cm3)) |
| 4 | 压缩机最小速度故障压缩机负荷过大或电机的转速过小。 Minimum motor speed error (if the refrigeration system is too heavily loaded,the motor can not maintain minimum speed 1850 rpm or controller can not find the rotor position) |
| 5 | 控制器温度故障—-控制器外壳温度太高(>75℃) The rmal cut−out of electronic unit (if the refrigeration system had too heavily loaded, or if the ambient temperature is high,the electronic unit will run too hot (case temperature>75℃)) |
| 6 | 控制器硬件故障一控制器检测到不正常的参数。 Controller hardware failure(Controller detects abnormal parameters) |

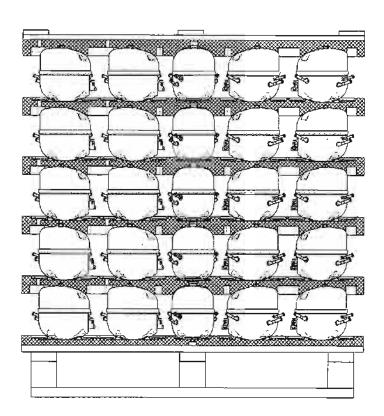




包装数据 Packing List

纸箱、木托包装数据 The Packing Details for Carton &Plywood Pallet

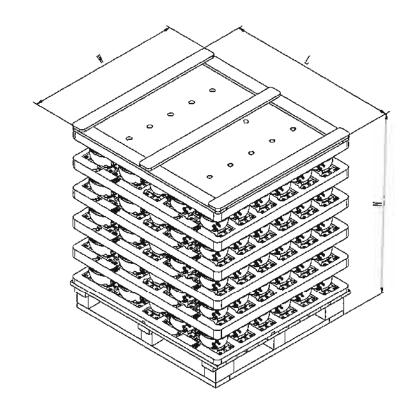
| Projecti Bellies | qtyrt.t PSG | AR/A N.W.PC Kris | G.W./PC k.cs | MMRT Carton Stre CM | ARTACYT PLT Size CAT | PCS/LAYER |
|---------------------|----------------|------------------------|-----------------|---------------------------|----------------------------|-----------|
| DW | 125/150 | 4.3-4.4 | 4.5-4.6 | 25.5*17*17 | 110*110*100/117 | 25 |
| DM | 125/150 | 5.1-5.3 | 5.4-5.6 | 25.5*17*19 | 110*110*110/129 | 25 |
| DF | 100/125 | 6.7-7.0 | 7.0-7.3 | 25.5*18*20.5 | 110*110*97/117 | 25 |
| DL | 100/125 | 8.6-9.1 | 8.9-9.4 | 25.5*18*23 | 110*110*107/129 | 25 |
| DQ | 80/100 | 9.6-10.3 | 9.9-10.6 | 28.8*19.8*22.5 | 110*110*105/127 | 20 |
| FN | 80/100 | 8.6-9.5 | 8.9-9.8 | 27*20*24 | 110*110*111/135 | 20 |
| DV | 125/150 | 4.5-4.6 | 4.7-4.8 | 25.5*16.5*16 | 110*110*95/111 | 25 |



泡沫薄膜缠绕包装数据

The Packing Details for Foam Pallet

| Propert Berles | QTYPLT PSC | 序置/向 N.W.PC MOS | #ABRU PLT Sze CM | E/IR POSILAYER |
|-------------------|---------------|-----------------------|------------------------|-------------------|
| DW | 168/180 | 4.3-4.4 | 106*96*102/117 | 28/30 |
| DM | 140/168 | 5.1-5.3 | 106*96*107/123 | 28 |
| DF | 96/120 | 6.7-7.0 | 114*95*93/113 | 24 |
| DL | 96/120 | 8.6-9.1 | 114*95*102/124 | 24 |
| DQ | 96/120 | 9.6-10.3 | 114*95*100/123 | 24 |
| FN | 80/100 | 8.6-9.5 | 100*100*103/125 | 20 |



RELAYS

General Purpose Relays-8400 Series

This product feature quick connect terminals with universal mounting break away tabs





Potential Ralays

This product Relay has SPST NC configurations and offers a variety of mounting positions.

| | • | Ψ. | | | | |
|-----------|------------------|------|-----|----------|-----|---------------|
| CARLOS NO | rout Voltives | FEE. | HUP | DROP-GUT | UOW | ORDINAL STATE |
| CTPR063 | 168 | 140 | 153 | 45 | EA | 1 |
| CTPR084 | 395 | 242 | 272 | 140 | EA | 1 |
| CTPR066 | 332 | 171 | 184 | 90 | EA | 1 |
| CTPR088 | 395 | 223 | 252 | 130 | EA | 1 |
| CTPR067 | 420 | 300 | 328 | 121 | EA | 1 |
| CTPR068 | 602 | 314 | 342 | 185 | EA | 1 |
| CTPR069 | 395 | 180 | 195 | 105 | EA | 1 |



General Purpose Switching Relays

This Switching Relay has quick connect terminals for termination. The base is designed for easy replacement of competitive rekays.

CT-90340

| CATALOG MIL | 11 15 15 15 | THE REAL PROPERTY. | - | 4 DOM: DO | COLUMN TWO |
|-------------|-------------|--------------------|-------|-----------|------------|
| CT-90340 | 24 VAC | POWER | POWER | EA | 1 |
| CT-90341 | 110/120 | POWER | POWER | EA | 1 |
| CT-90342 | 208/240 | POWER | POWER | EA | 1 |

STARTERS

Mars AllStart Hard Start Device

Feature:

· Maximum Starting Torquel More Than 20% Faster Starts

*EasyTwo Wire Installation Recycles Instantky Individually package

| PART NO. | CROSS REFERENCE | MARS REPLACEMEN |
|----------|-----------------|-----------------|
| тс-то в | KICKSTART | 32708 |

| packaged with wiring instructions | | | | |
|-----------------------------------|-------|--|--|--|
| ROSS REFERENCE MARS REPLACEMENT | | | | |
| KICKSTART | 32708 | | | |
| SUPCO | 32708 | | | |
| WATSCO 32708 | | | | |

| CT-SPP8 CT-WSX-1 | SUPCO WATSCO | 32708 32708 | 9 |
|---------------------|-----------------|----------------|-----------|
| MASS NO. | MOOD NO | jų. | VIDET MAR |
| 32706 | AliBlat | EA. | 115-2779 |

Mars Combination Startura

Feature:
•Factory wired Wiring diagram on the product label
•Compact design

· Universal application reduces inventory

| PART NO. | CROSS REFERENCE | MARS REPLACEMENT |
|-------------|-----------------|------------------|
| CT-HS 410 | A | 32741 |
| CT-HS 810 | GEMLINE | 32781 |
| CT-HS 210 | | 32725 |
| CT-600-410 | | 32741 |
| CT-600-810 | ROBER TSHAW | 32781 |
| CT-CT-800-2 | 210 | 32725 |
| CT-RC0 410 | | 32741 |
| CT-RCO 810 | SUPCO | 32781 |
| CT_BCC 240 | aurco | 92725 |



| MANUS INCL. | MONES NO. | HONSONOMES | VOOTANK. |
|-------------|------------|------------|----------|
| 32741 | CT-MCII 41 | V46V3 | 1167 |
| 32781 | CT-MCS 81 | 1/12/01/5 | 115V |
| 32725 | CT-MCS 25 | 1/2 | 1157 |

Mars Motor Torque Multiplier

Feature:

·Totally solid state integated designiFast, easy two wire installation

*Three mounting options; Clip, screw,or capacitor bracket

•Individually packaged

| · | | |
|------------|-----------------|------------------|
| PART NO. | CROSS REFERENCE | MARS REPLACEMENT |
| CT-HS 600 | GEMLINE | 32701 |
| CT-HS 600 | | 32702 |
| CT-800-052 | ROBERTSHAW | 32702 |
| C⊺-800-057 | KUBER I SHAW | 32701 |
| CT-SPP5 | | 32701 |
| CT-SPP6 | SUPCO | 32702 |



CT-ADM-1

| MARS NO | MODEL NG | HORSIPONES | NOT MAKE |
|---------|----------|------------|----------|
| 32701 | CT-100 | 8 to 8 | 2777 |
| 82702 | CT-200 | % to 10 | 277V |

PP 1100 relay

Model:1/8HP 1/6HP 1/5HP 1/4HP 1/3HP 1/2HP Power supply:110V/60Hz 220V/50Hz

Model:1/8HP 1/6HP 1/5HP 1/4HP 1/3HP 1/2HP Power supply:110V/60Hz 220V/50Hz



JB series overload

PTC series relay

Model:1pin 2pins 3pins 4pins Power supply:110V 220V

IC-4 series relay

Model:1pin 2pins 3pins 4pins Power supply:110V 220V



Danfoss long relay

Model:1/8HP 1/6HP 1/5HP 1/4HP 1/3HP 1/2HP Power supply:110V/60Hz 220V/50Hz



ICG-1 Relay

Power supply:110V/60Hz 220V/50Hz





Danfoss short relay

Model:1/8HP 1/6HP 1/5HP 1/4HP 1/3HP 1/2HP Power supply:110V/60Hz 220V/50Hz



4TM overload

Model: 1/8HP 1/6HP 1/5HP 1/4HP 1/3HP 1/2HP Power supply:110V/60Hz 220V/50Hz



JQ series relay

Model:1/8HP 1/6HP 1/5HP 1/4HP 1/3HP 1/2HP Power supply:110V/60Hz 220V/50Hz



RP sereis relay

Power supply:110V/60Hz 220V/50Hz



Model:1/8HP 1/6HP 1/5HP 1/4HP 1/3HP 1/2HP





CT-ADB-1

CT-ADB-2



Adjustable Delay on Break

Adjustable Delay on Break

w/Wire Leads



EΑ



Output Application









TIME DELAYS



CT-ADM-2





AdjustableDelay on Break Timer

| EXCUSED NO. | 2000000 | LANS | Section (March |
|-------------|---------------------------|------|----------------|
| CT-ADM-1 | Adjustable Delay on Break | EA | 1 |
| CT-ADM-2 | Adjustable Delay on Break | EA | 1 |
| | w/Wire Leads | | |





Hermetic Piston Refrigerant Compressor Screw Connection Type



Screw thread connection type

Refrigerant: R404a/R407

With electron box



and contempts bearthwe



Beltsperent: Fl404e/Fl407

Middle and Hight temperature

| | Huell | Honor | Chamberson | | handgen | ntan Casas | By 61:1010 | Rettild @5 | Let'C Good | rama.(w) | ni Own | Weigh |
|---------------|-----------|------------|------------|-------------------|---------|------------|------------|------------|------------|--------------|--------|-------|
| Refolgenaci | Hotel | Power(HJP) | (ant)rev) | 200 | 一從 | -19TC | 145 | #C +321 | 77.2°C | +15C 1597 | (001) | (HD) |
| | CTHAN | - 2 | 44 | | 1379* | 1860 | 2580 | 4370 | 5677 | 8110 | | 31 |
| | CTHOZK | 2.5 | 52 | 220-240V/1PH/50Hz | 1508* | 2280 | 5240 | 5400 | 7146 | 9320 | 4500 | 33 |
| Γ | CTH58K | 3 | 58.2 | 208-230V/1PH/60Hz | 1635* | 2390 | 3310 | 5720 | 7967 | 10240 | 1500 | 34 |
| R404a R407 | CTH62K | 3 | 62.7 | | 1998* | 2970 | 3960 | 6420 | 8613 | 11540 | | 34 |
| | CTH3-44K | 2 | 44 | | 1379* | 1850 | 2580 | 4370 | 5977 | 8110 | | 31 |
| | CT1H3-52K | 2.6 | 52 | | 1508* | 2260 | 3240 | 5400 | 7146 | 9320 | 1 | 31 |
| | CTH3-58K | 3 | 58.2 | 2005 (MD) (ED) (| 1636* | 2390 | 3310 | 5720 | 7967 | 10240 | 1500 | 33 |
| | CTH3-62K | 3 | 62.7 | 220V/3PH/60Hz | 1998* | 2970 | 3960 | 6420 | 8613 | 11540 | 1 | 33 |
| | CTH3-74K | 3.5 | 74.2 | 380V/3PH/50Hz | 3078* | 2805 | 4296 | 7276 | 9814 | 13056 | | 33 |
| | СТНЗ-90К | 4 | 90.2 | 380V/3PH/60Hz | 1510 | 3388 | 4425 | 7956 | 11300 | 15719 | | 46 |
| | CTH3-112K | 5 | 112.5 | 460V/3PH/60Hz | 3965 | 4360 | 5890 | 10450 | 14780 | 20230 | 2000 | 48 |
| T I | CTH3-124K | 6 | 124.4 | | 5146 | 5320 | 7080 | 11970 | 16650 | 22760 | 2000 | 48 |
| | CTH3-134K | 7 | 134.8 | 1 | 5453 | 5780 | 7710 | 13120 | 18230 | 24R08 | 1 | 48 |



Screw thread connection type

Refrigerant; R22

With electron box



Screw mines connection type



Revigence, Pizz

| Lanner. | TANK. | Thirtied I | Discount | | Autrigan | eller Conte | diyal Kaliy | - | CAT COMP | mma.(W) | Di Gega | water |
|------------|-----------|------------|-----------|-------------------|-------------|-------------|-------------|------------|---------------|---------|---------|-------|
| Metrigrams | Herital | President | (sur/ter) | Pome | 25T -121 | 15°C | 部 | DC +82T | 17 20 1457 | +15°C | (177) | 040 |
| | CTHIAE | 2 | 44 | | 1300* | 1980 | 2690 | 4300 | 8770 | 7830 | | .33 |
| | CTH52E | 2.6 | 52 | 220-240V/1PH/50Hz | 1010 | 2370 | 3180 | 5300 | 7050 | 9200 | 4600 | 33 |
| | CTH58E | 3 | 58.2 | 208-230V/1PH/60Hz | 1820* | 2720 | 3680 | 5950 | 7900 | 10300 | 1600 | 35 |
| [| CTH62E | 3 | 62.7 | | 1950* | 2890 | 3830 | 6300 | 8500 | 11450 | | 36 |
| [| CTH3-44E | 2 | 44 | | 1320* | 1960 | 2480 | 4300 | 5770 | 7830 | | 31 |
| | CTH3-52E | 2.5 | 52 | | 1810° | 2370 | 3180 | 5300 | 7050 | 9200 | | 31 |
| R22 | CTH3-58E | 3 | 58.2 | 0000 (000) (000) | 1820* | 2720 | 3680 | 5950 | 7900 | 10300 | 1500 | 33 |
| | CTH3-62E | 3 | 62.7 | 220V/3PH/60Hz | 1950* | 2890 | 3830 | 6300 | 8500 | 11450 | 1 | 33 |
| | CTH3-74E | 3.5 | 74.2 | 380V/3PH/50Hz | 2038* | 3000 | 4300 | 7330 | 9860 | 12900 | | 33 |
| Ī | ÇTH3−90E | 4 | 90.2 | 380V/3PH/80Hz | 1330 | 3100 | 4370 | 7840 | 11250 | 16000 | | 46 |
| | CTH3-112E | 5 | 112.5 | 460V/3PH/60Hz | 2060 | 4470 | 6130 | 10600 | 14900 | 20660 | 2000 | 48 |
| | CTH3-124E | 6 | 124.4 | | 2500 | 5160 | 6970 | 11860 | 18640 | 23360 | 2000 | 48 |
| Ī | CTH3-134E | 7 | 134.6 | | 2800 | 5630 | 7500 | 12630 | 17800 | 25200 | | 48 |

Hermetic Piston Refrigerant Compressor Copper Connection Type



Copper connection type

Refrigerant: R404a/R407

With electron box



e rennezhe type



Antiquesto: Bildenitett

Middle and Hight temperature

| | | Newtool | Bernand | | Autogen | ethou Corpor | ny at 10H2 | Nation #5 | A PC CIME | Esid.(W) | DI Charge | Weste |
|-------------|------------|-------------|-----------|-------------------|---------|--------------|------------|------------|-----------|----------|-----------|-------|
| Refriguence | Model | Power() LP) | (km /nev) | - | 審 | -15°C | HUT | DC HS27 | 125 | -15C | (000) | (40) |
| | CTT-144AK | 2 | 44 | | 1379* | 1850 | 2580 | 4370 | 5977 | 8110 | - | 53 |
| | CTHOZAK | 2.5 | 52 | 220-240V/1PH/50Hz | 1508* | 2200 | 3240 | 5400 | 7146 | 8320 | 4500 | 33 |
| | CTH58AK | 3 | 58.2 | 208-230V/1PH/60Hz | 1635* | 2390 | 3310 | 5720 | 7967 | 10240 | 1600 | 34 |
| | CTH62AK | 3 | 62.7 | | 1998* | 2970 | 3960 | 6420 | 8613 | 11540 | 1 | 34 |
| | CTH3-44AK | 2 | 44 | | 1379* | 1850 | 2580 | 4370 | 5977 | 8110 | | 31 |
| B404= | CTH3-52AK | 2.5 | 52 | | 1508* | 2260 | 3240 | 5400 | 7146 | 9320 | 1 | 31 |
| R404a | CTH3-58AK | 3 | 58.2 | | 1635* | 2390 | 3310 | 5720 | 7967 | 10240 | 1500 | 33 |
| R407 | CTH3-62AK | 3 | 62.7 | 220V/3PH/60Hz | 1998* | 2970 | 3960 | 6420 | 8613 | 11540 | 1 | 33 |
| | CTH3-74AK | 3.5 | 74.2 | 380V/3PH/50Hz | 3078* | 2805 | 4296 | 7276 | 9814 | 13056 | 1 | 33 |
| | CTH3-90AK | 4 | 90.2 | 380V/3PH/80Hz | 1510 | 3388 | 4425 | 7956 | 11300 | 15719 | | 46 |
| Ī | CTH3-112AK | 5 | 112.5 | 460V/3PH/60Hz | 3965 | 4360 | 5890 | 10450 | 14780 | 20230 | | 46 |
| Ī | CTH3-124AK | 6 | 124.4 | | 5146 | 5320 | 7080 | 11970 | 18850 | 22760 | 2000 | 48 |
| | CTH3-134AK | 7 | 134.8 | | 5453 | 5780 | 7710 | 13120 | 18230 | 24806 | 1 | 48 |



Copper connection type

Refrigerant: R22

With electron box



Uправи писте так type



Hakimunt: R22

| | | Remind | (Indiana) | | - | il or Cépie | Style BLANK | - | LATE COLOR | Telepited | Oi Desge | wan |
|------------|------------|------------|-----------|-------------------|-------|-------------|-------------|------------|------------|-----------|----------|------|
| Adhigerant | Model | Power(H.P) | (207/100) | - | -語 | -15°C | -10°C | 00 32 T | 福馨 | : 455 | | (Np) |
| | CTHMANE | 2 | 44 | | 1320* | 1960 | 2460 | 4300 | 3770 | 7830 | | 33 |
| | CTHOZAE | 2.5 | 52 | 220-240V/1PH/50Hz | 1610* | 2370 | 3160 | 5300 | 7050 | 9200 | 1500 | 33 |
| | CTH58AE | 3 | 58.2 | 208-230V/1PH/60Hz | 1820° | 2720 | 3680 | 5960 | 7900 | 10300 | 1000 | 35 |
| | CTH62AE | 3 | 62.7 | | 1950* | 2890 | 3830 | 6300 | 8500 | 11460 |] [| 35 |
| R22 | CTH3-44AE | 2 | 44 | | 1320* | 1960 | 2480 | 4300 | 5770 | 7830 | | 31 |
| | CTH3-52AE | 2.6 | 52 | | 1610° | 2370 | 3180 | 5300 | 7050 | 9200 | 1 [| 31 |
| R22 | CTHS-58AE | 3 | 58.2 | 0000 (000) H00H- | 1820° | 2720 | 3680 | 5960 | 7900 | 10300 | 1500 | 33 |
| Γ | CTH3-62AE | 3 | 62.7 | 220V/3PH/60Hz | 1950* | 2890 | 3830 | 6300 | 8500 | 11450 | 1 [| 33 |
| Γ | CTH3-74AE | 3.6 | 74.2 | 380V/3PH/50Hz | 2038* | 3000 | 4300 | 7330 | 9860 | 12900 | 1 [| 33 |
| | CTHS-90AE | 4 | 90.2 | \$80V/3PH/60Hz | 1330 | 3100 | 4370 | 7840 | 11250 | 16000 | | 46 |
| | CTHS-112AE | 5 | 112.5 | 460V/3PH/60Hz | 2060 | 4470 | 6130 | 10600 | 14900 | 20660 | 1 | 46 |
| | CTH3-124AE | 6 | 124.4 | | 2500 | 6160 | 6970 | 11860 | 16640 | 23360 | 2000 | 48 |
| | CTH3-134AE | 7 | 134.8 | | 2800 | 5630 | 7500 | 12630 | 17800 | 25200 | 1 1 | 48 |





Hermetic Piston Refrigerant Compressor Parallel Srew Connection Type Middle and Hight temperature

| minterior . | and the same of | The same | The second | | Refficie | ation Cepito | Ny ao 30010 | mend po | 4 FC CINE | Sep (M) | CB Charge | - | |
|-------------|-----------------|----------|------------|--------------------------------|---------------|--------------|-------------|------------|-----------|---------|-----------|------|--|
| нал даган. | Made | hamp(r) | (continue) | - | -25°C -127 | 34 | 100 | ot -32T | 調 | 16°C | (mil) | 1963 | |
| | CTHS-44PK | - 2 | 44 | | 1879* | 1860 | 7560 | 4370 | 1877 | 8110 | | 31 | |
| | CTH3-62PK | 2.5 | 52 | | 1508* | 2260 | 3240 | 5400 | 7146 | 9320 |] [| 31 | |
| | CTH3-68PK | 3 | 58.2 | 220V/3PH/80Hz | 1635* | 2390 | 3310 | 6720 | 7967 | 10240 | 1500 | 33 | |
| R404a | CTH3 62PK | 3 | 62.7 | 380V/3PH/60Hz | 1998* | 2970 | 3960 | 6420 | 8813 | 11540 |] [| 33 | |
| | CTH3-74PK | 3.5 | 74.2 | 380V/3PH/60Hz | 3078* | 2805 | 4296 | 7278 | 9814 | 13056 |] [| 33 | |
| R407 | CTH3-90PK | 4 | 90.2 | 460V/3PH/60Hz | 1510 | 3388 | 4425 | 7956 | 11300 | 15719 | | 46 | |
| | CTH3-112PK | 5 | 112.5 | | 3965 | 4380 | 6890 | 10450 | 14780 | 20230 | 1 | 46 | |
| | CTH3-124PK | 6 | 124.4 | | 5146 | 5320 | 7080 | 11970 | 16650 | 22760 | 2000 | 48 | |
| | CTH3-134PK | 7 | 134.8 | | 5453 | 5780 | 7710 | 13120 | 18230 | 24806 | | 48 | |
| | CTH3-44PE | 2 | 44 | | 1320* | 1960 | 2480 | 4300 | 5770 | 7830 | | 31 | |
| | CTH3-62PE | 2.5 | 52 | | 1610° | 2370 | 3180 | 6300 | 7050 | 9200 | 1 [| 31 | |
| | CTH3-58PE | 3 | 58.2 | 220V/3PH/80Hz | 1820° | 2720 | 3660 | 5950 | 7900 | 10300 | 1500 | 33 | |
| | CTH3-62PE | 3 | 62.7 | 380V/3PH/50Hz | 1950* | 2890 | 3830 | 6300 | 8500 | 11450 | 1 [| 33 | |
| R22 | CTH3-74PE | 3.5 | 74.2 | | 2038° | 3000 | 4300 | 7330 | 9860 | 12900 | 1 [| 33 | |
| | CTH3-90PE | 4 | 90.2 | 380V/3PH/60Hz 460V/3PH/60Hz | 1330 | 3100 | 4370 | 7840 | 11250 | 16000 | | 46 | |
| | CTH3-112PE | 5 | 112.6 | 400V/OFH/OUHZ | 2060 | 4470 | 6130 | 10600 | 14900 | 20660 | 1 [| 46 | |
| | CTH3-124PE | 6 | 124.4 | | 2500 | 5160 | 6970 | 11860 | 16640 | 23360 | 2000 | 48 | |
| \vdash | CTH3-134PE | 7 | 134.8 | | 2800 | 5630 | 7500 | 12630 | 17800 | 25200 | 1 1 | 48 | |



Hermetic Piston Refrigerant Compressor Parallel Copper Connection Type Middle and Hight temperature

| and the second | | Memoral | Discount | | Address | abion Capac | dy at 90 Hz | name de | s,PCGmi | hero(w) | CE Cluris | Weight |
|----------------|-------------|-----------------|----------|--------------------------------|---------|-------------|-------------|-----------|---------|---------|-----------|--------|
| Reinigerma | media | Promision (H.P) | (unifer) | 1 | 福 | -15°C | 10t | UC 3Z1 | 譯 | *15C | (arr) | (kg) |
| | CTHS-44PAK | 5 | - 44 | | 1379* | 186D | 2550 | 4370 | 5077 | 8110 | | 31 |
| | CTH3-52PAK | 2.5 | 62 | | 1508* | Z260 | 3240 | 6400 | 7146 | 9320 | | 31 |
| | CTH3-58PAK | 3 | 58.2 | 220V/3PH/60Hz | 1635* | 2390 | 3310 | 5720 | 7967 | 10240 | 1500 | 33 |
| R407 C | CTH3-82PAK | 3 | 62.7 | 380V/3PH/50Hz | 1998* | 2970 | 3960 | 6420 | 8613 | 11540 |] [| 33 |
| | CTH3-74PAK | 3.5 | 74.2 | 380V/3PH/60Hz | 3078* | 2805 | 4296 | 7276 | 9814 | 13056 | 1 | 33 |
| | CTH3-90PAK | 4 | 90.2 | 460V/3PH/60Hz | 1510 | 3388 | 4426 | 7966 | 11300 | 15719 | 2000 | 46 |
| | CTH3-112PAK | 5 | 112.5 | | 3965 | 4360 | 5890 | 10450 | 14780 | 20230 | | 46 |
| | CTH3-124PAK | 6 | 124.4 | | 5146 | 5320 | 7080 | 11970 | 16650 | 22760 | | 48 |
| | CTH3-134PAK | 7 | 134.8 | | 5453 | 6780 | 7710 | 13120 | 18230 | 24806 | | 48 |
| | CTH3-44PAE | 2 | 44 | | 1320* | 1960 | 2480 | 4300 | 6770 | 7830 | | 31 |
| ĺ | CTH3-62PAE | 2.5 | 52 | | 1610* | 2370 | 3180 | 5300 | 7050 | 9200 | 1 | 31 |
| ĺ | CTH3-58PAE | 3 | 58.2 | ann ann ann | 1820* | 2720 | 3680 | 5950 | 7900 | 10300 | 1500 | 33 |
| | CTH3-62PAE | 3 | 62.7 | 220V/3PH/60Hz 380V/3PH/50Hz | 1950* | 2890 | 3830 | 6300 | 8500 | 11450 |] [| 33 |
| R22 | CTH3-74PAE | 3.5 | 74.2 | | 2038* | 3000 | 4300 | 7330 | 9880 | 12900 | 1 [| 33 |
| | CTH3-90PAE | 4 | 90.2 | 380V/3PH/60Hz | 1330 | 3100 | 4370 | 7840 | 11250 | 16000 | | 46 |
| | CTH3-112PAE | - 5 | 112.5 | 480V/3PH/60Hz | 2060 | 4470 | 6130 | 10600 | 14900 | 20660 | 1 | 46 |
| | CTH3-124PAE | 6 | 124.4 | | 2500 | 6160 | 6970 | 11860 | 16640 | 23380 | 2000 | 48 |
| ĺ | CTH3-134PAE | 7 | 134.8 | | 2800 | 5630 | 7500 | 12630 | 17800 | 25200 |] | 48 |



Hermetic Piston Refrigerant Compressor Doulble Inspiratory /Parallel Srew Connection type

Middle and Hight temperature

| | and the second | - | (Inches) | Optional | | Religion | Con Cepar | Sty at Street | Rebed 875 | AAC CONS | andr (a) | Of Charm | West. | П |
|-------|----------------|-------------|--|-----------|----------------|----------|-----------|---------------|-----------|----------|----------|----------|-------|-----|
| | Habigarans | Model | The state of the s | (million) | Page 1 | - 25T | -15T | 100 | 0C: | 125 | *15C | (m) | (Na) | ı |
| | | CTH3-44PDK | 2 | 44 | | 1379* | 1850 | 2580 | 4370 | 5977 | 8110 | | 31 | |
| N | | CTH3-52PDK | 2.5 | 62 | | 1508° | 2260 | 3240 | 6400 | 7146 | 9320 |] [| 31 |] |
| 0 | | CTH3-58PDK | 3 | 58.2 | 220V/3PH/60Hz | 1635* | 2390 | 3310 | 5720 | 7967 | 10240 | 1500 | 33 |] |
| - | R404a | CTH3-62PDK | 3 | 62.7 | 380V/3PH/50Hz | 1998* | 2970 | 3960 | 6420 | 8613 | 11540 | | 33 | |
| N | R407 | CTH3-74PDK | 3.5 | 74.2 | 380V/3PH/60Hz | 3078* | 2805 | 4296 | 7276 | 9814 | 13056 | | 33 | |
| 0 | PO407 | CTH3-90PDK | 4 | 90.2 | 480V/3PH/80Hz | 1610 | 3388 | 4426 | 7966 | 11300 | 15719 | | 46 | 0 |
| - | | CTH3-112PDK | 5 | 112.5 | | 3965 | 4360 | 5890 | 10450 | 14780 | 20230 | 2000 | 46 | 1.0 |
| 12 | | CTH3-124PDK | 6 | 124.4 | | 5146 | 5320 | 7080 | 11970 | 16650 | 22760 | 2000 | 48 | |
| CATAL | | CTH3-134PDK | 7 | 134.8 | | 5453 | 5780 | 7710 | 13120 | 18230 | 24806 | | 48 | |
| 12 | f | CTH3-44PDE | 2 | 44 | | 1320* | 1960 | 2480 | 4300 | 6770 | 7830 | | 31 | 1 |
| 10 | | CTH3-52PDE | 2.5 | 52 | | 1610* | 2370 | 3180 | 5300 | 7050 | 9200 |] [| 31 | |
| 80 | | CTH3-58PDE | 3 | 58.2 | 220V/3PH/60Hz | 1820° | 2720 | 3680 | 5950 | 7900 | 10300 | 1500 | 23 | |
| GUE | 1 | CTH3-62PDE | 3 | 62.7 | 380V/3PH/50Hz | 1950° | 2890 | 3830 | 6300 | 8500 | 11450 | | 33 | 10 |
| 3 III | R22 | CTH3-74PDE | 3.5 | 74.2 | 380V/3PH/60Hz | 2038* | 3000 | 4300 | 7330 | 9860 | 12900 | | 33 | |
| | | CTH3-90PDE | 4 | 90.2 | 460V/3PH/60Hz | 1330 | 3100 | 4370 | 7840 | 11250 | 16000 | | 46 | |
| 00 | | CTH3-112PDE | 5 | 1125 | 4004/31/100/12 | 2060 | 4470 | 6130 | 10600 | 14900 | 20660 | | 46 |] |
| 39 | | CTH3-124PDE | 6 | 124.4 | | 2500 | 6160 | 6970 | 11860 | 16640 | 23380 | 2000 | 48 |] |
| | ĺ | CTH3-134PDE | 7 | 134.8 | | 2800 | 5630 | 7600 | 12630 | 17800 | 25200 |] [| 48 |] |



Hermetic Piston Refrigerant Compressor Scew Connection Type & Copper Connection Type









Screw thread connection type

Refrigerant: R404a/R407

Low temperature /Low Pressure

| MARKET AND A | almost . | Moreone | Dichomen | | 100 | Highwellin I | reparties et | 5012 lbm | 6 G54,6°C | Constraint | cirs . | DI Chera |
|--------------|------------|--------------------------------|----------|--------------------------------|-------|--------------|--------------|----------|-----------|------------|-------------|----------|
| Refrigerent | Hodel | Franker(HLP) | (uni/mw) | 1 | 185 | -35°C | -30°C | -23.5°C | -20C | 胡器 | 9T -32'F | (mr) |
| | CTL52K | 2.5 | 52 | 220-240V/1PH/50Hz | 475* | 836 | 1410 | 2068 | 3037 | 5050 | 5300 | 4500 |
| | CTL62K | 3 | 62.7 | 208-230V/1PH/60Hz | 1136* | 1286 | 1993 | 2617 | 3660 | 6130 | 6300 | - 1500 |
| | CTL3-52K | 2.5 | 52 | | 475* | 836 | 1410 | 2068 | 3037 | 5050 | 5300 | |
| C | CTL3-74K | 3.5 | 74.2 | 220V/3PH/60Hz 380V/3PH/50Hz | 1404* | 1521 | 2358 | 3051 | 4333 | 7265 | 7330 | 2000 |
| | CTL3-112K | 5 | 112.5 | 380V/3PH/60Hz 460V/3PH/60Hz | 1646* | 2035 | 3164 | 4365 | 6231 | 10550 | 10600 | 2000 |
| | CTL3-134K | 7 | 134.8 | | 2354° | 2782 | 4177 | 5428 | 7892 | 12120 | 12630 | |
| R407 | CTL52AK | 2.5 | 52 | 220-240V/1PH/50Hz | 475* | 836 | 1410 | 2068 | 3037 | 5050 | 5300 | 4500 |
| | CTL82AK | 3 | 62.7 | 208-290V/1PH/60Hz | 1136* | 1286 | 1993 | 2617 | 3660 | 6130 | 6300 | 1500 |
| | CTL3-52AK | 2.5 | 52 | | 475* | 836 | 1410 | 2068 | 3037 | 5050 | 5300 | |
| | 38 | 220V/3PH/80Hz 380V/3PH/50Hz | 1404* | 1521 | 2358 | 3051 | 4333 | 7265 | 7330 | | | |
| | CTL3-112AK | 5 | 112.5 | 380V/3PH/80Hz 460V/3PH/80Hz | 1646° | 2035 | 3164 | 4365 | 6231 | 10550 | 10600 | 2000 |
| - | CTL3-134AK | 7 | 134.8 | | 2354° | 2782 | 4177 | 5428 | 7892 | 12120 | 12630 | |





R134a Condensing Units



R134a (220V-240V/50Hz) L/MBP Application

| Model | Diepi. (Cm3) | Preser HP | Мотеи Туры | Cooking | | G | - welly | (W)54.4 | PC 13 | 97Ca | Signal. | ng iTan | na. | | con | ww | Imput (V | Power N) | fall Cherte |
|----------------|-----------------|--------------|---------------|---------|-----|-----|---------|---------|-------|------|---------|---------|------|------|------|------|-------------|-------------|----------------|
| | | | | | - | -20 | * | -233 | 7 | 垫 | -10 | T | 7 | - | -223 | T/ | マ | ť | |
| CU-MAWQD30HHP | 3.0 | 1/10 | RSIR | S | 35 | 49 | 63 | 70 | 90 | 112 | 152 | 170 | 188 | 210 | 0.85 | 1.90 | 82 | 89 | 140 |
| CU-MAMQD35HHP | 3.5 | 1/8 | RSIR | S | 40 | 56 | 72 | 80 | 105 | 128 | 176 | 220 | 242 | 276 | 0.90 | 1.98 | 89 | 111 | 160 |
| CU-MAMQD43HHP | 4.3 | 1/7 | RSIR | S | 47 | 85 | 83 | 110 | 121 | 149 | 216 | 270 | 297 | 338 | 0.95 | 2.01 | 116 | 134 | 160 |
| CU-MAFQD52HHP | 5.5 | 1/7 | RSIR | 8 | 70 | 95 | 123 | 136 | 177 | 218 | 280 | 350 | 385 | 438 | 1.15 | 2.01 | 118 | 174 | 180 |
| CU-MAFQD59HHP | 8.2 | 1/6 | RSIR | 8 | 85 | 115 | 149 | 165 | 215 | 265 | 312 | 390 | 430 | 488 | 1.20 | 2.00 | 138 | 195 | 180 |
| CU-MAFQD65HHP | 8.6 | 1/5 | RSIR | 8 | 95 | 129 | 167 | 185 | 241 | 297 | 350 | 430 | 473 | 538 | 1.25 | 2.02 | 148 | 193 | 180 |
| CU-MAFQD75HHP | 7.6 | 1/5+ | RSIR | S/F | 105 | 147 | 190 | 210 | 273 | 337 | 387 | 496 | 646 | 618 | 1.25 | 2.10 | 168 | 236 | 180 |
| CU-MALQD91HHR | 8.8 | 1/5+ | RSIR | S/F | 115 | 160 | 207 | 230 | 300 | 388 | 425 | 630 | 583 | 655 | 1.37 | 2.12 | 168 | 250 | 220 |
| CU-MALQD110HHR | 10.6 | 1/4+ | RSIR | F | 135 | 189 | 243 | 285 | 370 | 456 | 520 | 650 | 715 | 813 | 1.41 | 2.12 | 202 | 307 | 220 |
| CU-MALQD120HHR | 11.6 | 1/3 | RSIR | F | 165 | 231 | 297 | 330 | 430 | 528 | 576 | 720 | 792 | 900 | 1.41 | 2.12 | 234 | 340 | 220 |
| CU-MAQQD128HHR | 12.3 | 3/8 | RSIR | F | 180 | 252 | 324 | 360 | 468 | 576 | 740 | 925 | 1018 | 1156 | 1.31 | 2.00 | 275 | 463 | 250 |
| CU-MAQQD142HHM | 13.5 | 3/8+ | CSIR | F | 195 | 273 | 351 | 390 | 507 | 624 | 800 | 1000 | 1100 | 1250 | 1.30 | 2.00 | 300 | 500 | 250 |
| CU-MAQQD158HHM | 15.3 | 3/8+ | CSIR | F | 215 | 300 | 387 | 430 | 560 | 690 | 890 | 1120 | 1230 | 1400 | 1.30 | 2.00 | 331 | 560 | 260 |
| CU-MAQQD168HHM | 16.3 | 1/2 | CSIR | F | 230 | 322 | 415 | 460 | 598 | 736 | 976 | 1220 | 1340 | 1530 | 1.30 | 2.00 | 354 | 610 | 260 |



R134a (220V-240V/50Hz) M/HBP Application

| Motol | Cing. | Power por | Meter Type | Chilling | | a | ipacity | 0,4784 | 40/13 | 01°Co | rement | ng Tae | 10. | | COP | VIIW. | Input | Power M) | Churge |
|----------------|-------|--------------|---------------|----------|-----|-----|---------|--------|-------|-------|--------|--------|------|------|------|-------|-------|-------------|--------|
| | | | | | -20 | * | -10 | ¥ | # | | 1 | ¥ | 16 | 1g | # | V | -167 | 72 | |
| CU-HAMQ030HHP | 3.0 | 1/8 | RSIR | 8 | 90 | 120 | 150 | 190 | 210 | 225 | 273 | 300 | 345 | 420 | 1.90 | 2.18 | 100 | 138 | 180 |
| CU-HAMQD35HHP | 3.5 | 1/7 | RSIR | 8 | 105 | 140 | 175 | 220 | 245 | 263 | 318 | 350 | 403 | 490 | 1.98 | 2.31 | 111 | 152 | 160 |
| CU-HAMQD43HHP | 4.3 | 1/8 | RSIR | 8 | 130 | 172 | 215 | 270 | 300 | 323 | 391 | 430 | 495 | 600 | 2.01 | 2.36 | 134 | 182 | 180 |
| CU-HAFQD52HHP | 4.9 | 1/8+ | RSIR | 8 | 145 | 196 | 245 | 310 | 343 | 368 | 446 | 490 | 563 | 686 | 2.01 | 2.37 | 154 | 207 | 180 |
| CU-HAFQD59HHP | 6.5 | 1/5 | RSIR | 5 | 165 | 220 | 275 | 345 | 385 | 413 | 500 | 550 | 633 | 770 | 2.00 | 2.35 | 173 | 234 | 180 |
| CU-HAFQD65HHP | 6.2 | 1/5+ | RSIR | S | 190 | 252 | 315 | 390 | 441 | 473 | 573 | 630 | 725 | 882 | 2.06 | 2.41 | 190 | 261 | 180 |
| CU-HALQD75HHR | 7.2 | 1/4 | RSIR | S/F | 205 | 276 | 345 | 430 | 483 | 518 | 628 | 690 | 628 | 965 | 2.10 | 2.51 | 205 | 275 | 220 |
| CU-HALQD91HHR | 8.8 | 1/4+ | RSIR | S/F | 250 | 332 | 415 | 530 | 580 | 623 | 747 | 830 | 955 | 1160 | 2.12 | 2.51 | 250 | 381 | 220 |
| CU-HALQD110HHM | 10.6 | 1/3+ | CSIR | F | 305 | 411 | 515 | 850 | 720 | 771 | 935 | 1028 | 1182 | 1439 | 2.12 | 2.52 | 307 | 408 | 220 |
| CU-HALQD120HHM | 11.6 | 3/8+ | CSIR | F | 385 | 518 | 845 | 730 | 900 | 980 | 1170 | 1290 | 1480 | 1170 | 2.10 | 2.50 | 348 | 518 | 220 |
| CU-HAQQD128HHM | 12.3 | 3/8+ | CSIR | F | 395 | 528 | 660 | 830 | 924 | 990 | 1200 | 1320 | 1518 | 1848 | 2.02 | 2.36 | 411 | 559 | 250 |
| си-нарQD142Hнм | 13.6 | 1/2 | CSIR | F | 440 | 586 | 733 | 920 | 1026 | 1099 | 1333 | 1465 | 1685 | 1978 | 2.02 | 2.37 | 455 | 618 | 260 |
| CU-HAQQD158HHM | 15.3 | 1/2+ | CSIR | F | 480 | 640 | 800 | 1008 | 1120 | 1200 | 1456 | 1600 | 1840 | 2160 | 2.02 | 2.37 | 499 | 675 | 250 |

R404A Condensing Units





R404A (220V-240V/50Hz) L/MBP Application

| Medal : | Dispi. | Proved 187 | Meter Type | Cooling | | G | eperaty | (w)54 | e t (/18 | OF Got | cenui | y Ten | no/ | | 008 | ww | Input | vi) | Ole |
|--------------------|--------|---------------|---------------|------------|-----|-----|---------|-------|-----------------|--------|-------|-------|------|------|------|------|-------|------|-----|
| | | | | | * | * | # | 10.0 | - | 7 | 광 | V | 7 | ŧ | Đª | ₽7 | - 10 | -127 | |
| DU-MAN Q D 3 OKO M | 3.0 | 1/8 | DBIR | the second | 96 | 107 | 147 | 153 | 193 | 242 | 300 | 324 | .158 | 300 | 1.25 | 1.76 | 100 | 83 | 160 |
| CU-MAMQD35KHM | 3.5 | 1/6 | CSIR | F | 112 | 125 | 172 | 189 | 225 | 284 | 350 | 378 | 416 | 454 | 1.25 | 1.76 | 151 | 108 | 160 |
| CU-MAFQD43KHM | 4.3 | 1/5 | CSIR | F | 134 | 160 | 207 | 228 | 271 | 342 | 422 | 468 | 501 | 647 | 1.30 | 1.80 | 175 | 127 | 180 |
| CU-MAFQD52KHM | 4.9 | 1/5 | CSIR | F | 163 | 171 | 236 | 260 | 309 | 390 | 480 | 619 | 571 | 623 | 1.30 | 1.80 | 200 | 144 | 180 |
| CU-MALQD59KHM | 5.6 | 1/5+ | CSIR | F | 178 | 200 | 275 | 303 | 380 | 464 | 560 | 606 | 666 | 726 | 1.35 | 2.00 | 224 | 151 | 220 |
| CU-MALQID65KHM | 6.2 | 1/4 | CSIR | F | 201 | 225 | 310 | 341 | 406 | 512 | 631 | 682 | 750 | 818 | 1.45 | 2.00 | 235 | 171 | 220 |
| CU-MALQD75KHM | 7.2 | 1/4+ | CSIR | F | 234 | 281 | 380 | 396 | 471 | 594 | 733 | 792 | 871 | 950 | 1.50 | 2.06 | 264 | 193 | 220 |
| CU-MAQQD91KHM | 8.8 | 3/8 | CSIR | F | 275 | 308 | 424 | 466 | 555 | 700 | 863 | 933 | 1026 | 1119 | 1.45 | 2.00 | 322 | 233 | 250 |
| CU-MAQQD110KHN | 10.6 | 3/8+ | CSIR | F | 331 | 371 | 511 | 562 | 669 | 843 | 1039 | 1124 | 1236 | 1348 | 1.45 | 2.00 | 387 | 281 | 250 |
| си-матQD128Кнм | 12.12 | 9/16 | CSIR | F | 363 | 407 | 661 | 616 | 733 | 924 | 1140 | 1232 | 1355 | 1478 | 1.24 | 1.70 | 497 | 362 | 450 |
| CU-MATQD158KHM | 14.5 | 5/8 | CSIR | F | 346 | 387 | 633 | 586 | 697 | 879 | 1084 | 1172 | 1289 | 1406 | 1.28 | 1.72 | 458 | 341 | 450 |
| CU-MATQD168KHM | 16.8 | 3/4 | CSIR | F | 496 | 554 | 764 | 840 | 1000 | 1260 | 1554 | 1680 | 1848 | 2016 | 1.26 | 1.72 | 667 | 488 | 450 |
| CU-MATQD180KHM | 17.4 | 3/4 | CSIR | F | 488 | 521 | 718 | 789 | 939 | 1184 | 1460 | 1578 | 1736 | 1894 | 1.15 | 1.60 | 686 | 493 | 450 |
| CU-MATQD210KHM | 20.4 | 3/4 | CSIR | F | 537 | 601 | 828 | 910 | 1083 | 1365 | 1684 | 1820 | 2002 | 2184 | 1.34 | 1.80 | 679 | 508 | 450 |

R404A (220V-240V/50Hz) M/HBP Application

| Mode | Displ. (Cin3) | Penser HP | Marie Type | Cooling | | O | ptocity | (W)64.) | 4C/-18 | OF Co | sciomin | na Tee | Capsuby(W)64.4°C/1907 Condensing Tomp. | | | | | | | | |
|----------------|------------------|--------------|---------------|---------|------|------|---------|---------|--------|-------|---------|--------|--|------|------|------|-----|------|-----|--|--|
| | | | | | 7 | * | 괃 | 帮 | 2 | 8 | ŧ | ¥ | Æ | 碧 | ŧ, | 77 | 17 | 먇 | | | |
| CU-HANQC30KHM | 3.0 | 1/0 | CSIR | F | 203 | 226 | 236 | 273 | 292 | 358 | 433 | 471 | 518 | 612 | 1.90 | 2.20 | 144 | 214 | 160 | | |
| CU-HAMQD35KHM | 3.6 | 1/6 | CSIR | F | 236 | 264 | 275 | 319 | 341 | 418 | 506 | 550 | 604 | 714 | 1.95 | 2.25 | 163 | 244 | 160 | | |
| CU-HAFQD43KHM | 4.3 | 1/5 | CSIR | F | 290 | 324 | 338 | 392 | 419 | 513 | 621 | 675 | 743 | 878 | 1.95 | 2.25 | 201 | 300 | 180 | | |
| CU-HAFQD52KHM | 4.9 | 1/6 | CSIR | F | 331 | 369 | 385 | 448 | 477 | 585 | 708 | 769 | 846 | 1000 | 1.95 | 2.25 | 229 | 342 | 180 | | |
| CUHALQD59KHM | 5.5 | 1/6+ | CSIR | F | \$71 | 414 | 432 | 501 | 535 | 656 | 794 | 864 | 950 | 1123 | 2.00 | 2.30 | 250 | 375 | 220 | | |
| CU-HALQD65KHM | 6.2 | 1/4 | CSIR | F | 419 | 467 | 487 | 565 | 604 | 740 | 896 | 973 | 1071 | 1285 | 2.00 | 2.30 | 282 | 423 | 220 | | |
| CU-HALQD75KHM | 7.2 | 1/4+ | CSIR | F | 486 | 543 | 565 | 656 | 701 | 859 | 1040 | 1130 | 1243 | 1470 | 2.00 | 2.30 | 328 | 491 | 220 | | |
| CU-HAQQD91KHM | 8.8 | 3/8 | CSIR | F | 594 | 663 | 691 | 801 | 857 | 1060 | 1271 | 1382 | 1520 | 1796 | 1.90 | 2.20 | 422 | 628 | 250 | | |
| CU-HAQQD110KHW | 10.6 | 3/8+ | CSIR | F | 716 | 799 | 832 | 966 | 1032 | 1286 | 1531 | 1664 | 1831 | 2163 | 1.90 | 2.20 | 508 | 756 | 250 | | |
| CU-HATQD128KHM | | 9/16 | CSIR | F | 745 | 831 | 866 | 1005 | 1074 | 1318 | 1593 | 1732 | 1905 | 2262 | 1.95 | 2.28 | 616 | 766 | 450 | | |
| CU-HATQD158KHM | 14.5 | 6/8 | CSIR | F | 914 | 1020 | 1063 | 1233 | 1318 | 1616 | 1956 | 2126 | 2339 | 2764 | 1.90 | 2.20 | 649 | 966 | 450 | | |
| CU-HATQD180KHM | 17.4 | 3/4 | CSIR | F | 1032 | 1152 | 1200 | 1392 | 1488 | 1824 | 2208 | 2400 | 2640 | 3120 | 1.90 | 2.17 | 733 | 1106 | 450 | | |
| CU-HATQD210KHM | 20.4 | 3/4 | CSIR | F | 1245 | 1390 | 1448 | 1679 | 1795 | 2200 | 2663 | 2896 | 3186 | 3784 | 1.90 | 2.20 | 884 | 1316 | 450 | | |



R22 Condensing Units



R22 (220V-240V/50Hz) L/MBP Application

| Wester | Dien. (Cm3) | Power HP | Mentar Type | Cooks | | | | | | | | | | 500 | ww | input! | V) | Oil Charge | |
|----------------|----------------|-------------|----------------|-------|-----|-----|-----|-----|-----|------|------|------|------|------|------|--------|-----|---------------|-----|
| | | | | | 7 | -80 | 普 | ** | 괱 | 퍋 | 世 | 17 | 7 | - | 쫟 | V | 쫟 | 世 | |
| CU-MAMQD30EHM | 3.0 | 1/8 | CSIR | F | 78 | 85 | 117 | 129 | 161 | 181 | 245 | 258 | 284 | 310 | 1.25 | 1.75 | 103 | 74 | 160 |
| CU-MAMQD35EHM | 3.5 | 1/8 | CSIR | F | 89 | 99 | 137 | 151 | 188 | 211 | 286 | 301 | 331 | 361 | 1.25 | 1.75 | 120 | 88 | 160 |
| CU-MAFQD43EHM | 4.3 | 1/6 | CSIR | F | 109 | 122 | 168 | 185 | 231 | 259 | 351 | 370 | 407 | 444 | 1.20 | 1.70 | 154 | 109 | 180 |
| CU-MAFQD52EHM | 4.9 | 1/5 | CSIR | F | 124 | 139 | 192 | 211 | 263 | 295 | 400 | 421 | 464 | 506 | 1.20 | 1.70 | 176 | 124 | 180 |
| CU-MALQID59EHM | 6.5 | 1/5+ | CSIR | F | 140 | 156 | 215 | 237 | 296 | 331 | 449 | 473 | 520 | 568 | 1.25 | 1.75 | 189 | 135 | 220 |
| CU-MALQID65EHM | 6.2 | 1/4 | CSIR | F | 157 | 176 | 243 | 267 | 333 | 373 | 507 | 533 | 587 | 640 | 1.23 | 1.70 | 217 | 157 | 220 |
| CU-MALQD75EHM | 7.2 | 1/4+ | CSIR | F | 183 | 204 | 282 | 310 | 387 | 433 | 588 | 619 | 681 | 743 | 1.23 | 1.70 | 252 | 182 | 220 |
| CU-MAQQD91EHM | 8.8 | 3/8 | CSIR | F | 202 | 227 | 312 | 343 | 429 | 480 | 652 | 686 | 755 | 824 | 1.20 | 1.70 | 286 | 202 | 250 |
| си-марQD110Eнм | 10.6 | 3/8+ | CSIR | F | 219 | 245 | 338 | 371 | 464 | 519 | 705 | 742 | 816 | 890 | 1.20 | 1.70 | 309 | 218 | 250 |
| CU-MATQD128EHM | 12.12 | 9/16 | CSIR | F | 250 | 280 | 386 | 424 | 530 | 594 | 806 | 848 | 933 | 1018 | 1.24 | 1.70 | 342 | 250 | 450 |
| си-матQD158Енм | 14.5 | 5/8 | CSIR | F | 299 | 335 | 462 | 508 | 634 | 711 | 964 | 1015 | 1117 | 1218 | 1.18 | 1.68 | 430 | 302 | 460 |
| CU-MATQD168EHM | 16.8 | 8/4 | CSIR | F | 347 | 388 | 535 | 588 | 735 | 823 | 1117 | 1178 | 1294 | 1411 | 1.26 | 1.72 | 467 | 342 | 460 |
| CU-MATQD180EHM | 17.4 | S/4 | CSIR | F | 359 | 402 | 554 | 609 | 761 | 853 | 1167 | 1218 | 1340 | 1462 | 1.24 | 1.74 | 491 | 350 | 450 |
| CU-MATQD210EHM | 20.4 | 3/4 | CSIR | F | 421 | 471 | 650 | 714 | 893 | 1000 | 1367 | 1428 | 1671 | 1714 | 1.34 | 1.80 | 533 | 397 | 450 |



Hitachi Horizontal Rotary Condensing unit

Product advantages:

- Wide voltage operation, the operating voltage from 180V to 240V. Hitachi horizontal compressor, high efficiency, high reliability, no noise and vibration.
- Wide voltage operation, the operating voltage from 180V to 240V.
 Hitachi horizontal compressor, high efficiency, high reliability, no noise and vibration.
- All pump parts titanium nitride coating treatment, wear and anti-strike capability was
- Horizontal units height is lower (240 ~ 275mm), it can get the most effective volume of the showcase. Also it can be installed directly inside the device. It reducing installation costs.
- High performance, high efficiency, high winds patent motor, doubled efficiency than similar motor.
- Automatic spray fluid control and reduce the input power at different temperatures.
- Use built-in motor bundled protection, the motor temperature monitoring more sensitive, to prevent abnormal overheating of the motor through frequent starting.

技术参数 Technical Date

| | MODEL | | CTHC-1270040 | CTHC-211D040 | CTHC-8070040 | CTHC-356D640 | CTHC 4880045 |
|----------------|-----------------------|--------------------|----------------|-------------------|--------------------|---------------------|----------------|
| | Input Power(W) | h. | EE0 | 1060 | 1500 | 1730 | 7470 |
| | Power | | | 220V-240 | V/1PH/50HZ | | 380V/3PH/50HZ |
| Refri | gerant (Maximum liqui | d volume KG) | R404A(1.2) | R404A(2.0) | R404A(3.0) | R404A(3.0) | R404A(3.7) |
| | Starting current(/ | N) | 20 | 35 | 42 | 50 | 35 |
| | Maximum RunningCun | rent(A) | 4.0 | 7.0 | 9.2 | 10.6 | 7.0 |
| | evaporating temperati | ure °C | (-25 | ~0) | | (-40~0) | |
| | Amblent Temp | ື | | | (-7~43) | | |
| | Compressor Mod | el | DDD127CV-A2A | DDL211CV-B5M | DDH307LV-B5M | DDH356LV-B5M | DWH488LV-B5N |
| | Spe | ec | 4 rows 5 rings | 5 rows 5 rings | 5 rows 5 rings | 5 rows 5 rings | 5 rows 5 rings |
| Condenser | _ | Dla*Qty(mm) | Ø223*2(15W*2) | Ø223*2(15W*2) | Ø223*3(15W*3) | Ø223*3(15W*3) | Ø223*4(15W*4 |
| | Fan | air volume (m3/hr) | 820*2 | 820*2 | 820*3 | 820*3 | 820*4 |
| Pipe Conn. | Suction | (Dia.) | | Ø12. | .7(1/2") | | 15.88(5/8") |
| mm (inch) | Liquid | (Dia.) | | | Ø9. 53(3/8") | | |
| | L(mi | m) | 680 | 790 | 940 | 1145 | 1230 |
| Dimension (mm) | W(m | W(mm) | | 520 | 540 | 540 | 540 |
| (mm) | H(m | m) | 275 | 275 | 275 | 275 | 275 |
| Installation | L*\ | N | 650*450 | 760*490 | 910*510 | 1105*510 | 1200*510 |
| | Evaporating | Temp (℃) | Cap | acity: W , Conden | sing Temp: 45℃, Ar | nbient temperature: | 32°C |
| | -44 | 0 | / | / | 1291(1110) | 1379(1186) | 1850(1591) |
| | -39 | 5 | / | / | 1621(1394) | 1659(1427) | 2306(1983) |
| | -30 | 0 | / | / | 2000(1720) | 2041(1755) | 2905(2498) |
| Capacity | -2! | 5 | 960(825) | 1500(1290) | 2427(2087) | 2515(2163) | 3655(3143) |
| | -20 | D . | 1195(1028) | 1830(1574) | 2903(2497) | 3068(2638) | 4565(3925) |
| | -1 | 5 | 1500(1290) | 2100(1806) | 3424(2945) | 3687(3170) | 5647(4856) |
| | -10 | 0 | 1850(1591) | 2500(2150) | 3986(3428) | 4359(3749) | 6903(5940) |
| | -5 | l | 2200(1892) | 2900(2494) | 4582(3941) | 5068(4358) | 8360(7188) |
| | I b | Rated current | 10 | 15 | 20 | 25 | 30 |
| | Leakage protector | Leakage current | 30 | 30 | 30 | 30 | 30 |
| Connection | | 10m IN10m | 2 | 2 | 4 | 4 | 4 |
| capacity | Wire dia (mm2) | 20m IN20m | 2.5 | 2.5 | 6 | 6 | 6 |
| | (mm∡) | 30m IN30m | 2.5 | 2.5 | 6 | 6 | 6 |



OCOMPTEK

R22 Air Conditioning Series

| Working Rainge for (| Compressor |
|--------------------------|------------|
| Refrigerant | R22 |
| Nominal Condition | Т3 |
| Evaporating Temp. | -15~12.5°C |
| Max.condensing Temp. | 68°C |
| Winding Resistance Temp. | 130°C |
| Max.Amblent Temp. | 52°C |
| Oil Brand | 3GS |

| NOMINAL CO | NUITION |
|-------------------|---------|
| Evaporating Temp. | 7.2°C |
| Condensing Temp. | 54.4°C |
| Ambient Temp. | 35.0°C |
| Subcooling | OK |
| Superheat | 11K |



| Medel | Displacement | Nominal Capacity | Power Imput | RLA: | COP | Power | Oil Cherge | Weight | Run | Retrig | | | at 50H2 | |
|---------|--------------|---------------------|----------------|------|-------|---------------|---------------|--------|-----------|--------|------|-------|---------|-------|
| | (cm\/rev) | (W) | (M) | (A) | (whw) | | (cm²) | (ha) | Capacitor | -10 | -8 | 0 | 7.2 | 18 |
| CT5518 | 33.5 | 4100 | 1600 | 8.6 | 2.50 | | 1200 | 26 | 25 | 1993 | 2287 | 3115 | 4100 | 5553 |
| CT5522 | 41.4 | 5300 | 2100 | 10.6 | 2.62 | 1PH 220v/ | 1200 | 27 | 30 | 2275 | 2957 | 3862 | 5300 | 7230 |
| CT5527 | 49.8 | 6300 | 2400 | 11.3 | 2.62 | 50hz | 1200 | 27 | 40 | 2812 | 3652 | 4654 | 6300 | 9820 |
| CT5531 | 58.4 | 7800 | 2900 | 14.0 | 2.62 | | 1200 | 28 | 40 | 3630 | 4773 | 5862 | 7800 | 10210 |
| CT5518S | 33.5 | 4100 | 1600 | 2.6 | 2.50 | | 1200 | 26 | | 1993 | 2287 | 3115 | 4100 | 5553 |
| CT5522S | 41.4 | 5300 | 2100 | 3.2 | 2.62 | 3PH | 1200 | 27 | | 2275 | 2957 | 3862 | 5300 | 7230 |
| CT5527S | 49.8 | 6300 | 2400 | 3.8 | 2.62 | 380V/ 50HZ | 1200 | 27 | | 2812 | 3652 | 4654 | 6300 | 9820 |
| CT5531S | 58.4 | 7800 | 2900 | 4.9 | 2.62 | OUT IL | 1200 | 28 | | 3630 | 4773 | 5862 | 7600 | 10210 |
| CT5532 | 61.9 | 8400 | 2800 | 13.8 | 2.90 | 1PH | 1600 | 38 | 40 | 3750 | 5140 | 6270 | 8400 | 11366 |
| CT5541 | 79.6 | 11000 | 3800 | 18.5 | 2.90 | 220V/ | 1600 | 38 | 50 | 4350 | 6730 | 7725 | 11000 | 15980 |
| CT5546 | 90.4 | 13000 | 4500 | 22.2 | 2.88 | 50HZ | 1600 | 38 | 50 | 5246 | 7954 | 9115 | 13000 | 18377 |
| CT5532S | 61.9 | 8400 | 2800 | 4.6 | 3.00 | 3РН | 1600 | 37 | | 3750 | 5140 | 6270 | 8400 | 11366 |
| CT5541S | 79.6 | 11300 | 3800 | 6.5 | 2.95 | 380V/ | 1600 | 37 | | 4350 | 6730 | 7725 | 11300 | 15980 |
| CT5546S | 90.4 | 13000 | 4500 | 7.5 | 2.90 | 50HZ | 1600 | 38 | | 5246 | 7954 | 9115 | 13000 | 18377 |
| CT5561S | 113.2 | 14900 | 5300 | 9.6 | 2.80 | зРН | 1980 | 49 | | 6133 | 8164 | 10593 | 14870 | 20658 |
| CT5568S | 125.2 | 16600 | 5950 | 10.6 | 2.78 | 380V/ | 1980 | 49 | | 6967 | 9180 | 11862 | 16676 | 23359 |
| CT5573S | 134 | 17800 | 6400 | 11.5 | 2.78 | 50HZ | 1980 | 49 | | 7511 | 9804 | 12632 | 17816 | 25204 |

Remark:

1.Norminal Capacity uner 60HZ is 120% compare with 50HZ 3PH 460V.

2.CT5531 CT5532 CT5541 AND CT5546 must use start capacitor an start relay.CT5518 and CT5522 shoul use start capacitor and start relay when necessary

| Model | Cleplecement (cm*/rev) | Capacity | Power Input (W) | RLA (A) | COP (W/W) | Power | Charge (cin/) | Weight (kg) | Run Gepecitor | Pol | R | on Capa atod54,4 coreling | | HZ |
|---------|---------------------------|----------|-----------------------|------------|--------------|--------------------|------------------|----------------|------------------|-------|------|---------------------------------|--------|-------|
| | | (M) | very | | | | lam. | 100000 | - | -10°C | -5°C | O'C | -7.2°C | *15°C |
| CT5522E | 41.4 | 6360 | 2500 | 12.5 | 2.53 | 1PH 208 -230 | 1200 | 27 | 30 | 2730 | 3548 | 4634 | 6360 | 8676 |
| CT5527E | 49.8 | 7560 | 2880 | 13.6 | 2.62 | | 1200 | 28 | 30 | 3374 | 4382 | 5575 | 7560 | 11784 |
| CT5531E | 58.4 | 10100 | 3850 | 17 | 2.6 | | 1200 | 28 | 40 | 4356 | 5727 | 7034 | 9360 | 12252 |
| CT5532E | 61.9 | 10100 | 3500 | 16.5 | 2.85 | 60HZ | 1600 | 38 | 40 | 4501 | 6168 | 7524 | 10100 | 13639 |
| CT5541E | 79.6 | 13200 | 4700 | 22.2 | 2.8 | | 1600 | 38 | 50 | 5222 | 8075 | 9273 | 13200 | 17176 |
| CT5546E | 90.4 | 15600 | 5570 | 26.6 | 2.8 | | 1600 | 39 | 50 | 6295 | 9545 | 10938 | 15600 | 22052 |

Remark: must use start capacitor an start relay.

R22 Air Conditioning Series

| Working Rangs for 0 | COM STREET |
|--------------------------|------------|
| Refrigerant | R22 |
| Nominal Condition | Т3 |
| Evaporating Temp. | -15~12.5°C |
| Max.condensing Temp. | 68°C |
| Winding Resistance Temp. | 130°C |
| Max.Ambient Temp. | 52°C |
| Oil Brand | 3GS |

| NOMINAL CO | MOITION |
|-------------------|---------|
| Evaporating Temp. | 7.210 |
| Condensing Temp. | 54.4°C |
| Ambient Temp. | 35.0°C |
| Subcooling | 0K |
| Superheat | 11K |



| Madel | Displacement | | put Power Rower Many Cher | Weight | Fieldigue | HZ Ratec (W) | Ratec (054.4°C | | | | | | |
|----------|--------------|-------|---------------------------|--------------|-----------|------------------|----------------|-----|------|------|-------|-------|-------|
| | (om/imv) | (W) | (W) | | | (mas) | (140) | -10 | -5 | 0 | 7.2 | 16 | |
| CT56278T | 49.8 | 7560 | 2850 | | 8 | 2.62 | 1200 | 28 | 3374 | 4382 | 5575 | 7580 | 11784 |
| CT5531ST | 58.4 | 9600 | 3800 | | 10.2 | 2.6 | 1200 | 28 | 4356 | 5727 | 7034 | 9360 | 12252 |
| CT5532ST | 61.9 | 10100 | 3500 | 3PH208- | 10 | 2.9 | 1600 | 38 | 4501 | 6168 | 7524 | 10100 | 13639 |
| CT5541ST | 79.6 | 13500 | 4700 | 230V 60HZ | 13.5 | 2.85 | 1600 | 38 | 5222 | 8075 | 9273 | 13200 | 17176 |
| CT5546ST | 90.4 | 15600 | 5500 | OUTIZ | 15.6 | 2.85 | 1600 | 39 | 6295 | 9545 | 10938 | 15600 | 22052 |
| CT5561ST | 113.2 | 17800 | 8450 | | 20 | 2.75 | 1980 | 49 | 6133 | 8164 | 10593 | 14870 | 20658 |

R407C Air Conditioning Compressor

| Working Range for | Compressor |
|--------------------------|------------|
| Refrigerant | R407C |
| Nominal Condition | T3 |
| Evaporating Temp. | -15~12.5°C |
| Max.condensing Temp. | 68°C |
| Winding Resistance Temp. | 130°C |
| Max.Ambient Temp. | 52°C |
| Oil Brand | ICI-32H |

| NOMINAL C | ONDITION | | | | |
|-------------------|----------|--|--|--|--|
| Evaporating Temp. | 7.2°C | | | | |
| Condensing Temp. | 54.4°C | | | | |
| Amblent Temp. | 35.0°C | | | | |
| Subcooling | 0K | | | | |
| Superheat | 11K | | | | |





| Model | Displacement | Dispusion | THE RESERVE OF THE PARTY OF THE | THE RESERVE OF THE PERSON NAMED IN | Nomina Capacity | Power | RUA | COP | Power | Oli Charge | Weight | Run Cupacitor | Refrigersoon Capacity at 501-2 Rated @54.410 CondTemp.(W) | | | | |
|----------|--------------|-----------|--|------------------------------------|--------------------|---------------|-----------------|-----|----------|---------------|--------|------------------|---|-------|--|--|--|
| | cmtinev | W | W | • | ww | | =H ² | Kg | F/450VAC | -10 | -6 | 0. | 7.2 | 18 | | | |
| CT5532N | 61.9 | 8400 | 2800 | 13.8 | 2.9 | 1PH | 1600 | 38 | 40 | 3750 | 5140 | 6270 | 8400 | 11366 | | | |
| CT5541N | 79.6 | 11000 | 3800 | 18.5 | 2.9 | 220V/ 50HZ | 1600 | 38 | 50 | 4350 | 6730 | 7725 | 11000 | 15980 | | | |
| CT5546N | 90.4 | 12500 | 4500 | 22.2 | 2.85 | | 1600 | 39 | 50 | 5246 | 7954 | 9115 | 13000 | 18377 | | | |
| CT5532SN | 61.9 | 8400 | 2800 | 4.6 | 3 | зрн | 1600 | 38 | | 3750 | 5140 | 6270 | 8400 | 11366 | | | |
| CT5541SN | 79.6 | 11000 | 3800 | 6.5 | 2.95 | 380V/ | 1600 | 38 | | 4350 | 6730 | 7725 | 11300 | 15980 | | | |
| CT5546SN | 90.4 | 12500 | 4500 | 22.2 | 2.95 | 50HZ | 1600 | 39 | | 5246 | 7954 | 9115 | 13000 | 18377 | | | |
| CT5561SN | 113.2 | 14900 | 5300 | 9.6 | 2.8 | 3PH 380V/ | 1980 | 49 | | 6133 | 8164 | 10593 | 14870 | 20658 | | | |
| CT5568SN | 125.2 | 16600 | 5950 | 10.6 | 2.78 | | 1980 | 49 | | 6967 | 9180 | 11862 | 16676 | 23359 | | | |
| CT5573SN | 134 | 17800 | 6400 | 11.5 | 2.78 | 50HZ | 1980 | 49 | | 7511 | 9804 | 12632 | 17816 | 25204 | | | |





R22 Commercial Refrigeration & Freezing Series

| Working Range for | Сопровыш |
|--------------------------|----------|
| Refrigerant | R22 |
| Evaporating Temp. | -25~0°C |
| Max.condensing Temp. | 60°C |
| Winding Resistance Temp. | 130°C |
| Max.Ambient Temp. | 43°C |
| Oil Brand | SR-32A |

| NOMINAL CONDITION | | | | | | |
|-------------------|--------|--|--|--|--|--|
| Evaporating Temp. | 7.2°C | | | | | |
| Condensing Temp. | 54.4°C | | | | | |
| Ambient Temp. | 35.0°C | | | | | |
| Subcooling | OK | | | | | |
| Superheat | 11K | | | | | |

Medium/High Back Pressure Compressors

| Model | Dep | ** | Nominal Power | Displacement | Power | | | Weight | Run | Refrigeration Capacity at 50-1Z Rated @54.4°C CondTemp.(W) | | | | | | |
|---------|-------|-------|------------------|--------------|-------|------|--------------------|--------|-----------|---|------|------|-------|-------|-------|--|
| | unae | - | (HIP) | (cm2rev) | | IAI | (cm ³) | (ha) | Capacitor | 20°C | 15*0 | torc | -B.PC | ere. | 7.25 | |
| CT4517 | 11420 | 2878 | 1 1/4 | 27 | | 7.2 | 1200 | 26 | 25 | | 1214 | 1680 | 1980 | 2720 | 3230 | |
| CT4519 | 13989 | 3526 | 1 1/2 | 33.5 | 1PH | 8 | 1200 | 26 | 25 | | 1518 | 1978 | 2260 | 3076 | 4100 | |
| CT4522 | 18681 | 4709 | 2 | 41.4 | 220V/ | 10.6 | 1200 | 27 | 30 | | 1541 | 2240 | 2900 | 3898 | 5300 | |
| CT4527 | 21734 | 5478 | 2 1/2 | 49.8 | 50HZ | 11.3 | 1200 | 27 | 30 | | 2109 | 2800 | 3500 | 4748 | 6300 | |
| CT4531 | 26453 | 6668 | 3 | 58.4 | | 13.5 | 1200 | 28 | 40 | | 2481 | 3473 | 4300 | 5828 | 7581 | |
| CT4522S | 18681 | 4709 | 2 | 41.4 | 3PH | 3.2 | 1200 | 27 | | | 1541 | 2240 | 2900 | 3698 | 5300 | |
| CT4527S | 21734 | 5478 | 2 1/2 | 49.8 | 380V/ | 3.8 | 1200 | 27 | | | 2109 | 2800 | 3500 | 4748 | 6300 | |
| CT4531S | 26453 | 6668 | 3 | 58.4 | 50HZ | 4.9 | 1200 | 28 | | | 2481 | 3473 | 4300 | 5828 | 7581 | |
| CT4532 | 29865 | 7528 | 3 | 61.9 | 1PH | 13.8 | 1600 | 38 | 40 | | 2795 | 3750 | 4500 | 6226 | 8280 | |
| CT4542 | 34877 | 8791 | 3 1/2 | 79.6 | 220V/ | 18.5 | 1600 | 39 | 50 | 2218 | 3130 | 4388 | 6000 | 7579 | 10158 | |
| CT4548 | 38774 | 9773 | 4 | 90.4 | 50HZ | 22.2 | 1600 | 39 | 50 | 2232 | 3143 | 4412 | 8900 | 7918 | 11297 | |
| CT4532S | 29865 | 7528 | 3 | 61.9 | ЗРН | 4.6 | 1600 | 37 | | | 2795 | 3750 | 4500 | 6226 | 8280 | |
| CT4542S | 34877 | 8791 | 3 1/2 | 79.6 | 380V/ | 6.5 | 1600 | 38 | | 2218 | 3130 | 4388 | 6000 | 7579 | 10158 | |
| CT4546S | 38774 | 9773 | 4 | 90.4 | 50HZ | 7.5 | 1600 | 38 | | 2232 | 3143 | 4412 | 6900 | 7918 | 11297 | |
| CT4561S | 51893 | 13080 | 5 | 113.2 | 3PH | 9.6 | 1980 | 48 | | 3262 | 4510 | 6194 | 8000 | 10452 | 14989 | |
| CT4568S | 59751 | 15060 | 6 | 125.2 | 380V/ | 10.6 | 1980 | 48 | | 3825 | 5209 | 7037 | 8800 | 11793 | 16809 | |
| CT4573S | 62194 | 15676 | 6 | 134 | 50HZ | 11.5 | 1980 | 49 | | 4216 | 5612 | 7478 | 9300 | 12594 | 17764 | |

1.Condensing Temp. Is 48.9°C

2.Norminal Capacity uner 60HZ is 120% compare with 50HZ 1PH 208-230V 3PH 460V.
3.CT4517 CT4519 CT4522 CT4527 CT4531 CT4532 CT4542 CT4546 must use start capacitor an start relay.







R404a Commercial Refrigeration & M/HBP

| Working Range for Compressor | | | | | | | |
|------------------------------|---------|--|--|--|--|--|--|
| Refrigerant | R404A | | | | | | |
| Evaporating Temp. | -25~0°C | | | | | | |
| Max.condensing Temp. | 60°C | | | | | | |
| Winding Resistance Temp. | 130°C | | | | | | |
| Max.Ambient Temp. | 43°C | | | | | | |
| Oil Brand | ICI-32H | | | | | | |

| NOMINAL CONDITION | | | | | | |
|-------------------|--------|--|--|--|--|--|
| Evaporating Temp. | 7.2°C | | | | | |
| Condensing Temp. | 54.4°C | | | | | |
| Amblent Temp. | 35.0°C | | | | | |
| Subcooling | 0K | | | | | |
| Superheat | 11K | | | | | |

Medium/High Back Pressure Compressors

| Macel | Nominal | Disp ecomed | Power | FLA(A) | Of Charge | Weight | Run | Refrige | relico C | CondTe | | Ruted & | 954AC |
|----------|-----------------|-------------|------------------|--------|-----------|-----------|-------|---------|----------|--------|------|---------|-------|
| Acres 1 | (H.P) (orn/rev) | 200 | | (cm*) | (NO) | Capacitor | -20°C | -15°C | -HOTG | 47°C | o'C | 7.20 | |
| CT4517D | 1 1/4 | 27 | | 7.2 | 1200 | 26 | 25 | | 1228 | 1753 | 1980 | 2832 | 3347 |
| CT4519D | 1 1/2 | 33.5 | | 8 | 1200 | 26 | 25 | | 1540 | 1996 | 2260 | 3120 | 4100 |
| CT4522D | 2 | 41.4 | 1PH220V/ 50HZ | 10.6 | 1200 | 27 | 30 | | 1730 | 2334 | 2900 | 3947 | 5475 |
| CT4527D | 2 1/2 | 49.8 | | 11.3 | 1200 | 27 | 30 | | 2116 | 2819 | 3500 | 4798 | 6370 |
| CT4531D | 3 | 58.4 | | 13.5 | 1200 | 28 | 40 | | 2698 | 3608 | 4300 | 5943 | 7753 |
| CT4522SD | 2 | 41.4 | 3PH380V/ 50HZ | 3.2 | 1200 | 27 | | | 1730 | 2334 | 2900 | 3947 | 5475 |
| CT4527SD | 2 1/2 | 49.8 | | 3.8 | 1200 | 27 | | | 2116 | 2819 | 3500 | 4798 | 6370 |
| CT4531SD | 3 | 58.4 | | 4.9 | 1200 | 28 | | | 2698 | 3608 | 4300 | 5943 | 7753 |
| CT4532D | 3 | 61.9 | | 13.8 | 1600 | 38 | 40 | | 2589 | 3626 | 4500 | 6270 | 8753 |
| CT4542D | 3 1/2 | 79.6 | 1PH220V/ 50HZ | 18.5 | 1600 | 39 | 50 | 2351 | 3529 | 4292 | 6000 | 7870 | 10222 |
| CT4546D | 4 | 90.4 | | 22.2 | 1600 | 39 | 50 | 2365 | 3806 | 4609 | 6900 | 7956 | 11364 |
| CT4532SD | 3 | 61.9 | | 4.6 | 1600 | 37 | | | 2589 | 3626 | 4500 | 6270 | 8753 |
| CT4542SD | 3 1/2 | 79.6 | 3PH380V/ 50HZ | 6.5 | 1600 | 38 | | 2351 | 3529 | 4292 | 6000 | 7870 | 10222 |
| CT4546SD | 4 | 90.4 | | 7.5 | 1600 | 38 | | 2365 | 3806 | 4609 | 6900 | 7956 | 11364 |
| CT4561SD | 5 | 113.2 | | 9.6 | 1980 | 48 | | 3457 | 4383 | 5895 | 8000 | 10702 | 15209 |
| CT4568SD | 6 | 125.2 | 3PH380V/ 50HZ | 10.6 | 1980 | 48 | | 4083 | 5322 | 7077 | 8800 | 11982 | 17512 |
| CT4573SD | 6 | 134 | | 11.5 | 1980 | 49 | | 4468 | 5788 | 7710 | 9300 | 13123 | 18228 |

1.Condensing Temp. is 48.9°C

2.Norminal Capacity under 60HZ is 120% compare with 50HZ 1HP 208~230V 3PH 460V.
3.CT4517D CT4519D CT4522D CT4527D CT4531D CT4532D CT4542D CT4546D must use start capacitor and start relay.





R404a Commercial Refrigeration & M/HBP

| Working Range for Compressor | | | | | | | |
|------------------------------|------------|--|--|--|--|--|--|
| Refrigerant | R404A | | | | | | |
| Evaporating Temp. | -40-12.5°C | | | | | | |
| Max.condensing Temp. | 60°C | | | | | | |
| Winding Resistance Temp. | 130°C | | | | | | |
| Max.Ambient Temp. | 43°C | | | | | | |
| Oil Brand | ICH32H | | | | | | |

| NOMINAL | NOMINAL CONDITION | | | | | | | |
|-------------------|-------------------|--|--|--|--|--|--|--|
| Evaporating Temp. | 7.2°C | | | | | | | |
| Condensing Temp. | 54.4°C | | | | | | | |
| Amblent Temp. | 35.0°C | | | | | | | |
| Subcooling | ок | | | | | | | |
| Superheat | 55K | | | | | | | |

Low Back Pressure Compressors

| Model | Opendy of | | Department 373 | | HP | Displacement | Power | RLA | Cii charpa | Weight | Plan Cannolini | Feire | eration C | STATE OF THE OWNER, NAMED IN | et 50HZ (HTW (W) | Received (19) | 54.410 |
|----------|-----------|-------|----------------|--------|---------------------|--------------|-------|-----|---------------|--------|-------------------|-------|-----------|------------------------------|----------------------|---------------|--------|
| | amane | Nud10 | | amView | | * | 2011 | Ng | personac | 40) | -85 | -50 | 23.5 | -20 | 10 | | |
| CT2462L | 4060 | 1023 | 1 1/2 | 33.5 | 1PH 220V 50HZ | 6 | 1200 | 26 | 25 | | 701 | 1043 | 1190 | 1844 | 2912 | | |
| CT2480L | 8182 | 2062 | 2 | 61.9 | | 11.3 | 1600 | 38 | 40 | | 809 | 1446 | 2398 | 2920 | 4853 | | |
| CT2511L | 11475 | 2892 | 3 | 79.6 | | 14 | 1600 | 387 | 50 | | 1483 | 2157 | 3363 | 4032 | 6608 | | |
| CT2480SL | 8182 | 2062 | 2 | 61.9 | 3PH 220V | 3.5 | 1600 | 37 | | | 609 | 1446 | 2398 | 2920 | 4853 | | |
| CT2511SL | 11475 | 2892 | 3 | 79.6 | 50HZ | 4.6 | 1600 | 37 | | | 1483 | 2157 | 3363 | 4032 | 6608 | | |
| CT2516SL | 15013 | 3784 | 4 | 113.2 | 3PH 380V | 7.5 | 1980 | 48 | | 1407 | 1743 | 2704 | 4400 | 5335 | 9038 | | |
| CT2522SL | 19455 | 4904 | 6 | 134 | 50HZ | 9.2 | 1980 | 49 | | 2012 | 2455 | 3657 | 5702 | 6906 | 11422 | | |

1.Condensing Temp. is 40°C

2.Norminal Capacity under 60HZ is 120% compare with 50HZ 1PH 230V 460V 3.CT2462L CT2480L CT2511L must use start capacitor and start relay.







R134a Commercial Refrigeration & M/HBP

| Working Range for C | ompressor |
|--------------------------|-----------|
| Refrigerant | R134A |
| Evaporating Temp. | -257.2°C |
| Max.condensing Temp. | 60°C |
| Winding Resistance Temp. | 130°C |
| Max.Ambient Temp. | 43°C |
| Oil Brand | ICI-32H |

| NOMINAL CO | ONDITION |
|-------------------|----------|
| Evaporating Temp. | 7.2°C |
| Condensing Temp. | 54.4°C |
| Ambient Temp. | 35.0°C |
| Subcooling | 0K |
| Superheat | 11K |

Medium/High back pressure compressors

| Maria | Model | 72 | | Homina | Displacement | Power | HLA | CII Churge | Wegm | Pun | Gross | Rain | | | city at 5 co∏ern | | - |
|----------|-------|------|-------|------------|------------------|-------|--------|----------------|--------|-------|-------|-------|-------|------|---------------------|------|---|
| 100 | mae | - | (HE) | (continue) | 1 | (A) | (curf) | (Nu) Coperator | Weight | -xorc | -16°C | -10°C | -87°C | prc. | 7,20 | | |
| CT4511U | 10325 | 2602 | 1 | 33.5 | 1PH220V/ 50HZ | 8 | 1200 | 26 | 25 | | | 878 | 1227 | 1600 | 2160 | 3026 | |
| CT4518U | 16376 | 4128 | 1.5 | 61.9 | | 13.8 | 1600 | 37 | 40 | | | 1020 | 1750 | 2500 | 3300 | 4800 | |
| CT4525U | 20745 | 5229 | 2 | 79.6 | 1PH380V/ 50HZ | 18.5 | 1600 | 38 | 50 | 49.4 | | 1372 | 2356 | 3200 | 4250 | 6080 | |
| CT4528U | 23133 | 5831 | 2.5 | 90.4 | | 22.2 | 1600 | 38 | 50 | | | 1678 | 2170 | 3500 | 4500 | 6780 | |
| CT4518SU | 16378 | 4128 | 1.5 | 61.9 | 3PH220V/ | 4.6 | 1600 | 37 | | | | 1020 | 1750 | 2500 | 3300 | 4800 | |
| CT4525SU | 20745 | 5229 | 2 | 79.6 | 50HZ | 8.5 | 1800 | 37 | | | | 1372 | 2356 | 3200 | 4250 | 6080 | |
| CT4528SU | 23133 | 5831 | 2.5 | 90.4 | | 7.5 | 1800 | 37 | | | | 1678 | 2170 | 3500 | 4500 | 6780 | |
| CT4537SU | 31128 | 7846 | 3 1/4 | 113.2 | 3PH380V/ | 9.6 | 1980 | 48 | | | 1756 | 2281 | 3308 | 4100 | 6258 | 9123 | |
| CT4543SU | 33479 | 8438 | 3.5 | 125.2 | 50HZ | 10.6 | 1980 | 48 | | | 1848 | 2400 | 3442 | 4500 | 6620 | 9812 | |

1.Condensing Temp. is 48.9°C

2.Norminal Capacity under 60HZ is 120% compare with 50HZ 1HP 230V 3PH 460V. 3.CT4511U CT4518U CT4525U CT4528U must use start capacitor and start relay.











HORIZONTAL CONDENSING UNIT (R404A)

PANASONIC/SANYO Horizontal Rotary Compressor Panasonic SANYO



| | Miner | | MALE BUILDINGS | MIL SUPPLIED | Legal International I | est and temperature | OLD MANAGEMENT | MIT HARVAND | | | | |
|---------------------------------------|------------------------|-----------------------|------------------|--------------------|-----------------------|---------------------|---|--|--|--|--|--|
| | Model | | OU-PHK108L | DU-FARTZSL | CU-PI K156_ | GG-PFHK208L | CO-PTEX25EL | CU-PHKIPS | | | | |
| | Horse Power | | 1HP | 1.2HP | 1.5HP | 2HP | 2.6HP | ЗНР | | | | |
| | Cooling capacity (W) | | 780 | 850 | 1250 | 1550 | 1700 | 2300 | | | | |
| | Power | | = | | 220V/16 | PH/60Hz | | R404A (3.0) 53 60 9.7 12.7 1.2 5*4.5*995 6*4.5*1060 10*3 10*3 | | | | |
| | Refrigerant (Max/Kg) | 1 | R404A (1.2) | R404A (1.2) | R404A (1.4) | | R404A (3.0) | | | | | |
| | Starting Current (A) | | 25 27 37 50 53 8 | | | | | | | | | |
| | lax working current (/ | | 4.3 | 5.2 | 6.5 | 8.8 | 8.6 9.7 12.7 | | | | | |
| | porating temp range | • • | | | -45 | ~-5 | | | | | | |
| Α | mbient temp range (1 | C) | - | | -7- | ~43 | | | | | | |
| | Liquid receiver (L) | | | | 0 | .8 | | | | | | |
| | Accumulator (L) | | | 0.65 | | | 1.2 | | | | | |
| | Spec.(Raw | *Ring*Lmm) | 3*5*540 | 4*4.6 * 640 | 5*4.6*630 | 5*4.5*900 | 5*4.5 *99 5 | 6*4.5*1060 | | | | |
| | | Motor(W)*Qty | 10*2 | 10*2 | 10*2 | 10*3 | 2.6HP 1700 R404A (3.0) 63 9.7 1.2 5*4.5*995 10*3 ∠34* \$230*3 820*3 | 10*3 | | | | |
| Condenser | Fan motor | Fan Die (mm) | ∠34° ♦30°2 | ∠34* ♦230*2 | ∠34° ♦230°2 | ∠34* ♦230*3 | ∠34* ♦230*3 | ∠34* +230* | | | | |
| | Tallillotoi | Air volums (m³/hr) | 820*2 | 820*2 | 820*2 | 820*3 | 820*3 | 820*3 | | | | |
| Dina (mm) | Sucti | ОП ф | | | 12.7 | (1/2") | ' | | | | | |
| Pipe (mm) | Liquid o | outlet. | | 9.63(3/8°) | | | | | | | | |
| | L± | 2 | 680 | 680 | 790 | 1060 | 1145 | 1210 | | | | |
| Dimension (mm) | W: | ±2 | 455 | 485 | 485 | 540 | 540 | 570 | | | | |
| \ \ \ \ \ \ \ \ \ \ \ \ \ \ \ \ \ \ \ | Ha | ±4 | 276 | 261 | 261 | 263 | 263 | 263 | | | | |
| Pitch of h | oles | (mm*mm) | 660*435 | 660*465 | 770*465 | 1030*620 | 1126*620 | 1190*650 | | | | |
| | Evap.Tr | smp (°C) | | | Cooling capacity: W | Amblent Temp: 921 | Ċ | | | | | |
| | - | -40 | 505 | 635 | 840 | 1280 | 2.5HP 1700 R404A (3.0) 53 9.7 1.2 5*4.5*995 10*3 ∠ 34* ♦ 230*3 820*3 1145 540 263 1126*620 C 1405 1760 2110 2575 3040 3450 4100 4570 25 | 1620 | | | | |
| | - | -35 | 655 | 825 | 1090 | 1580 | 1780 | 2080 | | | | |
| | - | -30 | 810 | 965 | 1190 | 1890 | 2110 | 2630 | | | | |
| Cooling capacity | - | -25 | 975 | 1210 | 1545 | 2310 | 2575 | 3320 | | | | |
| capacity | - | -20 | 1190 | 1440 | 1865 | 2730 | 3040 | 3955 | | | | |
| | - | -16 | 1430 | 1710 | 2100 | 3095 | 3450 | 4540 | | | | |
| | - | -10 | 1795 | 2070 | 2426 | 3680 | 4100 | 5485 | | | | |
| | | -5 | 2135 | 2370 | 2790 | 4100 | 4570 | 8485 | | | | |
| | | Rated current(A) | 10 | 10 | 15 | 25 | 25 | 30 | | | | |
| 14/:-: | Leakage protector | Action current(mA) | | | s | ю | | | | | | |
| Wiring | | ≤10m | 2,0 | 2,0 | 2,0 | 4.0 | 4.0 | 5.0 | | | | |
| | Wire dia (mm2) | <20m | 2.0 | 2.0 | 3.5 | 6.0 | 6.0 | 6.0 | | | | |
| | (111112) | €30m | 45 | 45 | 45 | 60 | en | 8.0 | | | | |

HORIZONTAL CONDENSING UNIT (R404A)

GREE/LAMDA Horizontal Rotary Compressor 🍞 GREE/LAMDA Horizontal Rotary Compressor



| | Modes | | CU GHK108L | CU-GHK158L | CU-GHKZ05L | GU-GHK288L | CU-GHK305 | | | | |
|----------------------|----------------------|---------------------------|-------------|---------------|--------------------|---------------------|-------------|--|--|--|--|
| | lorse Power | | 1HP | 1.5HP | 2HP | 2.5HP | 3HP | | | | |
| Coo | ling capacity (W) | | 960W | 1630W | 2400W | 2600W | 2680W | | | | |
| | Power | | | 220V/1PH/50HZ | | | | | | | |
| Refrigerant (Max/Kg) | | | R404A/1.2Kg | R404A/1.5Kg | R404A/2.0Kg | R404A/2.3Kg | R404A/2.5Kg | | | | |
| Maxw | orking current (A |) | 4.6A | 7.8A | 11.8A | 12.QA | 12.5A | | | | |
| Evapora | nting temp range (| (T) | -40℃~10℃ | -40℃~10℃ | -40°C-10°C | -40°C~10°C | −40℃~10℃ | | | | |
| Ambie | ent temp range (°C |) | 30–45℃ | 30~45℃ | 30-45℃ | 30–46℃ | 30-45℃ | | | | |
| Llq | uld receiver (L) | | 1L | 1L | 1L | 1L | 1L | | | | |
| A | ccumulator (L) | | 1.8L | 1.8L | 1.8L | 1.8L | 1.8L | | | | |
| Condenser | Fan motor | Motor power supply*Qty | 16W*2 | 16W*2 | 16W*3 | 16W*3 | 16W*3 | | | | |
| | | Fan Dia(mm) | 200mm | 230mm | 230mm | 230mm | 230mm | | | | |
| Di/\ | Suct | lon OD | 18mm | 16mm | 16mm | 16mm | 16mm | | | | |
| Pipe(mm) | Liquid (| outlet OD | 10mm | 10mm | 10mm | 10mm | 10mm | | | | |
| | L | ±2 | 670mm | 750mm | 1026mm | 10 0 0mm | 1180mm | | | | |
| Dimension (mm) | W | /±2 | 480mm | 620mm | 480mm | 480mm | 480mm | | | | |
| ` ′ | н | ±4 | 245mm | 275mm | 245mm | 245mm | 245mm | | | | |
| | Evap.Te | emp(1C) | | | Cooling Capacity:W | | | | | | |
| | - | -40 | 783W | 974W | 1623W | 1781W | 2047W | | | | |
| | - | -30 | 960W | 1209W | 1935W | 2135W | 2456W | | | | |
| Cooling | - | -25 | 1197W | 1605W | 2320W | 2620W | 2950W | | | | |
| capacity (W) | -20 | | 1435W | 1917W | 2712W | 3160W | 3598W | | | | |
| | - | -15 | 1736W | 2206W | 3010W | 3670W | 4400W | | | | |
| | - | -10 | 2080W | 2620W | 3729W | 4432W | 5123W | | | | |
| | | -5 | 2370W | 2918W | 4180W | 5250W | 5960W | | | | |
| Wiring | Leakage protector | Rated current(A) | 25A | 25A | 25A | 25A | 26A | | | | |



HORIZONTAL CONDENSING UNIT (R404A)

HITACHI/HIGHLY Horizontal Rotary Compressor









| | Model | | COHHKIOSL | CU-HHK18SL | CU-HHKZOSI. | GD-HIIKESSL | CUHHKSQTL | | |
|---------------------|--------------------|--------------------|----------------|------------------------|------------------------|--|----------------|--|--|
| | Horse Power | | 1HP | 1.5HP | 2HP | 2.5HP | ЗНР | | |
| | Input Power(W) | | 630 | 1060 | 1500 | 1730 | 2420 | | |
| | Power Supply | | | 220V-240V/1PH/50HZ 38 | | | | | |
| Refrigerant | (Maximum liquid | volume KG) | R404A(1.2) | R404A(2.0) | R404A(3.0) | R404A(3.0) | R404A(3.7) | | |
| | Starting current(A | () | 20 35 42 50 | | | | 75 | | |
| Махіп | num Running Curi | rent(A) | 4 | 7 | 9.2 | 10.6 | | | |
| Evap | orating temperat | ure °C | (-2 | 5-0) | | (-40-0) | | | |
| | Ambient Temp T | : 1 | | | (-7~43) | | | | |
| (| Compressor Mode | el | DDD127CV-A2A | DDL211CV-B5M | DDH307LV-B5M | DDH356LV-B5M | DWH486LV-B5N | | |
| | Spec.(R | aw*Ring) | 4* 5 | 5*5 | <i>6</i> *6 | 6*6 | 6*6 | | |
| Condenser | | Dia*Qty(mm) | ♦ 223°2(15W°2) | + 223°2(15W°2) | \$ 223°2(15W°3) | ¢ 223*2(15W*3) | ♦ 223°2(15W°4) | | |
| | Fan | Air volume (m³/hr) | 820°2 | 820°2 | 820*3 | 820*3 | 820*4 | | |
| Pipe Conn. mm | Suctio | n (Dla.) | | ф 15.88(5/8 7) | | | | | |
| (Inch) | Liquid | (Dia.) | | | ♦9.52(3/8*) | | | | |
| | L(r | nm) | 680 | 790 | 940 | 1145 | 1230 | | |
| Dimension (mm) | W(| W(mm) | | 520 | 540 | 1145 540 275 1105°510 | 540 | | |
| | H(i | H(mm) | | 275 | 275 | 275 | 275 | | |
| Installation | L | *W | 650*450 | 760*490 | 910*510 | 1105*510 | 1200*510 | | |
| | Evaporatir | ng Temp (°C) | | Capacity: W , Conde | nsing Temp: 45°C, Ambi | ent temperature: 32°C | | | |
| | _ | 40 | 1 | 1 | 1291 (1110) | 1379 (1186) | 1850 (1591) | | |
| | _ | 35 | 1 | 1 | 1821 (1394) | 1730 R404A(3.0) 50 10.6 (-40-0) DDH356LV-B5M 6*5 \$ 223*2(15W*3) 820*3 1145 540 275 1105*510 nt temperature: 32*C | 2306 (1983) | | |
| | - | 30 | 1 | 1 | 2000 (1720) | 2041 (1755) | 2905 (2498) | | |
| Capacity | - | 25 | 960 (825) | 1500 (1290) | 2427 (2087) | 2515 (2163) | 3541 (3045) | | |
| | _ | 20 | 1195 (1028) | 1830 (1574) | 2903 (2497) | 3068 (2638) | 4043 (3476) | | |
| | _ | 15 | 1500 (1290) | 2100 (1806) | 3424 (2945) | 3687 (3170) | 4734 (4071) | | |
| | _ | 10 | 1850 (1591) | 2500 (2150) | 3986 (3428) | 4359 (3749) | 5638 (4848) | | |
| | - | -5 | 2200 (1892) | 2900 (2494) | 4582 (3941) | 5068 (4358) | 6786 (5835) | | |
| | Leakage | Rated current | 10 | 15 | 20 | 25 | 30 | | |
| 0 | protector | Leakage current | 30 | 30 | 30 | 30 | 30 | | |
| Connection capacity | | 10m IN10m | 2 | 2 | 4 | 4 | 4 | | |
| oupsoit, | Wire dia (mm²) | 20m IN20m | 2.6 | 2.5 | 6 | 6 | 6 | | |
| | | 30m In30m | 2,5 | 2.5 | 6 | 6 | 6 | | |
| | | | | | | | | | |

Kitchen Freezer Unit

Plug-in Type Kitchen Freezer Unit Range of Application





Products Description:

- Low installation cost
- Low operating cost and low after sale cost

Innovative technology

- Most cutting-edge food grade safety materials are used in the structure
- Strong refrigeration performance
- Ecological refrigeration fluid
- Forced ventilation
- With high efficiency motor and low consumption compressors

Installation advantages

- Modular design, rapid installation
- Plug-in type connection, connected with plug-in
- Evaporator inside the modular, no occupation of
- Ice cabinet space and insrease the utility rate of sapce
- Automatic evaporation of condensate water
- Uniform device size&string universality

| 1 | todel | QU-KITU0025-IS | CO-C-LOGISHS | ои клижина | CU APLICOSONS | CU-KFUDDEGRE | CU-VELICIDORS | | |
|---------------------------|-------------------------------|--|---|-------------------|---------------|--|---------------|--|--|
| Hors | e Power | 1/4HP | 1/3HP | 1/2HP | 1/2HP | 5/8HP | 1HP | | |
| Compre | ssor Model | THK4430Y | AE4440Y | AE4460Y | AE2420Z | AE2425Z | TYA2446ZKS | | |
| Powe | wer Supply 220V-240V/1PH/50HZ | | | | | | | | |
| Refrigerant (Maxir | num liquid volume KG) | R134a | R134a | R134a | R404a | R404a | R404a | | |
| Application Temp. (*C) | | -2+ 10 | -2+ 10 | -2+ 10 | -220 | -220 | -220 | | |
| Application | capacity (L) | 400—500 | 8001000 | 14001600 | 400—600 | 8001000 | 8001000 | | |
| | Evaporating Temp (°C) | Capacity: W , Condensing Temp: 45°C, Ambient temperature: 32°C | | | | | | | |
| | -35℃ | | | | 283 | 382 | 556 | | |
| | −30℃ | | | | 379 | 607 | 879 | | |
| | −23.3°C | | THK4430Y AE4440Y AE4460Y AE2420Z AE2425Z 220V-240V/1PH/50HZ R134a R134a R134a R404a R404a R404a -2—+10 -2—+10 -2—+10 -22—0 -22—0 400—500 800—1000 1400—1600 400—600 800—1000 Capacity: W , Condensing Temp: 45°C, Ambient temperature: 32°C 283 382 283 382 379 607 534 706 817 809 366 409 613 770 1000 444 520 784 946 1215 540 658 989 | 1378 | | | | | |
| Cooling Conseils Co | -20℃ | | | -2—→10 | 1632 | | | | |
| Cooling CapacityQo (W) | -15℃ | 386 | 409 | 613 | 770 | R404a -220 8001000 perature: 32°C 382 507 706 809 1000 | 2077 | | |
| (44) | −10℃ | 444 | 520 | 784 | 946 | | 2660 | | |
| | -5℃ | 540 | 658 | 989 | | | | | |
| | −0,C | 679 | 821 | 1228 | | 1000 | | | |
| | 7.2℃ | 892 | 1115 | 1648 | | | | | |
| | 10℃ | | 1260 | 1853 | | | | | |

Unit Accessories:

Froam cover component, High-efficient evaporator(filed pipe optional), Toggle clip of electrical heating tube, Eletrical heating pip, Drainage strip for froast water, Evaporator motor bracket, High-efficient energy-saveing motor (EMB motor), High-strength chassis, Foram cover pressure part, High-efficient condenser (Rifled pip optional), High-efficient filter, Exhaust pipe with frost water evaporation, One-way valve, Chassis sealing strip.