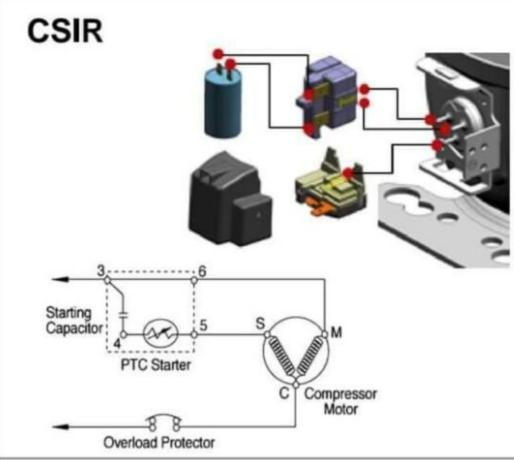
Hermetic, compressor, Embraco, Aspera, NEK2134GK-A, CSIR, R404A, R507, 1/2 Hp, 8.7 cm3, NEK2134GK, lbp, NEK 2134 U

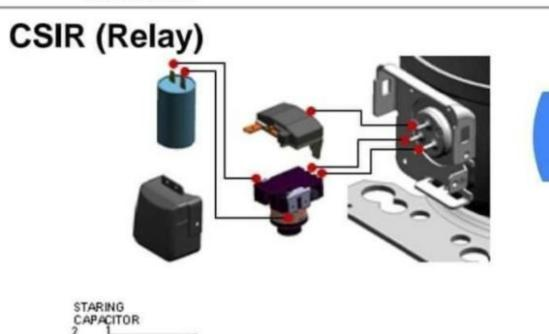
written by Amina | 22 October 2023

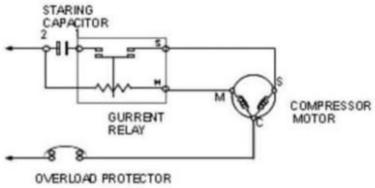


Hermetic, compressor, Embraco, Aspera, NEK2134GK-A, CSIR, R404A, R507, 1/2 Hp, 8.7 cm3, NEK2134GK, lbp, NEK 2134 U

CSIR, CSIR(relay)







Mbsm.pro, Compresor, cubigel, gl11tb, csir, 1/3 hp, Hbp, r134a

written by Lilianne | 22 October 2023



Mbsm.pro, Compresor, cubigel, gl11tb, csir, 1/3 hp, Hbp, r134a

Mbsm.pro, Compressor, Tecumseh, AJA4492YXA, High Back Pressure, 3/4 hp, R-134a/R-12++, 9000 BTU, CSIR

written by mahdi miled | 22 October 2023



Private Picture Copyright: WWW.MBSM.PRO

Mbsm.pro, Compressor, Tecumseh, AJA4492YXA, High Back Pressure, 3/4 hp, R-134a/R-12++, 9000 BTU, CSIR Mbsm.pro, Cubigel, GP16TB, hermetic, compressor, 3/8 hp++, 1/2 hp-, HBP, R134a, R1234yf, CSIR,



Mbsm.pro, Cubigel, GP16TB, hermetic, compressor, 3/8 hp++, 1/2 hp-, HBP, R134a, R1234yf, CSIR,

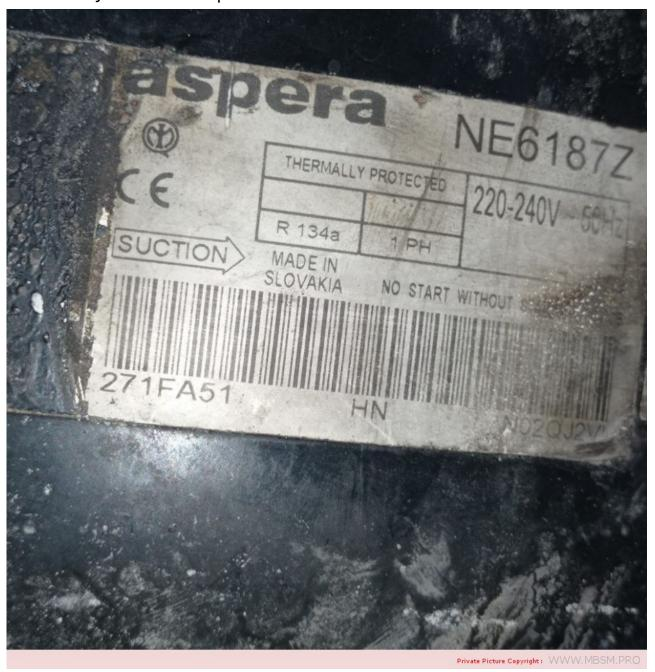
Mbsm.pro, Compressor, LX72LAT, 1/4 hp, LX Capacity, 7.2 cc, R134a, LBP, 220-240V,50Hz 220V,60Hz, CSIR, PTC

written by Lilianne | 22 October 2023

Series	Model	Motor Type	Voltage/ Frequency V/Hz	Performance					_	Dimension
				Capacity			EER COP		Test Condition	Height
				Kcal/hr	Btu/Whr	Watts	Btu/Whr	W/W	Condition	mm
	LX67LABM	RSCR	220/50	155	615	180	4.81	1.41	ASHRAE	200
	LX67LHBM	RSCR	220/50	155	615	180	4.02	1.18	ASHRAE	203
	LX72LATG	RSIR	220~240/50	170	675	198	4.24	1.24	ASHRAE	200
	LX72LBEG	RSIR	220~240/50	170	675	198	4.38	1.28	ASHRAE	200
	LX72LAAM	RSCR	110/50	170	675	198	4.30	1.26	ASHRAE	200
	LX72LATF	CSIR	220~240/50	170	675	198	4.24	1.24	ASHRAE	200
	LX72LATH	CSR	220~240/50	170	675	198	4.30	1.26	ASHRAE	200
	LX72LAEM	RSCR	220~240/50	172	683	200	4.50	1.32	ASHRAE	200
	LX72LHJH	CSR	220/50	172	683	200	4.24	1.24	ASHRAE	203
	LX72LHJM	RSCR	220/50	172	683	200	4.24	1.24	ASHRAE	203
	LX72LHJF	CSIR	220/50	172	683	200	3.80	1.11	ASHRAE	203
	LX67LAQG	RSIR	100~115/60	187	742	217	4.19	1.23	ASHRAE	200
	LX86LABM	RSCR	220/50	194	770	226	4.84	1.42	ASHRAE	203
	LX86LBEG	RSIR	220~240/50	194	770	226	4.30	1.26	ASHRAE	200
	LX86LBEF	CSIR	220~240/50	194	770	226	4.30	1.26	ASHRAE	200
	LVOSLCEC	DCID	220 240/50	10.4	770	226	4 22	1 7 /	۸СШПЛГ	202

Mbsm.pro, Compressor, LX72LAT, 1/4 hp, LX Capacity, 7.2 cc, R134a, LBP, 220-240V,50Hz 220V,60Hz, CSIR, PTC

Mbsm.pro, Compressor, Embraco, aspera, ne6187z, 1/3 hp++, big, CSIR, HMBP, r134a, 230/1/50



Mbsm.pro, Compressor, Embraco, aspera, ne6187z, 1/3 hp++, big, CSIR, HMBP, r134a, 230/1/50

Mbsm.pro, Compressor, Tecumseh, AEZ4440Z, 1/3 hp ++, BIG++, HBP, R404A, 220 - 240V, 50 Hz, 1 phase, discharge: 6.69 cm3, oil type: POE, oil charge: 280 cm3, CSIR, 876 W, start capacitor: 125 uF/250V



Private Picture Copyright: WWW.MBSM.PRO

Mbsm.pro, Compressor, Tecumseh, AEZ4440Z, 1/3 hp ++, BIG++, HBP, R404A, 220 — 240V, 50 Hz, 1 phase, discharge: 6.69 cm3, oil type: POE, oil charge: 280 cm3, CSIR, 876 W, start capacitor: 125 uF/250V

Mbsm.pro, Compressor, Tecumseh, AE4460E-FZ1B, 1/2 hp++, (big), r22, 220-240V / 50-60Hz, cold-room, chiller, AE-8137-br, 1421 w, 1222 kcal/h, 4846 btu/h, csir, hbp

written by Lilianne | 22 October 2023



Mbsm.pro, Compressor, Tecumseh, AE4460E-FZ1B, 1/2 hp++, (big), r22, 220-240V / 50-60Hz, cold-room, chiller, AE-8137-br, 1421 w, 1222 kcal/h, 4846 btu/h, csir, hbp

Mbsm.pro, COMPRESSOR, SECOP,

FR10G, R134a, 1/4 Hp++, 1/3 Hp-, HMBP, 103G6880-HST, DANFOSS, CSIR, 730 BTU, 9.05 cc



Mbsm.pro, COMPRESSOR, SECOP, FR10G, R134a, 1/4 Hp++, 1/3 Hp-, HMBP, 103G6880-HST, DANFOSS, CSIR, 730 BTU, 9.05 cc